

## TRITON® Appliances Command Line Interface (CLI) Guide

V-Series, X-Series, & Virtual Appliances

v8.3.x

©1996–2016, Forcepoint LLC 10900-A Stonelake Blvd, Quarry Oaks 1, Suite 350, Austin, TX 78759, USA All rights reserved.

Published 2017 Revision C Printed in the United States and Ireland R170417830

The products and/or methods of use described in this document are covered by U.S. Patent Numbers 5,983,270; 6,606,659; 6,947,985; 7,185,015; 7,194,464 and RE40,187 and other patents pending.

This document may not, in whole or in part, be copied, photocopied, reproduced, translated, or reduced to any electronic medium or machinereadable form without prior consent in writing from Forcepoint LLC.

Every effort has been made to ensure the accuracy of this manual. However, Forcepoint LLC, makes no warranties with respect to this documentation and disclaims any implied warranties of merchantability and fitness for a particular purpose. Forcepoint LLC shall not be liable for any error or for incidental or consequential damages in connection with the furnishing, performance, or use of this manual or the examples herein. The information in this documentation is subject to change without notice.

#### Trademarks

Forcepoint is a registered trademark and TRITON is a trademark of Forcepoint LLC, in the United States and certain international markets. Forcepoint has numerous other unregistered trademarks in the United States and internationally. All other trademarks are the property of their respective owners.

Microsoft, Windows, Windows NT, Windows Server, and Active Directory are either registered trademarks or trademarks of Microsoft Corporation in the United States and/or other countries.

Oracle and Java are registered trademarks of Oracle and/or its affiliates. Other names may be trademarks of their respective owners.

Mozilla and Firefox are registered trademarks of the Mozilla Foundation in the United States and/or other countries.

eDirectory and Novell Directory Services are a registered trademarks of Novell, Inc., in the U.S and other countries.

Adobe, Acrobat, and Acrobat Reader are either registered trademarks or trademarks of Adobe Systems Incorporated in the United States and/or other countries.

Red Hat is a registered trademark of Red Hat, Inc., in the United States and other countries. Linux is a trademark of Linus Torvalds, in the United States and other countries.

This product includes software distributed by the Apache Software Foundation (http://www.apache.org).

Copyright (c) 2000. The Apache Software Foundation. All rights reserved.

Other product names mentioned in this manual may be trademarks or registered trademarks of their respective companies and are the sole property of their respective manufacturers.

# Contents

Conventions
Logon and authentication
CLI modes and account privileges
Basic account management4
Command syntax
Help for CLI commands
System configuration
Time and date
Host name and description14
Filestore definition and file save commands14
Appliance interface configuration
Appliance vswitch configuration
Content Gateway Decryption Port Mirroring (DPM)27
Static routes
Appliance status
SNMP monitoring (polling)
SNMP traps and queries
Module-specific commands
Linux settings
Maintenance and support
Starting and stopping services
Module status and version details
Setting the Web policy mode
Appliance hotfixes and upgrades45
Backup and restore
Collecting a configuration summary for analysis
Log files
Diagnose

# 1

# **TRITON® Appliances Command Line Interface**

CLI Guide | TRITON Appliances | v8.3.x

The command line interface (CLI) is a text-based user interface for configuring, monitoring, and troubleshooting Forcepoint<sup>™</sup> TRITON Appliances. For more information about TRITON Appliances, see the <u>TRITON Appliances Getting Started</u> <u>Guide</u>.

This guide describes the syntax and usage of each CLI command, including:

- Conventions, page 1
- System configuration, page 10
- Maintenance and support, page 42
- *Diagnose*, page 58

Use the TRITON Appliances API to write scripts to execute configuration changes and perform updates across multiple appliances.

TRITON Appliances *Copyrights and Trademarks* statements are included in this document.

To quickly reference the changes made to the CLI for version 8.3, see the <u>CLI</u> <u>Command Comparison Table</u>.

## Conventions

CLI Guide | TRITON Appliances | v8.3.x

Administrators who are new to the appliance CLI may benefit from these quick summaries:

- Logon and authentication, page 2
- *CLI modes and account privileges*, page 2
- *Basic account management*, page 4
- Command syntax, page 9
- *Help for CLI commands*, page 9

## Logon and authentication

CLI Guide | TRITON Appliances | v8.3.x

There are several ways to connect to the CLI. Once connected, log on to the CLI with the **admin** credentials. The password is set initially during firstboot and can be changed in the CLI.

Connection via **SSH is available on all TRITON Appliance platforms.** When SSH access is enabled (default), connect to the CLI using a terminal emulator and SSH. On a Windows system, use PuTTY or similar. On a Mac system use Terminal. Connect to the appliance management interface IP address (interface C) on port 22.

On V-Series or X-Series appliances you can also access the CLI in these ways:

- Use the Virtual Console feature of the integrated DELL Remote Access Controller (iDRAC).
- Attach a keyboard and monitor directly to the appliance.
- Connect directly via the serial port or a KVM.

**On a VMware virtual appliance**, in addition to SSH you can access the CLI via the vSphere Client.



Your logon session terminates automatically after 15 minutes of inactivity.

## CLI modes and account privileges

CLI Guide | TRITON Appliances | v8.3.x

Note

By default, only the **admin** account is enabled on each appliance. This is the account password that you set during the firstboot process.

Three working modes (sometimes called contexts) are supported by the Command Line Interface (CLI) and are available to every person logged on as admin.

Mode Name	Description
view	The default mode. Used for displaying status and settings.
config	The mode required for changing settings and enabling/disabling options.
diagnose	The mode used to perform troubleshooting. It provides support for system and network test commands.

Immediately after logon, an admin is always in the view mode.

To move from **view** to the **config** mode, enter **config** on the command line. The **admin** password is required for this mode switch.

To move from view to the diagnose mode, enter diagnose on the command line.

To return to the **view** mode from **config** or **diagnose**, enter **exit** on the command line.

You cannot move from config directly to diagnose or vice versa.

#### Тір

In order to toggle more easily between diagnose and config modes, an admin may choose to open two sessions (**diagnose** mode and **config** mode) at the same time.

- Only one person logged in as **admin** can work in **config** mode at a time.
- If needed, a person logged in as **admin** who is working in the **view** mode can use the following command to immediately bump the admin who is working in the **config** mode:

```
clear session --config
```

This moves the administrator who had been working in **config** mode back into the **view** mode.

A person logged in as **admin** has full privileges in the **view**, **config**, and **diagnose** modes. While working in the **config** mode, an admin can optionally enable two accounts:

- The **audit** account is for colleagues who need to view settings. This account can work only in the **view** mode and can use only **show** and **exit** commands.
- The **tech-support** account is for use by Forcepoint technicians to provide technical support.

## **Basic account management**

CLI Guide | TRITON Appliances | v8.3.x

A person who is logged in as **admin** and working in the **config** mode can view, enable, and disable the **audit** account status and can change the password for the **admin** and **audit** accounts.

#### **Configure accounts**

Action and Syntax	Details
Change the password for the admin account.	You must know the current admin password to make this change.
set account admin password	The admin password is first set when you run the firstboot script.
You are prompted to enter the password.	The 8 to 15 characters in length and it must include:
	• At least one uppercase character
	• At least one lowercase character
	• At least one number
	<ul> <li>At least one character in the set:</li> <li>! # % &amp; '() * +, /; &lt;=&gt;? @</li> <li>[]^_{{ }&gt;~}</li> </ul>
	Exclude all of the following:
	• The special characters: space \$ : ` \ "
	• The previous 3 passwords for the account
	• The device's hostname
	• The user name of any appliance service account (admin, root, tech-support, audit)
	• Common appliance-related names, such as appliance, filtering, TRITON, AP-WEB, AP-EMAIL, ContentGateway, PolicyBroker, PolicyDatabase, and similar
See if the audit account is enabled or disabled.	The audit account is disabled by default.
show account audit status	

Action and Syntax	Details
Enable or disable the audit account. set account audit status <on off> Set or change the audit account password. set account audit password You are prompted to enter the password.</on off>	<ul> <li>Thestatus andpassword parameters cannot be used at the same time.</li> <li>When enabling the audit account for the first time, also set a password.</li> <li>The password must be 8 to 15 characters in length and it must include:</li> <li>At least one uppercase character</li> <li>At least one lowercase character</li> <li>At least one number</li> <li>At least one character in the set: !#%&amp;'()*+,/; &lt;=&gt;?@</li> <li>[]^{ }~</li> <li>Exclude all of the following:</li> <li>The special characters: space \$ : `\"</li> <li>The previous 3 passwords for the account</li> <li>The device's hostname</li> <li>The user name of any appliance service account (admin, root, tech-support, audit)</li> <li>Common appliance-related names, such as appliance, filtering, TRITON, AP-WEB, AP-EMAIL, ContentGateway, PolicyBroker, PolicyDatabase, and similar</li> </ul>
Enable or disable remote CLI access via SSH. set access ssh status <on off></on off>	SSH status is enabled or disabled for all active accounts. Valid users include admin, audit, and tech- support. There is no access via SSH for the root user, as this is a reserved internal account.
Display whether remote CLI access via SSH is enabled or disabled. show access ssh status	
Display the admin account email address. show account email	
Define an email address to use for admin account password recovery. set account email address <address></address>	A temporary password is sent to this email address when you request automated password recovery help. You must also define an SMTP server. (See next command.) Technical Support can also manually issue a temporary password if you provide the security code you see in the appliance iDRAC console.
Send a test email using the email/SMTP configuration. send test_email	

Action and Syntax	Details
Display the SMTP server settings used with the admin email address to facilitate password recovery. show account smtp	Displays: • Server IP address or hostname • Server port • Server user name • Server password
Define an SMTP server for use during admin account password recovery. set account smtp host <location> port <port> user <name></name></port></location>	<ul> <li>Password recovery requires you to define:</li> <li>1. An SMTP server</li> <li>2. A valid email address to receive a temporary password</li> <li>The host location can be either the SMTP server's IPv4 address or its hostname.</li> <li>The SMTP port is optional (set to 25, by default).</li> <li>The user is the account to use to connect to the SMTP server.</li> <li>Example: <ul> <li>(config)# set account smtp</li> <li>-host 10.0.0.25</li> <li>-port 25</li> <li>-user smtpuser</li> </ul> </li> </ul>
For admin account password recovery, enter <b>Ctrl+P</b> at the console logon prompt. The old password will be overwritten as soon as the admin types "yes" in the confirmation dialog box.	<ul> <li>If you have lost or forgotten your admin password, you can either:</li> <li>Have a temporary password sent to the email address configured on the appliance</li> <li>Contact Technical Support to receive a temporary password by providing the security code displayed on the console.</li> <li>Use the temporary password to log on to the appliance. You will be prompted to set a new password.</li> <li>The 8 to 15 characters in length and it must include:</li> <li>At least one uppercase character</li> <li>At least one lowercase character</li> <li>At least one character in the set: !#% &amp; '()*+,/; &lt;=&gt;?@</li> <li>[]^{ }~</li> <li>Exclude all of the following:</li> <li>The special characters: space \$ : `\"</li> <li>The user name of any appliance service account (admin, root, tech-support, audit)</li> <li>Common appliance-related names, such as appliance, filtering, TRITON, AP-WEB, AP-EMAIL, ContentGateway, PolicyBroker, PolicyDatabase, and similar.</li> </ul>

Action and Syntax	Details
Delete the password recovery email address.	
delete account email	
Delete SMTP settings.	
delete account smtp	
Display Technical Support account access or activity history.	Thestatus andhistory parameters cannot be used at the same time.
show account tech-support status show account tech-support history	The activity history includes both local and remote access via the tech-support account.
Enable or disable access for Technical Support. set account tech-support status <on off></on off>	A temporary tech support password is generated when you enable this access. Technical Support retrieves the passcode from a special URL.
	To allow Technical Support remote access, SSH access must also be enabled with:
	set access sshstatus on When a technician uses the tech-support account, the session ends automatically after 15 minutes of inactivity.
	View the logon history of the tech-support account with:
	show account tech-support history

## Session management

Action and Syntax	Details
Enter the appliance CLI config mode. config	The admin must be in <b>view</b> mode to access <b>config</b> mode. The admin password is required Audit accounts do not have access to this mode.
Enter the appliance CLI diagnose mode. diagnose	The admin must be in <b>view</b> mode to access <b>diagnose</b> mode.
Display connection information for active CLI sessions. show session	
End a config mode session immediately. clear session config	Ends the session for whichever admin is in config mode, and allows another admin to enter config mode.
Exit the current config mode.	If you are working in the <b>config</b> or <b>diagnose</b> mode, you return to the <b>view</b> mode. If you are in the <b>view</b> mode, your session ends and you exit the appliance CLI.

## **Command syntax**

CLI Guide | TRITON Appliances | v8.3.x

The CLI syntax follows this format:

Command + Option + Parameter

Typically, verbs such as **show**, **set**, and **save** are used to view status or statistics, to change the configuration, and to initiate actions.

For example:

# set system clock --date <yyyy/mm/dd>

In this example:

- **set system** is the command.
- **clock** is the option.
- --date is the parameter, the value of which takes the format yyyy/mm/dd.

Other conventions include:

• Angled bracket, which indicate the value or set of options available for a parameter:

```
--mask <ip_address>
--module <email|web|proxy>
```

• Square brackets, which indicate that the parameter is optional:

```
[--description <description>]
```

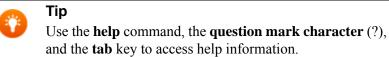
• Pipes or vertical bars, which separate parameter options: <email |web|proxy>

Some commands have options and parameters, while others do not. Please refer to *Help for CLI commands*, page 9, for more details.

## Help for CLI commands

CLI Guide | TRITON Appliances | v8.3.x

Assistance is built into the CLI.



Use the **help** command to access help information at any level.

- # help
  # help show
- # help show log

Use the question mark character (?) to display help information for the current command path without pressing **Enter** and without losing the current input.

```
# ?
# show ?
# show system ?
```

Use the tab key to auto-complete command words, or to display a list of available words or phrases to complete a command.

Use the up and down arrow keys to scroll through the recently-used commands.

## System configuration

CLI Guide | TRITON Appliances | v8.3.x

Use the System Configuration commands to view, set, or change:

- *Time and date*, page 11
- Host name and description, page 14
- Filestore definition and file save commands, page 14
- *Appliance interface configuration*, page 17
- *Appliance vswitch configuration*, page 26
- Content Gateway Decryption Port Mirroring (DPM), page 27
- *Static routes*, page 28
- Appliance status, page 33
- SNMP monitoring (polling), page 33
- SNMP traps and queries, page 36
- Module-specific commands, page 39
- *Linux settings*, page 41

## Time and date

CLI Guide | TRITON Appliances | v8.3.x

All servers in your deployment that host TRITON components must be synchronized to within 2 minutes. Use of an NTP server is recommended.

Details
The time and date format is: yyyy/mm/dd hh:mm:ss
Stop all TRITON services before changing the time. Then, set the time <b>and</b> make certain that the time is consistent across all servers running TRITON services. Finally, start appliance services.
If you do not stop the services first, client updates and policy changes entered after the time reset are not saved.
Note that instead of setting the time manually, you can synchronize with a Network Time Protocol (NTP) server. See "set system ntp" below.
Example:
(view)# show system timezone Timezone: (GMT-08:00) Pacific Time (US & Canada)
Example:
(view)# show system timezone- list Index Zone Name
1 (GMT-11:00) Midway Island, Samoa 2 (GMT-10:00) Hawaii 3 (GMT-09:00) Alaska

Action and Syntax	Details
Set the timezone for this appliance. set system timezone zone <zone_name> index <zone_index></zone_index></zone_name>	Greenwich Mean Time (GMT), the default, is also known as Universal Time, Coordinated (UTC). Other time zones are calculated by adding or subtracting from GMT. GMT is sometimes chosen to provide a common time stamp for geographically distributed systems.
	<b>Zone:</b> The name of the timezone. Enter the name of the timezone in quotation marks. Case-sensitive.
	Index: The number assigned to the timezone.
	Example of setting the timezone using the zone name:
	<pre>(config)# set system timezone zone "Central Time" (config)# show system timezone Timezone: (GMT-06:00) Central Time(US &amp; Canada) Example of setting the timezone using the zone index number:</pre>
	<pre>(config)# set system timezone index 9 (config)# show system timezone Timezone: (GMT-06:00) Central</pre>
	Time (US & Canada)
	To see a timezone index list, use:
	show system timezone-list
View the configured NTP servers.	
show system ntp	

Action and Syntax	Details
Configure timezone synchronization with up to 3 NTP servers. set system ntp status <on off> server <server1> [<server2>,<server3>]</server3></server2></server1></on off>	To synchronize with a Network Time Protocol (NTP) server ( <u>www.ntp.org</u> .), set the status to "on" and enter the address of a primary NTP server. The secondary and tertiary servers are optional. If you synchronize the system clock with an NTP server, NTP protocol packets and their response packets must be allowed on any firewall or NAT device between a appliance and the NTP server. Ensure that you have outbound connectivity to the NTP servers. Add a firewall rule that allows outbound traffic to UDP port 123 for the NTP server. If interface C on an appliance is not connected to the Internet, then you must provide a way for interface C to reach an NTP server on the local network where interface C can reach it. Example: (config)# set system ntp
	status onserver 1.us.pool.ntp.org,2.us.pool.ntp. org,3.pool.ntp.org
Synchronize the time with the NTP servers. sync system ntp	Use this command to manually synchronize the time with the NTP servers.

## Host name and description

CLI Guide | TRITON Appliances | v8.3.x

Action and Syntax	Details
View the appliance hostname and description. show system host	The hostname is set initially during the firstboot wizard.
Change the hostname and description for the appliance. set system host name <name> [description <description>]</description></name>	<ul> <li>You may choose to use the fully qualified hostname plus a user-defined description.</li> <li>Name: The hostname must be 1 to 60 characters long.</li> <li>The first character must be a letter.</li> <li>Other characters can be letters, numbers, dashes, or periods.</li> <li>The name cannot end with a period.</li> <li>The name cannot have 2 periods in a row.</li> <li>For Web mode appliances where Content Gateway will be configured to perform Integrated Windows Authentication (IWA), the hostname cannot exceed 11 characters, excluding the domain name.</li> <li>In addition, if the hostname is changed after the appliance has been joined to a domain, IWA will immediately stop working and will not work again until the domain is unjoined and then re-joined with the new hostname.</li> <li>For more information, see the "Integrated Windows Authentication" topic in the Content Gateway Manager Help.</li> <li>Description (<i>optional</i>): A unique appliance description to help you identify and manage the system.</li> <li>May contain up to 100 characters</li> <li>Example: set system hostname fp-apweb1.example.comdescription "New York gateway."</li> </ul>

## Filestore definition and file save commands

CLI Guide | TRITON Appliances | v8.3.x

A filestore is a remote (off-box) location that you define for storing backup and configuration files. The filestore can be FTP, Samba, or TFTP. It allows you to either

load files onto the server (upgrades, hotfixes, or routes) or save files from the server to be edited/viewed outside the appliance (logs or routes).

Action and Syntax	Details
Display all filestore aliases. show filestore [alias <alias_name>]</alias_name>	Alias: (optional) Displays the unique name for the remote storage location.
	<ul> <li>Alias: Provide a unique name for the remote storage location.</li> <li>The alias must be between 1 and 60 characters and begin with a letter. It may contain letters, numbers, periods, and hyphens, but may not contain 2 consecutive periods, nor end with a period.</li> <li>Type: Specify the protocol to use to connect to the filestore (FTP, Samba, or TFTP).</li> <li>Host: Provide the IP address of the machine hosting the filestore.</li> <li>Path: Give the directory path to the shared location on the remote server.</li> <li>User: (optional) Provide a user account with full permissions to the filestore. Format must be <i>domain_name/user_name</i>.</li> <li>Port: (optional) Specify a port to use to connect to the filestore.</li> <li>Example:     <ul> <li>set filestorealias fstoretype ftphost 10.10.10.6</li> <li>pathuser jdoe</li> </ul> </li> <li>Example of domain-based authentication with the domain "acme" and the user "jdoe":     <ul> <li>set filestorealias fstore</li> <li>type sambahost 10.123.48.70</li> <li>path myfilesuser acme/jdoe</li> </ul> </li> </ul>
	type sambahost 10.123.48.70 path myfiles/myfolderuser jdoe

Action and Syntax	Details
Delete one or more filestore aliases. delete filestore alias <filestore_1>, [filestore_2],[filestore_n]</filestore_1>	You can specify a comma-separated list of filestore aliases (no spaces). Example: delete filestore alias ftp-fs1,samba-fs5
Save the appliance MIB file to the specified location. save mibfile location <filestore_alias></filestore_alias>	Saves the MIB file to a remote storage location defined by the "set filestore" command. Example: save mibfile location ftp-fs1
Summarize configuration data and save it to a specified location. save configsummary location <filestore_alias></filestore_alias>	Saves your configuration data to a remote storage location defined by the "set filestore" command. May be requested by Technical Support for analyzing unexpected behavior. Example: save configsummary location ftp-fs1
Save SNMP trap events settings for editing or later use. save trap location <filestore_alias> [default]</filestore_alias>	Saves trap settings for editing. If "default" is not specified, saves current trap settings. <b>NOTE:</b> Upon install, trap events are <i>enabled</i> , but the default configuration for saving trap events in <i>disabled</i> . Example: save trap location ftp-fs1
<pre>Zip a log file and save it to a remote filestore. save log module <all app email network- agent proxy web&gt; type <all audit module system > location <filestore_alias></filestore_alias></all audit module system ></all app email network- </pre>	Specify which module logs to save, which type of logs to save, and where to save the file. The module options are <b>all</b> or <b>app</b> , both of which currently save logs for all modules. The log types are <b>all</b> , <b>system</b> , or <b>audit</b> . <b>Audit log:</b> audit.log <b>System log:</b> cli.log <b>Email log:</b> ESG.log <b>Web log:</b> Websense.log <b>Proxy log:</b> content_gateway.log <b>Network Agent log:</b> NetworkAgent.log Example: save log module alltype system location samba-fs5

## Appliance interface configuration

CLI Guide | TRITON Appliances | v8.3.x

Use the following command sets to configure the TRITON Appliance interface.

- Display appliance interface configurations, page 17
- Set appliance interface configurations, page 18
- Interface bonding, page 19
- Interface assignments, page 22
- Interface ports, page 22
- Support for IPv6, page 23
- About appliance management interface (C), page 24
- About the Content Gateway proxy interfaces (P1, P2), page 24
- About the Network Agent interface (N), page 25
- About TRITON AP-EMAIL interfaces (E1, E2), page 25

#### **Display appliance interface configurations**

Action and Syntax	Details
Display the current network interface configuration. show interface info	If the interface has been configured with an IP address, the output will include enabled/ disabled status.
[module <app email proxy web network -agent&gt;]</app email proxy web network 	<b>Module:</b> The appliance module. Example: (config)# show interface info module email
Display the unused physical interfaces. show interface unused	Example: (view)# show interface unused

## Set appliance interface configurations



#### Warning

If at all possible, do not change the C interface IP address. If you must change it, see the article <u>Changing the C</u><u>Interface IP Address</u>.

Action and Syntax	Details
Enable or disable the specified interface.	<b>Interface:</b> The interface to enable or disable.
set interface status	Example:
interface <e2 p2></e2 p2>	(config)# set interface status
<disabled enabled></disabled enabled>	interface e2enabled
Configure appliance interface in IPv4 settings. set interface ipv4 interface <c n p1 p2 e1 e2> ip <ipv4_address> mask <ipv4_netmask> [gateway <ipv4_address>]</ipv4_address></ipv4_netmask></ipv4_address></c n p1 p2 e1 e2>	Interface: The interface being configured. ip: IP address in IPv4 format. Mask: (required only if the IPv4 has not yet been set) Netmask in IPv4 format. Gateway: (optional) Gateway IPv4 address. Note: This command sets the gateway to the interface. Setting the interface parameter to P1 with an IP address in the gateway parameter will assign the gateway to P1 even if P2 is enabled. Example: (config)# set interface ipv4 interface p1ip 10.206.6.195 gateway 10.206.7.254
Delete appliance IPv4 settings.	<b>Interface:</b> The interface being configured.
delete interface ipv4	Example:
interface	(config)# delete interface ipv4
<n p1 p2 e1 e2></n p1 p2 e1 e2>	interface e1
Configure appliance interface in IPv6 settings. set interface ipv6 interface <c n p1 p2 e1 e2> [status <enabled disabled>] [ip <ipv6_address>] [prefixlen <integer>] [gateway <ipv6_address>]</ipv6_address></integer></ipv6_address></enabled disabled></c n p1 p2 e1 e2>	Interface: The interface being configured. Status: Enable or disable IPv6. ip: IP address in IPv6 format. Prefixlen: IPv6 address prefix length. Must be an integer 1-128; typically 64. Gateway: Gateway IPv6 address. Example: (config)# set interface ipv6 interface p1status enabled ip 1234::4321:0:1234 prefixlen 64gateway 1234::0
Delete appliance IPv6 settings.	<b>Interface:</b> The interface being configured.
delete interface ipv6	Example:
interface	(config)# delete interface ipv6
<n p1 p2 e1 e2></n p1 p2 e1 e2>	interface e1

Action and Syntax	Details
Configure appliance DNS settings. set interface dns dns1 <ipv4_address></ipv4_address>	<b>Module:</b> (optional) The appliance module. If no option is entered, DNS for appliance will be configured.
[dns2 <ipv4_address>] [dns3 <ipv4_address>]</ipv4_address></ipv4_address>	<b>DNS1:</b> The IP address of the primary domain name server.
[module <email network-agent proxy>]</email network-agent proxy>	You can optionally also specify a second and third DNS server.
	Example:
	(config)# set interface dns dns1 8.8.8.8dns2 8.8.4.4 dns3 10.51.80.10module
	proxy
Delete appliance DNS settings.	Module: The appliance module.
delete interface dns [dns-server <dns2 dns3>]</dns2 dns3>	<b>dns-server:</b> The server whose DNS settings are being deleted. You can only delete one server at a time.
	Example:
	(config)# delete interface dns module proxydns-server dns2
Configure appliance VLAN settings.	(X-Series appliances only)
set interface vlan	Interface: The interface being configured.
interface <c p1 p2> vid <integer></integer></c p1 p2>	vid: The VLAN ID to be set. Must be an integer 2-4094.
	In order for appliances to receive VLAN traffic, the A1 and A2 switches must be configured for VLAN support. See the <u>Switch</u> <u>Configuration Guide</u> for details.
	Example:
	(config)# set interface vlan interface pl vid 260
Delete appliance VLAN settings.	(X-Series appliances only)
delete interface vlan	Interface: The interface being configured.
interface <c p1 p2></c p1 p2>	Example:
	(config)# delete interface vlan interface pl

## Interface bonding

V10000 appliances can bond interfaces for failover or load balancing (sometimes referred to as balance-rr). Interface bonding is not supported on other appliances.



#### Important

Do **not** bond interfaces that have different speeds or duplex modes. Doing so can result in performance problems.

#### V10000 with TRITON AP-WEB

Interfaces E1 and E2 can be cabled to your network and then bonded through software settings to a Content Gateway interface, with E1 optionally bonded to P1, and E2 optionally bonded to P2. No other pairing is possible.

Interface bonding provides these alternatives:

- Active/Standby mode: P1 (or P2) is active, and E1 (or E2) is in standby mode. Only if the primary interface fails would its bonded interface (E1 or E2) become active.
- Load balancing: If the switch or router that is directly connected to the V10000 supports load balancing (etherchannel, trunk group, or similar), then traffic to and from the primary interface can be balanced between the primary interface and its bonded interface (E1 or E2).

You can choose to bond or not bond each Content Gateway interface independently. You do not have to bond at all.

If you do bond an interface, choose one mode for that bonding (either active/standby or load balancing). You do not have to choose the same bonding mode for both interfaces.

Ensure that all interfaces are cabled properly before bonding.

#### V10000 with TRITON AP-EMAIL only

Interfaces P1 and P2 can be cabled to your network and then bonded through software settings to a TRITON AP-EMAIL interface, with P1 optionally bonded to E1, and P2 optionally bonded to E2. No other pairing is possible.

Interface bonding provides these alternatives:

- Active/Standby mode: E1 (or E2) is active, and P1 (or P2) is in standby mode. Only if the primary interface fails would its bonded interface (P1 or P2) become active.
- Load balancing: If the switch or router that is directly connected to the V10000 supports load balancing (etherchannel, trunk group, or similar), then traffic to and from the primary interface can be balanced between the primary interface and its bonded interface (P1 or P2).

You can choose to bond or not bond each TRITON AP-EMAIL interface independently. You do not have to bond at all.

If you do bond an interface, choose one mode for that bonding (either active/standby or load balancing). You do not have to choose the same bonding mode for both interfaces.

Action and Syntax	Details
Display the bonded interfaces.	(V10000 appliances only)
show interface bond	Example:
	(view)# show interface bond
Bond the interfaces.	(V10000 appliances only)
set interface bond [mode <active- standby load-balancing&gt;]</active- 	V10000 appliances that run only one product can bond interfaces for failover or load balancing.
	Note: For more information about interface bonding, see the <u>TRITON Appliances</u> <u>Getting Started Guide</u> .
	Selections are made using a sub-menu in the CLI; if unpopulated, there are no free interfaces.
	<b>Mode:</b> (optional) In active-standby mode, interface P1 (or P2) is active, and E1 (or E2) is in stand-by mode. If the primary interface fails, E1 (or E2) becomes active. In load balancing mode, traffic to and from the primary interface can be balanced between the primary and the bonded interfaces. Mode defaults to active-standby.
	Example:
	(config)# set interface bond mode load-balancing
Remove interface bonding.	(V10000 appliances only)
set interface unbond	Selections are made using a sub-menu in the CLI.
	Example:
	(config)# set interface unbond

Ensure that all interfaces are cabled properly before bonding.

## Interface assignments

Action and Syntax	Details
Display the interfaces assigned to a module. show interface assignment module <proxy> Assigns unused interfaces to an application. set interface assignment module <proxy> interface <e1 e2></e1 e2></proxy></proxy>	Module: The appliance module (proxy only). Example: (config) # show interface assignmentmodule proxy (V-Series only) Module: The appliance module (proxy only). Interface: The physical interface to assign. Virt_interface: The virtual interface to attach to the physical interface.
virt_interface <virtual interface&gt; span_output_interface <virtual or="" physical<br="">interface&gt;</virtual></virtual 	Span_output_interface: The interface on which to output span traffic. Example: (config)# set interface assignmentmodule proxy interface elvirt_interface auxlspan_output_interface auxl
Delete interface assignments for a module. delete interface assignment module <proxy> interface <el e2></el e2></proxy>	Module: The appliance module (proxy only). Interface: The physical interface to assign. Example: (config)# delete interface assignmentmodule proxy interface el

## Interface ports

Action and Syntax	Details
Displays the status of the specified port on a virtual interface. show port module <proxy web email network- agent&gt;</proxy web email network- 	Example: (config)# show portmodule email
<pre>Opens or closes the specific port and each interface.     set port    status <open close>    protocol <tcp udp>    port <port_num>    module     <proxy web email network- agent=""></proxy web email network-></port_num></tcp udp></open close></pre>	<pre>Status: The status of the port. Protocol: Uses the TCP or UDP protocol to read and write data. Port: The port to open or close. Module: The appliance module. Example: (config)# set portmodule emailport 25protocol tcpstatus open</pre>

Action and Syntax	Details
Displays the status of diagnostic ports for use by Tech Support for remote troubleshooting.	Example: (view)# show diagnostic_ports
show diagnostic_ports	
Sets the status of diagnostic ports for use by Tech Support for remote troubleshooting. set diagnostic_ports status <on off></on off>	Status: The status of the port. Example: (config)# set diagnostic_ports status on

#### Support for IPv6

• IPv6 support in TRITON AP-WEB and Web Filter & Security is **disabled** by default.



#### Important

After IPv6 support is enable, subsequent disablement requires a full restart of the appliance.

For all web protection solutions, IPv6 support includes:

- Dual IP stack configuration for interfaces C and N
- IPv6 traffic to the Internet or clients on interfaces C and N, including block pages sent on C or N
- IPv6 static routes
- SNMP traps and counters for IPv6 data
- Network diagnostic tools in the Command Line Utility and Command Line Interface

For TRITON AP-WEB, IPv6 support also includes:

- Dual IP stack implementation on interfaces P1 and P2
- Traffic to the Internet or clients on interfaces P1 and P2, and their bonded interface (E1/E2), if configured

Limits and restrictions:

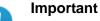
- IPv6-only internal networks are not supported
- IPv4 must be used to communicate among V-Series appliances and with TRITON components

In any field that accepts an IPv6 address, the address can be entered in any format that conforms with the standard. For example:

- Leading zeros within a 16-bit value may be omitted.
- One group of consecutive zeros may be replaced with a double colon.

## About appliance management interface (C)

- Communicates with all TRITON management interfaces
- Communicates with the TRITON management server and TRITON AP-DATA (if used)
- Provides inter-appliance communication
- Optionally provides non-HTTP(S) protocol enforcement
- Handles Master Database downloads via the Internet (unless you optionally configure P1 for database downloads).



If at all possible, do not change the C interface IP address. If you must change the C interface IP address, see the article <u>Changing the C Interface IP Address</u>.

## About the Content Gateway proxy interfaces (P1, P2)

Content Gateway interfaces P1 and P2 handle traffic directed to and from the Content Gateway proxy module.

- Both the P1 and P2 can be used to accept users' Internet requests (inbound traffic) and communicate with web servers (outbound traffic). In other words, both interfaces can be configured to handle traffic into and out of the proxy.
- Typically, P1 is used for both inbound and outbound traffic; P2 is not used.
- Optionally, configure P1 to accept users' Internet requests (inbound only) and P2 to communicate with web servers (outbound).
- The gateway is assigned using the command "set interface ipv4". Enabling the P2 interface does not automatically move the gateway to the interface.



#### Important

If you use the P2 interface, the P1 interface is bound to eth0, and the P2 interface is bound to eth1. Keep this in mind when you configure Content Gateway.

For example, suppose you are using a transparent proxy deployment, and the P1 interface is connected to a WCCP router. In this case, you must configure Content Gateway to use eth0 for WCCP communications (in Content Gateway manager, see the General tab of the **Configure > Networking > WCCP** page).

The P1 and P2 interfaces can be in the same or different subnets.

If they are in the same subnet, P2 is the default gateway (which is bound to eth1). Ensure that outbound packets can reach the Internet.

When P1 and P2 are in different subnets, the gateway must be in the same subnet as the appliance interface used to send traffic to the Internet (typically P2). All traffic communicated between Content Gateway and origin servers should go through that interface (P2).

For traffic communicated between Content Gateway and clients, please note:

- If the clients are in the same subnet as P1, then all traffic communicated between Content Gateway and clients should go through P1.
- If the clients are not in the same subnet as P1, then client-to-Content Gateway traffic goes through P1, while Content Gateway-to-client traffic goes through P2, regardless of whether an explicit or transparent deployment is used.

Note, however, that you can set up static routes to send client traffic (on subnets not attached to P1) back through P1 (inbound traffic).

#### About the Network Agent interface (N)

Network Agent can be used to provide security for protocols other than HTTP and HTTPS. It also provides bandwidth optimization data and enhanced logging detail.

Network Agent continually monitors overall network usage, including bytes transferred over the network. The agent sends usage summaries to other TRITON components at predefined intervals.

Network Agent is typically configured to see both inbound and outbound traffic in your network. The agent distinguishes between:

- Requests sent from internal machines to internal machines (hits to an intranet server, for example)
- Requests sent from internal machines to external machines such as Web servers (user Internet requests, for example)

You choose whether blocking information for non-HTTP protocols is routed through interface C or interface N.

## About TRITON AP-EMAIL interfaces (E1, E2)

TRITON AP-EMAIL interfaces handle bidirectional email protection traffic.



#### Note

The names of the interfaces vary depending on the model of appliance.

- With V10000, E1 and E2 are used.
- With X10G, V5000, and VMware virtual appliances, P1 and P2 are used.
- Both the E1 and E2 interfaces (V10000) or P1 and P2 interfaces (other appliances) can be used to accept inbound traffic and send outbound traffic.

- In many deployments, E1 (or P1) is used for both inbound and outbound traffic; E2 (or P2) is not used.
- E1 (or P1) can be configured to accept inbound traffic and E2 (or P2) can be configured to send outbound traffic.



#### Important

On the V10000, if you use the E2 interface, the E1 interface is bound to eth0, and the E2 interface is bound to eth1.

On other appliances, if you use the P2 interface, the P1 interface is bound to eth0, and the P2 interface is bound to eth1.

Keep this in mind when you configure TRITON AP-EMAIL.

If you use both E1 (or P1) and E2 (or P2), and you locate them in the same subnet, then the default gateway is automatically assigned to E2 (which is bound to eth1). Ensure that outbound packets can reach the Internet.

## Appliance vswitch configuration

CLI Guide | TRITON Appliances | v8.3.x

Action and Syntax	Details
Display the virtual switch STP bridge	(X-Series appliances only)
priority setting.	Example:
show vswitch priority	(view)# show vswitch priority
	Output:
	rstp_priority : 61440

Action and Syntax	Details
Display the virtual switch STP bridge status. show vswitch status	<pre>(X-Series appliances only) Example: (view)# show vswitch status Output: p2: state : down p1: state : active</pre>
Set the virtual switch STP bridge priority value. set vswitch stp priority <integer></integer>	<ul> <li>(X-Series appliances only)</li> <li><b>Priority:</b> An integer that is a multiple of 4096 in the range of 4096-61440.</li> <li>For an explanation of Spanning Tree Protocol bridge priorities, including how the root is determined, see any quality text on layer 2 switching.</li> <li>Example: <ul> <li>(config)# set vswitch stp</li> <li>priority 4096</li> </ul> </li> </ul>

## Content Gateway Decryption Port Mirroring (DPM)

CLI Guide | TRITON Appliances | v8.3.x

The Content Gateway proxy can be configured to decrypt HTTPS traffic for analysis. A port mirroring feature delivers all decrypted HTTPS traffic to a physical network interface. This allows a trusted service device to inspect and analyze the decrypted data for its own purpose.

Available only when the proxy is hosted on a V10K appliance, the feature can be enabled and configured using CLI commands.



#### Note

When Decryption Port Mirroring is activated with the N interface, the Network Agent module is disabled, and a warning message will display. This affects Network-Agent-related commands.

For more information, see the Content Gateway Help file.

Action and Syntax	Details
Display the decryption port mirror configuration. show decrypt_port_mirror	Output: Proxy's Decryption Port Mirroring is disabled. Interface: Not set Custom header: X-Proxy- HTTPS:1
Configure the decryption port mirror. set decrypt_port_mirror status <on off> [interface <e1 e2 n>] [header <header>]</header></e1 e2 n></on off>	Status: The status of the decryption port mirror (default: off). Interface: (optional) When DPM is enabled, it will automatically use the N interface. Header: (optional) The port mirroring custom header name (default: X- Proxy_HTTPS:1). Example: (config)# set decrypt_port_mirror status oninterface n
Displays the current Internet proxy information. show internet_proxy	
Configures the proxy the appliance will use to contact Forcepoint servers for hotfixes/upgrades. set internet_proxy ip <ip address=""> port <port> [user <username>] [password <password>]</password></username></port></ip>	<pre>IP: IP address. Port: Proxy port. User: (optional) User name. Password: (optional) Password. Example:     (config)# set internet_proxy    ip 10.10.10.7port 3128    user proxyuserpassword     mypassword</pre>
Deletes the Internet proxy configuration. delete internet_proxy	

## **Static routes**

CLI Guide | TRITON Appliances | v8.3.x

You can use CLI route commands to specify:

• Static routes from subnets and client computers through any active appliance interface, except N.

If IPv6 is enabled, static IPv6 routes can also be added and imported (not supported in AP-EMAIL).

• Component routes from appliance modules through appliance interface C to subnets.

IPv6 component routes are **not** supported.

The same route cannot be added for 2 different interfaces on the same module. If attempted, an error message displays.

Static routes that are defined for an interface that is later made inactive remain in the routing table.

Static routes that become invalid because the IP address of the interface changes are disabled.

Static routes can be added and deleted, but not modified. To modify a route, delete it and add a new route specifying the new values.

The static route table has a maximum limit of 5000 entries.

#### **Component routes**

Although the appliance management interface (C) is typically reserved for management traffic, in some deployments it is necessary or desirable to route some web or email traffic through the C interface rather than P1/P2 or E1/E2.

The component route table has a maximum limit of 5000 entries.

Action and Syntax	Details
Display the list of configured component routes. show component_route	Outputs a table displaying route destination, netmask, module name, and active status.
Configure traffic between components for routing through the appliance. set component_route dest <ipv4_address> mask <ipv4_netmask> module <proxy email></proxy email></ipv4_netmask></ipv4_address>	Dest: Destination IP address in IPv4 format. Mask: Netmask address in IPv4 format. Module: The appliance module. Example: (config)# set component_route dest 11.0.0.0mask 255.0.0.0 module email
Delete routing between components. delete component_route dest <ipv4_address> mask <ipv4_netmask> module <proxy email></proxy email></ipv4_netmask></ipv4_address>	Dest: Destination IP address in IPv4 format. Mask: Netmask address in IPv4 format. Module: The appliance module. Example: (config)# delete component_route dest 11.0.0.0mask 255.0.0.0 module email
Display the list of configured static IPv4 routes. show route	Outputs a table displaying route destination, netmask, next hop, device, and active status.
(Web only) Display the list of configured static IPv6 routes. show route6	Outputs a table displaying route destination, netmask, next hop, device, and active status.
Add a static route in IPv4 format. set route dest <ipv4_address> interface <c p1 p2 e1 e2> mask <ipv4_netmask> gateway <ipv4_address></ipv4_address></ipv4_netmask></c p1 p2 e1 e2></ipv4_address>	Dest: Destination IP address in IPv4 format. Interface: The interface name must be p1 or p2. Mask: Netmask address in IPv4 format. Gateway: The gateway definition in IPv4 format. Example: (config)# set routedest 11.0.0.0mask 255.0.0.0 gateway 10.206.7.254 interface c

Action and Syntax	Details
<pre>(Web only) Add a static route in IPv6 format.    set route6    dest <ipv6_address>    interface <c p1 p2 e1 e2>    prefixlen <integer>    gateway <ipv6_address></ipv6_address></integer></c p1 p2 e1 e2></ipv6_address></pre>	The interface name must be p1 or p2. IP address and gateway definitions must use IPv6 format. The <b>prefixlen</b> parameter sets the prefix length of the IPv6 address. It must be an integer between 1 and 128. Example: (config) # set route6 dest 2222:333:4444:5555::0 interface p1prefixlen 64 gateway 1234:5678::8765:4321
Delete a single IPv4 static route. delete route dest <ip_address> mask <ipv4_netmask> interface <c p1 p2 e1 e2> gateway <ipv4_address></ipv4_address></c p1 p2 e1 e2></ipv4_netmask></ip_address>	To delete multiple IPv4 routes in a batch, use the "load route" command. Dest: Destination IP address in IPv4 format. Interface: The interface name must be p1 or p1. Mask: Netmask address in IPv4 format. Gateway: The gateway definition in IPv4 format. Example: (config)# delete route dest 1.0.0.0mask 255.0.0.0 gateway 10.0.0.1 interface c
<pre>(Web only) Delete a single IPv6 static route. delete route6 dest <ipv6_address> prefixlen <integer> [interface <c p1 p2 e1 e2>] [gateway <ipv6_address>]</ipv6_address></c p1 p2 e1 e2></integer></ipv6_address></pre>	To delete multiple IPv6 routes in a batch, use the "load route6" command (described later in this table). Example: (config)# delete route6 dest 8765:4321::0 gateway 1234:5678::87 65:4321 interface p1prefixlen 64
Export IPv4 static routes. save route location <filestore_alias></filestore_alias>	Saves IPv4 static routes to a remote storage location defined by the "set filestore" command. Example: (config)# save route location samba-fs5
(Web only) Export IPv6 static routes. save route6 location <filestore_alias></filestore_alias>	Saves IPv6 static routes to a remote storage location defined by the "set filestore" command. Example: (config)# save route6 location samba-fs5

Action and Syntax	Details
Add or delete one or more IPv4 static route definitions via a text file.	The system can handle a maximum of 5000 routes. Each line in the file defines one route.
load route	The line format is:
file <file_name> location <filestore_alias> action <add del></add del></filestore_alias></file_name>	<pre><destination_address> <netmask>   <gateway> <p1 p2> A blank space separates parameters on a single line.</p1 p2></gateway></netmask></destination_address></pre>
	The following characters serve as separators between lines (individual routes):
	$\rac{r}n$ Use the <b>action</b> parameter to specify whethe to add or delete the routes in the file.
	Example:
	(config)# load routefile add_ipv4.txtlocation myfilestoreaction add
( <i>Web only</i> ) Add or delete one or more IPv6 static route definitions via a text file.	The system can handle a maximum of 5000 routes. Each line in the file defines one route.
load route6	The line format is:
file <file_name></file_name>	<pre><destination_address></destination_address></pre>
location <filestore_alias> action <add del></add del></filestore_alias>	<pre><pre>cprefix_length&gt; <gateway></gateway></pre></pre>
	<pl><pl><pl><pre>A blank space separates parameters on a single line.</pre></pl></pl></pl>
	The following characters serve as separators between lines (individual routes):
	\r\n
	Use the <b>action</b> parameter to specify whether to add or delete the routes in the file.
	Example:
	(config)# load route6file add_ipv6.txtlocation myfilestoreaction add

## **Appliance status**

CLI Guide | TRITON Appliances | v8.3.x

Use these commands to monitor appliance resources and system performance.

Action and Syntax	Details
Display current CPU usage, refreshed every 4 seconds. show cpu	Press Ctrl+C to quit.
Display system memory usage, refreshed every 4 seconds. show mem	Press Ctrl+C to quit.
View disk IO activity for the present modules, refreshed every 4 seconds. show diskio	Press Ctrl+C to quit.
Display disk statistics for all partitions. show diskspace	<ul> <li>Results are shown in these areas:</li> <li>disk position (partition)</li> <li>Email partitions include system and email spool.</li> <li>Web partitions may include fingerprinting, proxy cache, and system.</li> <li>total space</li> <li>used space</li> <li>free space</li> <li>rate in percentage</li> <li>The partitions vary depending on whether the appliance security mode is Web or Email.</li> </ul>
Display network traffic statistics, refreshed every 5 seconds. show bandwidth	Displays bandwidth statistics for each enabled interface. Includes: • data (byte) • packets • packets dropped • error • rate (Mbps) • status Press Ctrl+C to quit.

### SNMP monitoring (polling)

CLI Guide | TRITON Appliances | v8.3.x

TRITON appliances provide alerting options that include standard SNMP counters and system-level traps.

There are 2 methods of SNMP alerting:

- Allow your SNMP manager to poll the appliance for standard SNMP counters.
- Configure the appliance to send SNMP traps for selected events to your SNMP manager.

Enable SNMP monitoring before enabling and configuring the trap service.

Action and Syntax	Details
Display SNMP monitor server information. show snmp config	
Enable or disable SNMP monitoring (polling). set snmp service status <on off></on off>	SNMP monitor service and SNMP trap settings are independent, but SNMP monitor service must be enabled before you activate the SNMP trap configuration. Example: (config)# set snmp service status on
Configure SNMP v1 monitoring. set snmp v1 community <name></name>	Community name for the appliance. From 5 to 64 characters long with no spaces. All other ASCII characters can be used. Example: (config) # set snmp v1 community testname
Configure SNMP v2c monitoring. set snmp v2c community <name></name>	Community name for the appliance. From 5 to 64 characters long with no spaces. All other ASCII characters can be used. Example: (config)# set snmp v2c community playground
Configure SNMP v3 monitoring. set snmp v3 securitylevel <level></level>	There are 3 levels of security available for SNMP v3 monitoring: No authentication or encryption: noAuthNoPriv Authentication only: authNoPriv Authentication and encryption: authPriv See full syntax for each level, immediately below.
Configure SNMP v3 monitoring with no authentication or encryption. set snmp v3 securitylevel noAuthNoPriv user <username></username>	User specifies the account name to use for SNMP monitoring. Enter a user name between 1 and 15 characters long, with no spaces. Only alphanumeric characters can be used.

Action and Syntax	Details
Configure SNMP v3 monitoring with authentication only. set snmp v3 securitylevel authNoPriv user <username> authentication <md5 sha></md5 sha></username>	User is the account name to use for SNMP communication. Enter a user name between 1 and 15 characters long, with no spaces. Only alphanumeric characters can be used. SNMP authentication protocol (md5 or sha) specifies an interactive mode for entering the authentication password.
	Enter an authentication password between 8 and 64 characters long, with no spaces. All other ASCII characters can be used.
	Example password dialog:
	<pre>(config)# set snmp v3securitylevel authNoPrivuser testauthentication md5 Password: ******* Confirm password: *******</pre>
Configure SNMP v3 monitoring with authentication and encryption. set snmp v3 securitylevel authPriv	User is the account name to use for SNMP communication. Enter a name between 1 and 15 characters, with no spaces. Only alphanumeric characters can be used.
user <username> authentication <md5 sha> encrypt <des aes></des aes></md5 sha></username>	SNMP authentication protocol (md5 or sha) specifies interactive mode for entering password.
	You are prompted for a password and encryption key. The 1 to 64 characters, and the key 8 to 64 characters long, with no spaces. All other ASCII characters can be used.
	Example:
	<pre>(config)# set snmp v3 securitylevel authPriv authentication sha encrypt desuser test Password: ****** Confirm password: ******* Encrypt key: ******* Confirm encrypt key: *******</pre>

## **SNMP** traps and queries

Action and Syntax	Details
Display SNMP trap server on/off status and version information.	SNMP monitor service and SNMP trap settings are independent, but SNMP monitor service must be enabled before you activate the
show trap config	SNMP trap configuration.
Display a table of SNMP trap events and settings.	
show trap events	
Save SNMP trap events settings for editing or later use. save trap	Saves default trap settings for editing. If "default" is not specified, saves current trap settings.
location <filestore_alias> [default]</filestore_alias>	Example:
	(config)# save traplocation samba-fs
Enable or disable SNMP traps. set trap service status <on off></on off>	SNMP monitor service and SNMP trap settings are independent, but SNMP monitor service must be enabled to activate the SNMP trap configuration.
	Example: (config)# set trap service status on
Load SNMP trap events configuration from a file.	Enter the name of a predefined remote filestore alias. Example:
location <filestore_alias> file <name></name></filestore_alias>	<pre>(config)# load traplocation samba-fs file list123</pre>
Send a test trap to verify SNMP communication. test trap event	If there is a problem sending the test trap, verify the engine ID and authentication settings and values, and verify that the network allows communication between the appliance and the SNMP manager.
Configure SNMP v1 traps for alerting. set trap v1 community <name> ip <ip_address> port <port></port></ip_address></name>	Enter a community name, trap server IP address, and port for traps sent by the appliance. The community name must be 5 to 64
	characters long, with no spaces. All other ASCII characters can be used.
	Example:
	(config)# set trap v1 community myvlcommunityip 10.0.0.14 port 162

Action and Syntax	Details
Configure SNMP v2c traps for alerting. set trap v2c community <name></name>	Enter a community name, trap server IP address, and port for traps sent by the appliance.
ip <ip_address> port <port></port></ip_address>	The community name must be 5 to 64 characters long, with no spaces. All other ASCII characters can be used.
	Example:
	<pre>(config)# set trap v2ccommunity myv2communityip 10.0.0.13port 162</pre>
Configure SNMP v3 traps for alerting. set trap v3	There are 3 levels of security available for SNMP v3 traps:
engineid <id></id>	No authentication or encryption:
ip <ip_address> port <port> securitylevel <level></level></port></ip_address>	noAuthNoPriv Authentication only: authNoPriv
•••	Authentication and encryption:
	authPriv See full syntax for each security level, immediately below.
Configure SNMP v3 traps with no authentication or encryption. set trap v3engineid <id></id>	Specify the engine ID, IP address, port, and user name to use for communication with your SNMP manager.
ip <ip_address> port <port> securitylevel noAuthNoPriv user <username></username></port></ip_address>	The engine ID is a hexadecimal number between 10 and 64 characters long. The number cannot be all 0 or F characters, and the length of the string must be an even number.
	User is the account name to use for SNMP communication. Enter a name between 1 and 15 characters, with no spaces. Only alphanumeric characters can be used.
	Example:
	(config)# set trap v3engineid 800000001020304 ip 10.0.0.13port 162 securitylevel noAuthNoPriv user trapuser

Action and Syntax	Details
Configure SNMP v3 traps with authentication only. set trap v3engineid <id> ip <ip_address> port <port> securitylevel authNoPriv user <username> authentication <md5 sha></md5 sha></username></port></ip_address></id>	Specify the engine ID, IP address, port, and user name to use for communication with your SNMP manager. The engine ID is a hexadecimal number between 10 and 64 characters long. The number cannot be all 0 or F characters, and the length of the string must be an even number. User is the account name to use for SNMP communication. Enter a name with 1-15 alphanumeric characters, with no spaces. Specify the authentication protocol used on the
	<pre>trap server (md5 or sha). You are prompted for a password. Enter a password between 1 and 64 characters, with no spaces. All other ASCII characters are okay. Example:     (config)# set trap v3    engineid 0x802a0581    ip 10.17.32.5port 162    securitylevel authNoPriv    authentication sha    user test Password: *******</pre>
Configure SNMP v3 traps with authentication and encryption. set trap v3engineid <id> ip <ip_address> port <port> securitylevel authPriv user <username> authentication <md5 sha> encrypt <des aes></des aes></md5 sha></username></port></ip_address></id>	Specify the engine ID, IP address, port, and user name to use for communication with your SNMP manager. The engine ID is a hexadecimal number between 10 and 64 characters long. The number cannot be all 0 or F characters, and the length of the string must be an even number. User is the account name to use for SNMP communication. Enter a name with 1-15 alphanumeric characters, with no spaces. Specify the authentication protocol used on the trap server (md5 or sha), and the SNMP encryption protocol (des or aes). You are prompted for a password and encryption key. The 1 to 64 characters, and the key 8 to 64 characters long, with no spaces. All other ASCII characters can be used. Example: (config)# Set trap v3engineid 800000001020304ip 10.0.0.25 port 162securitylevel authPrivuser trapuser authentication shaencrypt md5

## Module-specific commands

CLI Guide | TRITON Appliances | v8.3.x

The commands are used to configure specific modules (proxy, web, email, or network agent) and can be accessed through the CLI's config mode.

Action and Syntax	Details
Resets the debug output logging level to the default (minimum output). set debugging command reset module <proxy web email></proxy web email>	Module: The module you are resetting. Command: The command being sent. Default: reset. Example: (config)# set debugging command resetmodule proxy
<pre>Runs the proxy content_line command. set proxy content_linetype <clear_cert reread_config  set="">entry <variable_name>value <variable_value></variable_value></variable_name></clear_cert reread_config ></pre>	<pre>Type: The action to apply. Entry: The name of a records.conf variable. See Content Gateway Help for information about content_line and records.config. Value: The value to set the variable to. Example: (config)# set proxy content_line entry proxy.config.lm.display_reset_al armvalue 1type set</pre>
Starts, stops, or restarts the Content Gateway Policy Engine. set proxy policy_engine command <start stop restart></start stop restart>	<b>Command:</b> The action to apply. Example: (config)# set proxy policy_enginecommand stop
Resets the proxy password.	This command overwrites the old proxy password and displays a new one. Example: (config)# set proxy password Output: Proxy password successfully reset: <new_password></new_password>

Action and Syntax	Details
Enables or disables the specified Web protection service. set web control command <enable disable> service <state_server  directory_agent&gt;</state_server  </enable disable>	<ul> <li>Command: The action to apply.</li> <li>Service: The service to control.</li> <li>For information, see the following sections of the of the <u>TRITON AP-WEB Administrator</u> <u>Help</u>:</li> <li><u>Reporting components</u></li> <li><u>Policy Server, Filtering Service, and State Server</u></li> <li><u>Directory Agent and hybird user identification</u></li> <li>Example: <ul> <li>(config)# set web control</li> <li>command disableservice</li> <li>multiplexer</li> </ul> </li> </ul>
Retrieves the status of or enables/disables the caching of users. set web cache_users command <enable disable></enable disable>	<b>Command:</b> The action to apply. Example: (config)# set web cache_users command enable
Retrieves the status of or enables/disables the User Group IP Precedence. set web usr_grp_ip_prec command <enable disable></enable disable>	Command: The action to apply. For more information, see the <u>Prioritizing</u> group and domain policies section of the <u>TRITON AP-WEB Administrator Help</u> . Example: (config)# set web usr_grp_ip_preccommand enable
Resets the email subscription. set email subscription_reset	

### **Email module commands**



Note

On an X10G, V5000, and VMware virtual appliance, substitute P1 for E1 and P2 for E2.

Multiple virtual IP addresses can be configured on E1 or E2.

- Virtual IP addresses are used for outbound traffic only.
- Virtual IP addresses are bound to the specified physical interface.
- Virtual IP addresses must be in the same subnet as the specified physical interface.
- A maximum of 10 virtual IP addresses can be specified for each physical interface (E1 and E2).

Multiple virtual interfaces can be helpful to support multiple domains and/or a large volume of outbound traffic.

Action and Syntax	Details
Log on to the email-specific CLI. login email	You must be in the config mode to log on to the email-specific CLI. Example: (config)# login email (config)(Email)#
Moves the config and email store to a new appliance. migrate interactive	Example: (config)(Email)# migrate interactive
Moves the config and email store to a new appliance. migrate silent host <host_name> user <user_name></user_name></host_name>	<pre>Host: Host name or IP address User: User name. Example: (config)(Email)# migrate   silenthost 10.206.143.3  user jdoe</pre>
<pre>Set the virtual IP address for the Email module.     setvirtualip    action <list add delete>    interface <eth0 eth1>    ip <ip_address></ip_address></eth0 eth1></list add delete></pre>	Action: The action being implemented. Interface: The interface being configured. IP: The IP address. Example: (config)(Email)# setvirtualip action addinterface eth1 ip 10.206.143.3

## Linux settings

Action and Syntax	Details
Displays Linux kernel parameters. show sysctl entry <name></name>	This command only affects the values of the following entries: net.piv4.tcp_timestamps net.ipv4.tcp_window_scaling <b>Entry:</b> Name in sysctl to view.
Modify Linux kernel parameters at runtime. set sysctl entry <name> value &lt;0 1&gt;</name>	This command only affects the values of the following entries: net.piv4.tcp_timestamps net.ipv4.tcp_window_scaling <b>Entry:</b> Name in sysctl to modify. <b>Value:</b> New value of the entry.

## Maintenance and support

CLI Guide | TRITON Appliances | v8.3.x

Access the following groups of commands below:

- Starting and stopping services, page 42
- Module status and version details, page 43
- Setting the Web policy mode, page 44
- Appliance hotfixes and upgrades, page 45
- *Backup and restore*, page 51
- Collecting a configuration summary for analysis, page 55
- Log files, page 56

### Starting and stopping services

Action and Syntax	Details
(Web only) Start Web module, Content Gateway services, or Network Agent. start <web proxy network-agent></web proxy network-agent>	Example: (config)# start web
( <i>Email only</i> ) Start TRITON AP-EMAIL services. start email	Example: (config)# start email
(Web only) Stop Web module, Content Gateway services, or Network Agent. stop <web proxy network-agent></web proxy network-agent>	Example: (config)# stop web
Stop TRITON AP-EMAIL services.	Example: (config)# stop email
Shut down the appliance. shutdown appliance	Example: (config)# shutdown appliance
Restart the appliance. restart appliance	Example: (config)# restart appliance
(Web only) Restart Web module, Content Gateway, or Network Agent. restart <web proxy network-agent></web proxy network-agent>	Example: (config)# restart web
( <i>Email only</i> ) Restart TRITON AP-EMAIL services. restart email	Example: (config)# restart email

### Module status and version details

Action and Syntax	Details
Displays hardware and software data. show appliance info	<ul> <li>Displays:</li> <li>The appliance uptime</li> <li>The appliance hostname</li> <li>The hardware platform</li> <li>The appliance software version</li> <li>The appliance mode</li> <li>The policy mode, if the Security mode is Web</li> </ul>
Displays the status of services running in each module. show appliance status	Output varies based on appliance module.
(Web only) Displays status information for the Web module. show web	Displays a list of Web services and their status.
(Web only) Displays status information for the Content Gateway module. show proxy	Displays a list of Proxy services and their status.
( <i>Email only</i> ) Displays status information for the Email module. show email	Displays a list of Email filtering services and their status.
(Web only) Displays status information for the Network Agent module. show network-agent	Displays a list of Network Agent services and their status.

## Setting the Web policy mode

CLI Guide | TRITON Appliances | v8.3.x

All machines running Web protection components connect to the policy source machine to get up-to-date policy information.



### Warning

(TRITON AP-WEB only)

Changing the policy mode is not supported on X-Series appliances that have been upgraded to version 8.3 from version 8.2 or earlier. When the "set mode" command is used to change the policy mode, an error is returned. The last line of the error output is:

ERROR: [the time]:
ApplianceModeChanger::main(): Unable to switch
appliance modes.

The policy mode can be changed on version 8.3 X-Series appliances sourced from the factory or that have been re-imaged with version 8.3.

All appliances can use the "set mode" command to change the policy source location (the IP address of the policy source host machine).



#### Important

Content Gateway must be restarted after the policy mode is changed.

For more information about the policy source and policy modes, see the <u>TRITON</u> <u>Appliances Getting Started Guide</u>.

Action and Syntax	Details
Sets the policy mode to full (also known as full policy source). set mode full	(Web only) The primary instance of Policy Server also runs on the policy source machine.
Sets the policy mode to user directory and filtering (sometimes referred to as policy lite).	(Web only) A user directory and filtering appliance is a lightweight version of the policy source machine.
set mode user	Example:
policy-source <off_box_ip_address></off_box_ip_address>	set mode userpolicy-source 10.10.10.10
Sets the policy mode to filtering only. set mode filter policy-server <off_box_ip_address></off_box_ip_address>	(Web only) A filtering only appliance is configured to point to a Policy Server. This works best when the appliance is close to the Policy Server and on the same network.
	Example:
	set mode filterpolicy-server 10.10.10.10

### Appliance hotfixes and upgrades

CLI Guide | TRITON Appliances | v8.3.x

All upgrades and hotfixes can be listed in the CLI.

Files are downloaded over port 80. There are 2 ways to retrieve upgrade and hotfix files:

- Download the upgrade or hotfix file directly from Forcepoint download servers:
  - Hotfix server: http://appliancehotfix.websense.com
  - Upgrade server: http://appliancepatch.websense.com

Use "ping" to test connectivity to these servers.

• Go to the <u>Forcepoint Downloads</u> page. Download the needed files to a filestore, and then upload the files from the filestore to each appliance.

The speed of your Internet connection and the size of the file will influence which method is more efficient for your environment.

### Hotfixes



Important Read the hotfix readme file before applying a hotfix. A hotfix applies a small patch to the system to fix a specific problem.

- In the majority of cases, you are notified of hotfixes by:
  - A Technical Alert email.
  - A Forcepoint Technical Support agent (the agent provides the name of a specific hotfix to address the problem you reported).
- As a best practice, install all security vulnerability hotfixes.
- A hotfix may address an issue on any module running on your appliance.
  - A hotfix should not be recommended to you for a module that you have not configured or are not running on your appliance.
  - The hotfix facility on the appliance will not install a hotfix that is not valid for the module versions on your appliance.
- A hotfix may have dependencies on one or more other hotfixes, in which case the hotfix facility will not allow the installation of the hotfix until after its dependencies are installed.

Hotfix files are downloaded to and worked with in a filestore that you specify.

Use these commands to work with hotfixes:

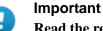
```
show hotfix history
show hotfix list
load hotfix
install hotfix
uninstall hotfix
delete hotfix
show download hotfix
pause download hotfix
resume download hotfix
cancel download hotfix
```

See the entry for each command in the table below.

Action and Syntax	Details
Display information about applied hotfixes. show hotfix history	The list displays all hotfixes installed or uninstalled on the appliance.
View a list of available appliance hotfixes. show hotfix list [id <hotfix_id>] [module <app web proxy email>]</app web proxy email></hotfix_id>	<ul> <li>The simple command, with no parameters, displays all hotfixes available for download from Forcepoint servers or residing on the appliance. Note the name and ID of the hotfix file you want to install.</li> <li>If you want to download a hotfix to a remote filestore, you will need the hotfix file name. Download hotfixes from the Forcepoint.com &gt; My Account &gt; Downloads &gt; Hotfixes &amp; Patches page. Select a hotfix to see a detailed description.</li> <li>If you want to download a hotfix directly to each appliance, you will need the hotfix ID. Parameters can narrow the scope of hotfixes displayed:</li> <li>Useid to see information about a specific hotfix.</li> <li>Usemodule and specify a module type to see hotfixes for the appliance module</li> </ul>
	<pre>(app), Web module (web), Content Gateway module (proxy), or Email Security module (email). Example: (view)# show hotfix list module web</pre>
Display the status of the hotfix download process. show download hotfix file <filename> id <hotfix id=""></hotfix></filename>	<ul> <li>The load process is asynchronous, allowing the administrator to perform other CLI tasks while the download occurs.</li> <li>This command lets the administrator check to see if the download is complete.</li> <li>id: Specific hotfix ID.</li> <li>File: Specific hotfix file name.</li> <li>Example: <ul> <li>(view)# show download hotfix</li> <li>-file myhotfix.rpm</li> </ul> </li> </ul>

Action and Syntax	Details
Download or upload a hotfix to the appliance. load hotfix [id <hotfix_id>] [file <name>]</name></hotfix_id>	Specify the hotfix ID to download a hotfix from Forcepoint servers, or specify a hotfix file name and location to upload the hotfix from a remote filestore. Entering the command with no parameters will display a list of hotfixes.
[location <alias>]</alias>	• Use the "show hotfixid" command to find the hotfix ID on the download server.
	• The filestore alias is created with the "set filestore" command.
	Enter the "load hotfixlocation <alias>" command with no file name to select the hotfix from a list of files on the filestore. Note that if you change the name of a hotfix file in a filestore, the option cannot be used. Example:</alias>
	(config)# load hotfixlocation myfilestorefile myhotfix.rpm
Stop, pause, or resume a hotfix download in progress. cancel download hotfix	This command will cancel the file download. To cancel a paused download, resume the download and then cancel.
[id <id>] [file <filename>]</filename></id>	Either the "file" or the "ID" parameter is required.
pause download hotfix [id <id>] [file <filename>]</filename></id>	Examples: (config)# cancel download hotfix file myhotfix.rpm
resume download hotfix [id <id>] [file <filename>]</filename></id>	(config)# pause download hotfix id 2
Install a hotfix file on the appliance. install hotfix [id <hotfix_id>]</hotfix_id>	If no hotfix ID is specified, you can choose from a list of available hotfix files. Example:
Remove a hotfix file from the appliance.	(config)# install hotfixid 3 This removes hotfix files that have been
delete hotfix	transferred to the appliance, but not installed.
[id <hotfix_id>] [file <filename></filename></hotfix_id>	If no hotfix ID is specified, you can choose from a list of available hotfix files. Example:
	(config)# delete hotfix id 4
	(config)# delete hotfix file myhotfix.rpm
Uninstall a hotfix from the appliance. uninstall hotfix	If no hotfix ID is specified, you can choose from a list of installed hotfixes.
[id <hotfix_id>]</hotfix_id>	Example: (config)# uninstall hotfix id 4

### **Appliance Upgrades**



Read the release notes before applying an upgrade.

A software upgrade upgrades all TRITON modules on the appliance while preserving the existing settings. Off-appliance TRITON components must also be upgraded to the same version.



#### Important

All TRITON software in your deployment must be running the same version.

A new appliance at your site should immediately be upgraded to the version running in your deployment.

See the Forcepoint <u>Certified Product Matrix</u> for information about the software module versions that are compatible with each appliance version.

Upgrade files are downloaded to and worked with in a filestore that you specify.

Use these commands to work with upgrades:

```
show upgrade
load upgrade
install upgrade
show download
pause download
resume download
cancel download
```

See the entry for each command in the table below.

After an upgrade is applied, use "show appliance info" to confirm the current appliance version. To view the upgrade log file, use "show log".

Action and Syntax	Details
Display available upgrades, both remote and on the appliance.	<b>List:</b> Displays a list of available appliance and software upgrades.
show upgrade list	<b>History:</b> Displays the upgrades that have been installed on this appliance.
history status	<b>Status:</b> Displays status of upgrade package download and installation.
Download or upload an upgrade file. load upgrade [file <filename>]</filename>	If this command is run with no parameters, you will be prompted to download an upgrade from a list.
[location <file location="">]</file>	<b>File:</b> (optional unless the filestore is TFTP) Name of the upgrade file.
	<b>Location:</b> (optional) Any defined remote filestore alias. A TFTP filestore requires the file parameter.
	Example:
	(config)# load upgradefile newpatch.rpmlocation mypatchserver
Display the upgrade download status.	File: Name of the upgrade file.
show download	Example:
file <filename></filename>	(view)# show downloadfile newpatch.rpm
Cancel an upgrade download. cancel download file <filename></filename>	This command will cancel the file download. To cancel a paused download, resume the download and then cancel. <b>File:</b> Name of the upgrade file.
Dauss an ungrada download	
Pause an upgrade download. pause download	File: Name of the upgrade file.
file <filename></filename>	

Action and Syntax	Details
Resume a paused upgrade download. resume download file <filename></filename>	File: Name of the upgrade file.
Install an upgrade file on the appliance. install upgrade file <upgrade_file> [force <upgrade_file></upgrade_file></upgrade_file>	If this command is run with no parameters, you will be prompted to install an upgrade from a list. <b>File:</b> Name of the upgrade file.
	<b>Force:</b> (optional) Force the upgrade after ISO verification failure. There must be at least one failed install for a force to work.
	Examples: (config)# install upgradefile App-upgrade.iso (config)# install upgradefile App-upgrade.isoforce App- upgrade.iso

### **Backup and restore**

CLI Guide | TRITON Appliances | v8.3.x

It is a best practice to backup appliances regularly. Use "create backup schedule" to define an automated backup schedule.

Backup files can be stored locally—on the appliance, or saved to a filestore that you specify.

There are 2 types of backup:

- A full backup saves all appliance settings, as well as configuration and policy information for all active modules. The best practice is to run a full backup on every appliance in your network on a regular basis.
- A component backup (web or email) saves all configuration information for the selected module. This includes any client and policy data stored on the appliance.



#### Note

The web component backup does not include the proxy— Content Gateway. Content Gateway backups (snapshots) can be performed in Content Gateway manager. Snapshots must be performed manually; there is no scheduling facility.

Components that do not reside on the appliance (like Log Server and TRITON Manager) should be backed up at approximately the same time that you back up your appliance. When you restore the system, this allows you to restore from a time-synchronized set of backups on all machines.

### **Restoring from backup**

When a backup is restored, all current settings for the appliance or module are erased. The appliance is always restarted after a restore.

Before performing a restore, stop all TRITON components running off the appliance.

Full appliance restores and module-specific restores require that these conditions are met:

- The current appliance version must match the version associated with the backup file. Thus, a version 8.3.0 backup can be restored only on an appliance that is at version 8.3.0.
- The module version must match the version associated with the backup file.
- The current appliance mode—TRITON AP-WEB, TRITON AP-EMAIL, or Web Filter & Security— must match that of the backup file. For example, a backup from a TRITON AP-EMAIL appliance must be used to restore a TRITON AP-EMAIL appliance.
- If the appliance is a web protection appliance, the current appliance policy source mode (full, user, filter) and policy source IP (or policy server IP) must match the policy source mode and IP addresses in effect when the backup file was created.
- The hardware model of the current appliance must be the same as the model that was backed up. For example, a backup from model V10000 G3 must be used to restore a model V10000 G3 appliance.
- The original appliance that was backed up cannot also be running elsewhere in the network. Restoring a full configuration re-creates the original appliance.

Before restarting the off-box components, ensure that the system time of all TRITON component hosts is synchronized. You can then restart the TRITON components located off the appliance.



#### Warning

If the restore process changed appliance IP addresses, you may need to reconfigure or reinstall off-box components to re-establish communication between on-box and off-box components.

Action and Syntax	Details
Display all available backups in a specified location. show backup list location <local filestore_alias></local filestore_alias>	<ul> <li>Displays the file name, date, and description of each backup file found in the specified location.</li> <li>local is the current appliance.</li> <li>filestore_alias is the filestore alias of a remote storage location.</li> <li>Example: <ul> <li>(view)# show backup list</li> <li>-location local</li> </ul> </li> </ul>
Display the configured backup schedule. show backup schedule	Includes the schedule frequency, the last scheduled backup, the next scheduled backup, and the backup location.
Create an appliance backup now. create backup now location <local filestore_alias> [desc "<description>"] type <full email web></full email web></description></local filestore_alias>	You can back up files onto the appliance (local) or onto a remote filestore. You can restore from either location. The optional description of the backup is limited to 18 characters. Example: (config)# create backup now location localdesc "full- 2017-1-24" type full
Restore the appliance configuration settings saved in the specified backup file. restore backup location <local filestore_alias> [file <file_name>]</file_name></local filestore_alias>	For location, specify a filestore alias or "local" for a local file. Optionally specify the name of the backup file to restore. If you do not specify a name, you can choose a file from a list. Example: (config)# restore backup location localfile mybackup.bak

Action and Syntax	Details
<pre>Define a schedule of automatic backups. create backup schedule location <local filestore_alias> freq <daily weekly monthly> day <mon tue wed thu  Fri Sat Sun&gt; date <integer> time <hh:mm> type <full web email></full web email></hh:mm></integer></mon tue wed thu  </daily weekly monthly></local filestore_alias></pre>	Location: You can schedule a backup to the appliance ("local") or to a remote filestore. Freq: You can schedule a backup to occur daily, weekly, or monthly. Day: If the interval is weekly, also specify the day of the week: Mon, Tue, Wed, Thu, Fri, Sat, or Sun (case-sensitive). Date: If the interval is monthly, also specify the day of the month (integer from 1-28). Time: For all interval options, specify the time of day in 24-hour format (hh:mm). Do not specify seconds. Example of a weekly backup: (config)# create backup schedule location localfreq weekly day Mon time 01:30 Type: The type of backup being created.
Cancel all scheduled backups. cancel backup schedule	
Delete any or all backup files stored locally on the appliance. delete backup [file <file_name all>]</file_name all>	<pre>Optionally takes one of the following values:     name: the name of a specific file     all: every backup file on the appliance     If the option is not used, interactive mode will     be used to select files to delete.     Examples with file option:         (config)# delete backupfile         all         Successfully deleted backup         file(s).         (config)# delete backupfile         backupfile123.bak         Successfully deleted backup         file(s).     Example without file option:         (config)# delete backup         Backup Selection:         1) backupfile123.bak:         Description:         Time : 2016-11-18_12:21         2) backupfile456.bak:         Description:         Time : 2016-11-18_12:20     Please make a selection (enter         'q' to quit): 1     Successfully deleted backup     file(s). </pre>

## Collecting a configuration summary for analysis

Action and Syntax	Details
Create a configuration summary file for Technical Support analysis. save configsummary	Collects both the appliance configuration and all configurations for the modules running on the appliance.
location <filestore_alias></filestore_alias>	Example: save configsummarylocation samba5

## Log files

Action and Syntax	Details
Display a list of log file types. show log typelist module <app all></app all>	Specify a specific module whose log file types can be shown. Once the command is entered, an interactive menu will allow you to view the applicable logs.
	• all (default) includes all modules.
	• <b>app</b> includes the entire appliance.
	Example:
	(view)# show log typelist module all
	Output:
	app log type: audit, system Email log type: email OR
	WEB log type: web app log type: audit, system NETWORK-AGENT log type: network- agent PROXY log type: proxy
Display the last <i>n</i> lines of the appliance log	<b>Line:</b> The number of lines to display.
file. show log lastline	<b>Type:</b> The log file. Use "show log typelist" to get a list of logs.
<pre>line <integer>type <audit module system>module <app email network- agent proxy web=""></app email network-></audit module system></integer></pre>	<b>Module:</b> The module that hosts the file. If themodule parameter is used with the "app" option, the options for thetype parameter are "audit" and "system". If othermodule options are used, thetype parameter options are "module".
	Example:
	(view)# show log lastline line 30type systemmodule app
Display data as it is appended to the	Filter: Literal string to match.
appliance log file. show log realtime	<b>Type:</b> The log file. Use "show log typelist" to get a list of logs.
filter <string> type <audit module system> module <app email network- agent proxy web&gt; timeout <integer></integer></app email network- </audit module system></string>	<b>Module:</b> The module that hosts the file. If themodule parameter is used with the "app" option, the options for thetype parameter are "audit" and "system". If othermodule options are used, thetype parameter options are "module".
	Example:
	(view)# show log realtime module emailfilter license timeout 40type module

Action and Syntax	Details
Configure how and when log files are archived. set log archive type <system audit email  network-agent web&gt; freq <weekly monthly  yearly&gt; size <integer string></integer string></weekly monthly  </system audit email  	The <b>type</b> parameter is required and either the <b>freq</b> or the <b>size</b> parameter is also required. <b>Type:</b> The type of archive. <b>Freq:</b> Specifies a frequency interval. <b>Size:</b> (optional) The default unit of measurement is bytes. To instead use kilobytes or megabytes, append "k" or "m" to the size. For example: (config) # set log archivesize 50m When a log file reaches the specified maximum size (between 10 MB and 200 MB), or at the specified frequency interval, the file is archived and a new log file is started. Example: (config) # set log archivetype system size 50mfreq weekly
Display log file archiving settings. show log archive type <system audit email network- agent web&gt;</system audit email network- 	Determine whether log files are being archived, and if so, what criteria are used to determine when older log data is archived and a new log file is started. Example: (view)# show log archivetype system
Zip the log file and move it to a remote filestore. save log module <all app email network- agent proxy web&gt; type <all audit module system> location <filestore_alias></filestore_alias></all audit module system></all app email network- 	If themodule parameter is used with the "app" option, the options for thetype parameter are "audit" and "system". If other module options are used, thetype parameter options are "module". The filestore alias of a remote storage location is defined by the "set filestore" command. Example: (config)# save logmodule all type alllocation samba5

## Diagnose

Action and Syntax	Details
Display the kernel ARP table for the selected module. arp [module <email proxy web network- agent&gt;]</email proxy web network- 	<b>Module:</b> (optional) Enter email, proxy, web, or network-agent.
Display the current Ethernet card settings. Use ethtool to verify local network connectivity. ethtool interface <interface> [show-offload] [module <email proxy web network- agent&gt;]</email proxy web network- </interface>	Interface: Any existing interface. Show-offload: (optional) Show the state of the protocol offload and other features. Module: (optional) Enter email, proxy, web, or network-agent. Example: (diagnose)# ethtoolinterface pl
Display the status of the currently active network interfaces. Use ifconfig to troubleshoot network interface issues or to identify IP issues. ifconfig [interface <interface>] [module <email proxy web network- agent&gt;]</email proxy web network- </interface>	Interface: (optional) Any existing interface. Module: (optional) Enter email, proxy, web, or network-agent. Example: (diagnose)# ifconfig interface el
Netcat (nc) attempts to read and write data across the network to the specified server using the specified protocol.	If you are having problems loading a web page or are getting a block, this command can help determine the problem.
Use netcat for functional tests of components and verification of connectivity.	If you see a reset coming from the proxy, you can determine which DOM/module it is coming from.
nc protocol <tcp udp> dest <ipv4_addr hostname> port <port_number></port_number></ipv4_addr hostname></tcp udp>	<ul><li><b>Protocol:</b> Uses the TCP or UDP protocol to read and write data.</li><li><b>Dest:</b> The IPv4 address or hostname of the server.</li></ul>
module [ <email proxy web network-< td=""><td><b>Port:</b> Port number of the server.</td></email proxy web network-<>	<b>Port:</b> Port number of the server.
agent>]	<b>Module:</b> Enter email, proxy, web, or network-agent.
	Example:
	(diagnose)# ncprotocol tcp dest 10.10.10.10port 22 module email

Action and Syntax	Details
Print network connections routing tables, interface statistics, and so on.	<b>Module:</b> (optional) Enter email, proxy, web, or network-agent.
netstat	Example:
[module <email proxy web network- agent&gt;]</email proxy web network- 	(diagnose)# netstatmodule wel
Obtains DNS information for the specified host. Use nslookup to troubleshoot DNS resolution problems.	Host: The IPv4 address or hostname to be resolved. Dns-server: The IPv4 address or hostname o
nslookup	the DNS server.
host <ipv4_addr hostname> dns-server <ipv4_address> [module</ipv4_address></ipv4_addr hostname>	<b>Module:</b> (optional) Enter email, proxy, web, or network-agent.
<pre><email proxy web network-< pre=""></email proxy web network-<></pre>	Example:
agent>]	(diagnose)# nslookuphost 10.10.10.10dns-server 20.20.20.20module proxy
Verify that a hostname or IP address exists	Ctrl+C to quit.
and can accept requests from the selected module, and that DNS is resolving. Use ping and ping6 to test connectivity	<b>Dest:</b> The IPv4 (ping) or IPv6 (ping6) IP address or hostname with which to test connectivity.
with the specified hostname or IP address.	<b>Interface:</b> (optional) The appliance interface
ping [interface	All valid interfaces can be usd including virtua interfaces.
<pre><c n p1 p2 e1 e2>]dest <ipv4_addr hostname> [module <email proxy web network-< pre=""></email proxy web network-<></ipv4_addr hostname></c n p1 p2 e1 e2></pre>	<b>Module:</b> (optional) If interface C, N, P1, P2, E1, or E2 is chosen, it will be converted to the virtual interface and a message explaining thi will be output.
agent>]	Example:
ping6 [interface <c n p1 p2 e1 e2>] dest <ipv6_addr hostname> [module</ipv6_addr hostname></c n p1 p2 e1 e2>	(diagnose)# pingdest 10.10.10.10module proxy interface eth0
<email proxy web network- agent&gt;]</email proxy web network- 	
Display the contents of the selected module's kernel IP routing table entries in numeric format. Use route and route6 in complex network environments to see if the environment is set up properly.	Module: (optional) Enter email, proxy, web, or network-agent. Example: (diagnose)# routemodule
route [module <email proxy web network- agent&gt;]</email proxy web network- 	network-agent
route6 [module <email proxy web network- agent&gt;]</email proxy web network- 	

Action and Syntax	Details
Display information about packets from the specified network interface, for packets matching the specified Boolean expression.	<b>tcpdump</b> is a packet analyzer. Tcpdump intercepts and displays packets being transmitted or received by the specified network interface.
<pre>Use tcpdump to determine whether all routing is occurring properly, to and from the interface. tcpdump timeout <timeout value=""> [file <filename>] [interface <interface>] [expression <filter expression&gt;] [location <filestore_alias>]</filestore_alias></filter </interface></filename></timeout></pre>	The output from tcpdump can help you determine whether all routing is occurring properly, to and from the interface. The output is verbose; it displays the data of each package in both hex and ASCII, and it includes a link- level header on each line.
	<b>Timeout:</b> The amount of time to run tcpdump before outputting results.
	<b>File:</b> (optional) Name of output file located in the filestore.
	<b>Interface:</b> (optional) Any existing interface. Interface will display in output as eth0 or eth1.
	<b>Expression:</b> (optional) A Boolean expression used to select the packets of interest.
	<b>Location:</b> (optional) Name of the filestore location.
	Example 1: To capture all TCP traffic to and from the proxy on port 8080, specify:
	"tcp port 8080" Example 2: To capture all TCP traffic to the site google.com, specify:
	"tcp and dst host google.com" Example 3: To capture all TCP traffic from a specific end-user machine, specify:
	"tcp and src host user.example.com"
	Note: You can enter a hostname if it is resolvable by a DNS server, but the output uses IP addresses.
Display all Linux processes that are currently running in the selected module. Use top to help diagnose CPU and memory issues.	<b>Module:</b> (optional) The appliance module.
	Example: (diagnose)# topmodule proxy
top [module <email proxy web network- agent&gt;]</email proxy web network- 	

Action and Syntax	Details
<pre>Display the route used by packets to reach the specified destination. traceroute dest <ipv4_addr hostname> [module <email proxy web network- agent&gt;] traceroute6 dest <ipv6_addr hostname> [module <email proxy web network- agent&gt;]</email proxy web network- </ipv6_addr hostname></email proxy web network- </ipv4_addr hostname></pre>	If some machines are not receiving policy enforcement, or if traffic is not getting to the appliance, this displays the devices (or hops) that are between the machines that may be blocking access to the host. Use <b>tcpdump</b> to get a packet capture from each device.
	If you are having latency issues, traceroute can also help identify potential causes. Note: traceroute is of limited usefulness if an IP address is being spoofed.
	<b>Module:</b> (optional) The appliance module. Examples:
	(diagnose)# traceroutedest www.mywebsite.com module proxy
	(diagnose)# traceroute6dest 1234:5678::8765::4321 module email
Tests connectivity with the specified URL (file download not supported). wget url <url> [module <email proxy web network-< td=""><td>Supports non-interactive download of web pages to help diagnose connectivity issues.</td></email proxy web network-<></url>	Supports non-interactive download of web pages to help diagnose connectivity issues.
	Use wget, for example, if you have configured the proxy, but cannot access the Web. wget simulates the proxy going out and retrieving content at the specified URL.
agent>]	wget supports HTTP, HTTPS, and FTP.
	<b>Module:</b> (optional) The appliance module. Example:
	(diagnose)# wgetmodule email url www.mywebsite.net
Tests connectivity between the specified URL and the proxy (file download not	<b>Url:</b> The URL of the website to which you want to test connectivity
<pre>supported). wget-proxyurl <url>proxy-ip <proxy_ip>port <port> [proxy-user <user_name>] [module <email proxy web network- agent="">]</email proxy web network-></user_name></port></proxy_ip></url></pre>	<b>Proxy-ip:</b> The proxy IP address. This is the IP address of the P1 interface on most appliance configurations.
	<b>Port:</b> The port on which the proxy expects traffic. 8080 is configured for HTTP by default.
	<b>Proxy-user:</b> (optional) The user name of the client, if required for authentication
	<b>Proxy-password:</b> (optional) The password of <b>proxy-user</b> , if required for authentication
	Module: (optional) The appliance module.
	Example:
	(diagnose)# wget-proxymodule webport 8080proxy-ip 10.206.4.47url www.google.com
	proxy-user myuser

Action and Syntax	Details
Display the module's logging level status. get debugging command <status> module <proxy web email network- agent&gt;</proxy web email network- </status>	Command: status. Module: The appliance module. Example: (diagnose)# get debugging command statusmodule proxy Debug log is disabled
Runs the Content Gateway content line command. get proxy content_line type <read> entry <config entry=""></config></read>	<pre>Type: The type of command you are sending to content line. "Read" is the only option at this time. Entry: Used with type of 'read'. This is the entry in the config that you are reading. Example: (diagnose)# get proxy content_lineentry proxy.config.lm.display_reset_al armtype read Value for proxy.config.lm.display_reset_al arm: 1</pre>
Stops, starts, or restarts the Conent Gateway Policy Engine. get proxy policy_engine command <status></status>	Command: The type of command you are sending to content line. "Status" is the only option at this time. Example: (diagnose)# get proxy policy_enginecommand status PolicyEngine not registered with DSS manager.
Runs and network check against the Content Gateway. get proxy network_check	Example: (diagnose)# get proxy network_check
Retrieves information from the Policy Broker. get web policy_broker	Example: (diagnose)# get web policy_broker Unable to connect to the Policy Server!
Retrieves the status or enables/disables the caching of users. get web cache_users command <status></status>	Command: Command to send. "Status" is the only option at this time. Example: (diagnose)# get web cache_users command status CacheWISPUsers=on
Retrieves the status or enables/disables the User Group IP Precedence. get web usr_grp_ip_prec command <status></status>	<b>Command:</b> Command to send. "Status" is the only option at this time. Example: (diagnose)# get web usr_grp_ip_preccommand status UserGroupIpPrecedence=false

Action and Syntax	Details
Retrieves the list of log files that can be downloaded to a filestore. get email log_list	
Retrieves the specified log file. get email log alias <filestore alias=""> file <filename></filename></filestore>	Alias: Filestore location for the file. File: Name of file to download. Example: (diagnose)# get email log alias liftpfile maillog
Runs the DIG command. get email dig_output entry <ip_address domain name&gt; type <mx txt x></mx txt x></ip_address domain 	Entry: Location to run DIG against. Type: Option to be passed to. Example: (diagnose)# get email dig_output entry 10.206.6.13type mx
Downloads the PEM files to a filestore. get email pemalias <filestore alias=""></filestore>	Alias: Filestore location for the file. Example: (diagnose)# get email pem alias liftp

# **Copyrights and Trademarks**

CLI Guide | X-Series Appliances | v8.3.x

© 1996–2017, Forcepoint LLC All rights reserved. 10900-A Stonelake Blvd, Quarry Oaks 1, Suite 350, Austin, TX 78759, USA

Published 2017 Printed in the United States of America

This document may not, in whole or in part, be copied, photocopied, reproduced, translated, or reduced to any electronic medium or machine-readable form without prior consent in writing from Forcepoint LLC.

Every effort has been made to ensure the accuracy of this manual. However, Forcepoint LLC, makes no warranties with respect to this documentation and disclaims any implied warranties of merchantability and fitness for a particular purpose. Forcepoint LLC shall not be liable for any error or for incidental or consequential damages in connection with the furnishing, performance, or use of this manual or the examples herein. The information in this documentation is subject to change without notice.

### **Trademarks**

Forcepoint and ThreatSeeker are registered trademarks of Forcepoint LLC, in the United States and certain international markets. Forcepoint has numerous other unregistered trademarks in the United States and internationally. All other trademarks are the property of their respective owners.

Microsoft, Internet Explorer, and Active Directory are trademarks or registered trademarks of Microsoft Corporation.

The following is a registered trademark of Novell, Inc., in the United States and other countries: Novell Directory Services.

Adobe, Acrobat, and Acrobat Reader are either registered trademarks or trademarks of Adobe Systems Incorporated in the United States and/or other countries.

Pentium is a registered trademark of Intel Corporation.

Other product names mentioned in this manual may be trademarks or registered trademarks of their respective companies and are the sole property of their respective manufacturers.

### Other acknowledgments

Portions of this software may utilize the following copyrighted material, the use of which is hereby acknowledged.

#### Ansible

Version 2.1.0.0

© 2016 Red Hat, Inc.

This program is free software: you can redistribute it and/or modify it under the terms of the GNU General Public License as published by the Free Software Foundation, either version 3 of the License, or (at your option) any later version.

This program is distributed in the hope that it will be useful, but WITHOUT ANY WARRANTY; without even the implied warranty of MERCHANTABILITY or FITNESS FOR A PARTICULAR PURPOSE. See the GNU General Public License for more details.

You should have received a copy of the GNU General Public License along with this program. If not, see <u>http://www.gnu.org/licenses/</u>.

#### GNU GENERAL PUBLIC LICENSE

Version 3, 29 June 2007

© 2007 Free Software Foundation, Inc. <<u>http://fsf.org/</u>>

Everyone is permitted to copy and distribute verbatim copies of this license document, but changing it is not allowed.

#### Preamble

The GNU General Public License is a free, copyleft license for software and other kinds of works.

The licenses for most software and other practical works are designed to take away your freedom to share and change the works. By contrast, the GNU General Public License is intended to guarantee your freedom to share and change all versions of a program--to make sure it remains free software for all its users. We, the Free Software Foundation, use the GNU General Public License for most of our software; it applies also to any other work released this way by its authors. You can apply it to your programs, too.

When we speak of free software, we are referring to freedom, not price. Our General Public Licenses are designed to make sure that you have the freedom to distribute copies of free software (and charge for them if you wish), that you receive source code or can get it if you want it, that you can change the software or use pieces of it in new free programs, and that you know you can do these things.

To protect your rights, we need to prevent others from denying you these rights or asking you to surrender the rights. Therefore, you have certain responsibilities if you distribute copies of the software, or if you modify it: responsibilities to respect the freedom of others.

For example, if you distribute copies of such a program, whether gratis or for a fee, you must pass on to the recipients the same freedoms that you received. You must make sure that they, too, receive or can get the source code. And you must show them these terms so they know their rights.

Developers that use the GNU GPL protect your rights with two steps: (1) assert copyright on the software, and (2) offer you this License giving you legal permission to copy, distribute and/or modify it.

For the developers' and authors' protection, the GPL clearly explains that there is no warranty for this free software. For both users' and authors' sake, the GPL requires that modified versions be marked as changed, so that their problems will not be attributed erroneously to authors of previous versions.

Some devices are designed to deny users access to install or run modified versions of the software inside them, although the manufacturer can do so. This is fundamentally incompatible with the aim of protecting users' freedom to change the software. The systematic pattern of such abuse occurs in the area of products for individuals to use, which is precisely where it is most unacceptable. Therefore, we have designed this version of the GPL to prohibit the practice for those products. If such problems arise substantially in other domains, we stand ready to extend this provision to those domains in future versions of the GPL, as needed to protect the freedom of users.

Finally, every program is threatened constantly by software patents. States should not allow patents to restrict development and use of software on general-purpose computers, but in those that do, we wish to avoid the special danger that patents applied to a free program could make it effectively proprietary. To prevent this, the GPL assures that patents cannot be used to render the program non-free.

The precise terms and conditions for copying, distribution and modification follow.

#### TERMS AND CONDITIONS

#### 0. Definitions.

"This License" refers to version 3 of the GNU General Public License.

"Copyright" also means copyright-like laws that apply to other kinds of works, such as semiconductor masks.

"The Program" refers to any copyrightable work licensed under this License. Each licensee is addressed as "you". "Licensees" and "recipients" may be individuals or organizations.

To "modify" a work means to copy from or adapt all or part of the work in a fashion requiring copyright permission, other than the making of an exact copy. The resulting work is called a "modified version" of the earlier work or a work "based on" the earlier work.

A "covered work" means either the unmodified Program or a work based on the Program.

To "propagate" a work means to do anything with it that, without permission, would make you directly or secondarily liable for infringement under applicable copyright law, except executing it on a computer or modifying a private copy. Propagation includes copying, distribution (with or without modification), making available to the public, and in some countries other activities as well.

To "convey" a work means any kind of propagation that enables other parties to make or receive copies. Mere interaction with a user through a computer network, with no transfer of a copy, is not conveying.

An interactive user interface displays "Appropriate Legal Notices" to the extent that it includes a convenient and prominently visible feature that (1) displays an appropriate copyright notice, and (2) tells the user that there is no warranty for the work (except to the extent that warranties are provided), that licensees may convey the work under this License, and how to view a copy of this License. If the interface presents a list of user commands or options, such as a menu, a prominent item in the list meets this criterion.

#### 1. Source Code.

The "source code" for a work means the preferred form of the work for making modifications to it. "Object code" means any non-source form of a work.

A "Standard Interface" means an interface that either is an official standard defined by a recognized standards body, or, in the case of interfaces specified for a particular programming language, one that is widely used among developers working in that language.

The "System Libraries" of an executable work include anything, other than the work as a whole, that (a) is included in the normal form of packaging a Major Component, but which is not part of that Major Component, and (b) serves only to enable use of the work with that Major Component, or to implement a Standard Interface for which an implementation is available to the public in source code form. A "Major Component", in this context, means a major essential component (kernel, window system, and so on) of the specific operating system (if any) on which the executable work runs, or a compiler used to produce the work, or an object code interpreter used to run it.

The "Corresponding Source" for a work in object code form means all the source code needed to generate, install, and (for an executable work) run the object code and to modify the work, including scripts to control those activities. However, it does not include the work's System Libraries, or general-purpose tools or generally available free programs which are used unmodified in performing those activities but which are not part of the work. For example, Corresponding Source includes interface definition files associated with source files for the work, and the source code for shared libraries and dynamically linked subprograms that the work is specifically designed to require, such as by intimate data communication or control flow between those subprograms and other parts of the work.

The Corresponding Source need not include anything that users can regenerate automatically from other parts of the Corresponding Source.

The Corresponding Source for a work in source code form is that same work.

#### 2. Basic Permissions.

All rights granted under this License are granted for the term of copyright on the Program, and are irrevocable provided the stated conditions are met. This License explicitly affirms your unlimited permission to run the unmodified Program. The output from running a covered work is covered by this License only if the output, given its content, constitutes a covered work. This License acknowledges your rights of fair use or other equivalent, as provided by copyright law.

You may make, run and propagate covered works that you do not convey, without conditions so long as your license otherwise remains in force. You may convey covered works to others for the sole purpose of having them make modifications exclusively for you, or provide you with facilities for running those works, provided that you comply with the terms of this License in conveying all material for which you do not control copyright. Those thus making or running the covered works for you must do so exclusively on your behalf, under your direction and control, on terms that prohibit them from making any copies of your copyrighted material outside their relationship with you.

Conveying under any other circumstances is permitted solely under the conditions stated below. Sublicensing is not allowed; section 10 makes it unnecessary.

#### 3. Protecting Users' Legal Rights From Anti-Circumvention Law.

No covered work shall be deemed part of an effective technological measure under any applicable law fulfilling obligations under article 11 of the WIPO copyright treaty adopted on 20 December 1996, or similar laws prohibiting or restricting circumvention of such measures.

When you convey a covered work, you waive any legal power to forbid circumvention of technological measures to the extent such circumvention is effected by exercising rights under this License with respect to the covered work, and you disclaim any intention to limit operation or modification of the work as a means of enforcing, against the work's users, your or third parties' legal rights to forbid circumvention of technological measures.

#### 4. Conveying Verbatim Copies.

You may convey verbatim copies of the Program's source code as you receive it, in any medium, provided that you conspicuously and appropriately publish on each copy an appropriate copyright notice; keep intact all notices stating that this License and any non-permissive terms added in accord with section 7 apply to the code; keep intact all notices of the absence of any warranty; and give all recipients a copy of this License along with the Program.

You may charge any price or no price for each copy that you convey, and you may offer support or warranty protection for a fee.

#### 5. Conveying Modified Source Versions.

You may convey a work based on the Program, or the modifications to produce it from the Program, in the form of source code under the terms of section 4, provided that you also meet all of these conditions:

- a. The work must carry prominent notices stating that you modified it, and giving a relevant date.
- b. The work must carry prominent notices stating that it is released under this License and any conditions added under section 7. This requirement modifies the requirement in section 4 to "keep intact all notices".
- c. You must license the entire work, as a whole, under this License to anyone who comes into possession of a copy. This License will therefore apply, along with any applicable section 7 additional terms, to the whole of the work, and all its parts, regardless of how they are packaged. This License gives no permission to license the work in any other way, but it does not invalidate such permission if you have separately received it.
- d. If the work has interactive user interfaces, each must display Appropriate Legal Notices; however, if the Program has interactive interfaces that do not display Appropriate Legal Notices, your work need not make them do so.

A compilation of a covered work with other separate and independent works, which are not by their nature extensions of the covered work, and which are not combined with it such as to form a larger program, in or on a volume of a storage or distribution medium, is called an "aggregate" if the compilation and its resulting copyright are not used to limit the access or legal rights of the compilation's users beyond what the individual works permit. Inclusion of a covered work in an aggregate does not cause this License to apply to the other parts of the aggregate.

## 6. Conveying Non-Source Forms.

You may convey a covered work in object code form under the terms of sections 4 and 5, provided that you also convey the machine-readable Corresponding Source under the terms of this License, in one of these ways:

- a. Convey the object code in, or embodied in, a physical product (including a physical distribution medium), accompanied by the Corresponding Source fixed on a durable physical medium customarily used for software interchange.
- b. Convey the object code in, or embodied in, a physical product (including a physical distribution medium), accompanied by a written offer, valid for at least three years and valid for as long as you offer spare parts or customer support for that product model, to give anyone who possesses the object code either (1) a copy of the Corresponding Source for all the software in the product that is covered by this License, on a durable physical medium customarily used for software interchange, for a price no more than your reasonable cost of physically performing this conveying of source, or (2) access to copy the Corresponding Source from a network server at no charge.

- c. Convey individual copies of the object code with a copy of the written offer to provide the Corresponding Source. This alternative is allowed only occasionally and noncommercially, and only if you received the object code with such an offer, in accord with subsection 6b.
- d. Convey the object code by offering access from a designated place (gratis or for a charge), and offer equivalent access to the Corresponding Source in the same way through the same place at no further charge. You need not require recipients to copy the Corresponding Source along with the object code. If the place to copy the object code is a network server, the Corresponding Source may be on a different server (operated by you or a third party) that supports equivalent copying facilities, provided you maintain clear directions next to the object code saying where to find the Corresponding Source, you remain obligated to ensure that it is available for as long as needed to satisfy these requirements.
- e. Convey the object code using peer-to-peer transmission, provided you inform other peers where the object code and Corresponding Source of the work are being offered to the general public at no charge under subsection 6d.

A separable portion of the object code, whose source code is excluded from the Corresponding Source as a System Library, need not be included in conveying the object code work.

A "User Product" is either (1) a "consumer product", which means any tangible personal property which is normally used for personal, family, or household purposes, or (2) anything designed or sold for incorporation into a dwelling. In determining whether a product is a consumer product, doubtful cases shall be resolved in favor of coverage. For a particular product received by a particular user, "normally used" refers to a typical or common use of that class of product, regardless of the status of the particular user or of the way in which the particular user actually uses, or expects or is expected to use, the product. A product is a consumer product regardless of whether the product has substantial commercial, industrial or non-consumer uses, unless such uses represent the only significant mode of use of the product.

"Installation Information" for a User Product means any methods, procedures, authorization keys, or other information required to install and execute modified versions of a covered work in that User Product from a modified version of its Corresponding Source. The information must suffice to ensure that the continued functioning of the modified object code is in no case prevented or interfered with solely because modification has been made.

If you convey an object code work under this section in, or with, or specifically for use in, a User Product, and the conveying occurs as part of a transaction in which the right of possession and use of the User Product is transferred to the recipient in perpetuity or for a fixed term (regardless of how the transaction is characterized), the Corresponding Source conveyed under this section must be accompanied by the Installation Information. But this requirement does not apply if neither you nor any third party retains the ability to install modified object code on the User Product (for example, the work has been installed in ROM). The requirement to provide Installation Information does not include a requirement to continue to provide support service, warranty, or updates for a work that has been modified or installed by the recipient, or for the User Product in which it has been modified or installed. Access to a network may be denied when the modification itself materially and adversely affects the operation of the network or violates the rules and protocols for communication across the network.

Corresponding Source conveyed, and Installation Information provided, in accord with this section must be in a format that is publicly documented (and with an implementation available to the public in source code form), and must require no special password or key for unpacking, reading or copying.

## 7. Additional Terms.

"Additional permissions" are terms that supplement the terms of this License by making exceptions from one or more of its conditions. Additional permissions that are applicable to the entire Program shall be treated as though they were included in this License, to the extent that they are valid under applicable law. If additional permissions apply only to part of the Program, that part may be used separately under those permissions, but the entire Program remains governed by this License without regard to the additional permissions.

When you convey a copy of a covered work, you may at your option remove any additional permissions from that copy, or from any part of it. (Additional permissions may be written to require their own removal in certain cases when you modify the work.) You may place additional permissions on material, added by you to a covered work, for which you have or can give appropriate copyright permission.

Notwithstanding any other provision of this License, for material you add to a covered work, you may (if authorized by the copyright holders of that material) supplement the terms of this License with terms:

- a. Disclaiming warranty or limiting liability differently from the terms of sections 15 and 16 of this License; or
- b. Requiring preservation of specified reasonable legal notices or author attributions in that material or in the Appropriate Legal Notices displayed by works containing it; or
- c. Prohibiting misrepresentation of the origin of that material, or requiring that modified versions of such material be marked in reasonable ways as different from the original version; or
- d. Limiting the use for publicity purposes of names of licensors or authors of the material; or
- e. Declining to grant rights under trademark law for use of some trade names, trademarks, or service marks; or
- f. Requiring indemnification of licensors and authors of that material by anyone who conveys the material (or modified versions of it) with contractual assumptions of liability to the recipient, for any liability that these contractual assumptions directly impose on those licensors and authors.

All other non-permissive additional terms are considered "further restrictions" within the meaning of section 10. If the Program as you received it, or any part of it, contains a notice stating that it is governed by this License along with a term that is a further restriction, you may remove that term. If a license document contains a further restriction but permits relicensing or conveying under this License, you may add to a covered work material governed by the terms of that license document, provided that the further restriction does not survive such relicensing or conveying.

If you add terms to a covered work in accord with this section, you must place, in the relevant source files, a statement of the additional terms that apply to those files, or a notice indicating where to find the applicable terms.

Additional terms, permissive or non-permissive, may be stated in the form of a separately written license, or stated as exceptions; the above requirements apply either way.

#### 8. Termination.

You may not propagate or modify a covered work except as expressly provided under this License. Any attempt otherwise to propagate or modify it is void, and will automatically terminate your rights under this License (including any patent licenses granted under the third paragraph of section 11).

However, if you cease all violation of this License, then your license from a particular copyright holder is reinstated (a) provisionally, unless and until the copyright holder explicitly and finally terminates your license, and (b) permanently, if the copyright holder fails to notify you of the violation by some reasonable means prior to 60 days after the cessation.

Moreover, your license from a particular copyright holder is reinstated permanently if the copyright holder notifies you of the violation by some reasonable means, this is the first time you have received notice of violation of this License (for any work) from that copyright holder, and you cure the violation prior to 30 days after your receipt of the notice.

Termination of your rights under this section does not terminate the licenses of parties who have received copies or rights from you under this License. If your rights have been terminated and not permanently reinstated, you do not qualify to receive new licenses for the same material under section 10.

#### 9. Acceptance Not Required for Having Copies.

You are not required to accept this License in order to receive or run a copy of the Program. Ancillary propagation of a covered work occurring solely as a consequence of using peer-to-peer transmission to receive a copy likewise does not require acceptance. However, nothing other than this License grants you permission to propagate or modify any covered work. These actions infringe copyright if you do not accept this License. Therefore, by modifying or propagating a covered work, you indicate your acceptance of this License to do so.

#### 10. Automatic Licensing of Downstream Recipients.

Each time you convey a covered work, the recipient automatically receives a license from the original licensors, to run, modify and propagate that work, subject to this

License. You are not responsible for enforcing compliance by third parties with this License.

An "entity transaction" is a transaction transferring control of an organization, or substantially all assets of one, or subdividing an organization, or merging organizations. If propagation of a covered work results from an entity transaction, each party to that transaction who receives a copy of the work also receives whatever licenses to the work the party's predecessor in interest had or could give under the previous paragraph, plus a right to possession of the Corresponding Source of the work from the predecessor in interest, if the predecessor has it or can get it with reasonable efforts.

You may not impose any further restrictions on the exercise of the rights granted or affirmed under this License. For example, you may not impose a license fee, royalty, or other charge for exercise of rights granted under this License, and you may not initiate litigation (including a cross-claim or counterclaim in a lawsuit) alleging that any patent claim is infringed by making, using, selling, offering for sale, or importing the Program or any portion of it.

## 11. Patents.

A "contributor" is a copyright holder who authorizes use under this License of the Program or a work on which the Program is based. The work thus licensed is called the contributor's "contributor version".

A contributor's "essential patent claims" are all patent claims owned or controlled by the contributor, whether already acquired or hereafter acquired, that would be infringed by some manner, permitted by this License, of making, using, or selling its contributor version, but do not include claims that would be infringed only as a consequence of further modification of the contributor version. For purposes of this definition, "control" includes the right to grant patent sublicenses in a manner consistent with the requirements of this License.

Each contributor grants you a non-exclusive, worldwide, royalty-free patent license under the contributor's essential patent claims, to make, use, sell, offer for sale, import and otherwise run, modify and propagate the contents of its contributor version.

In the following three paragraphs, a "patent license" is any express agreement or commitment, however denominated, not to enforce a patent (such as an express permission to practice a patent or covenant not to sue for patent infringement). To "grant" such a patent license to a party means to make such an agreement or commitment not to enforce a patent against the party.

If you convey a covered work, knowingly relying on a patent license, and the Corresponding Source of the work is not available for anyone to copy, free of charge and under the terms of this License, through a publicly available network server or other readily accessible means, then you must either (1) cause the Corresponding Source to be so available, or (2) arrange to deprive yourself of the benefit of the patent license for this particular work, or (3) arrange, in a manner consistent with the requirements of this License, to extend the patent license to downstream recipients. "Knowingly relying" means you have actual knowledge that, but for the patent license, your conveying the covered work in a country, or your recipient's use of the

covered work in a country, would infringe one or more identifiable patents in that country that you have reason to believe are valid.

If, pursuant to or in connection with a single transaction or arrangement, you convey, or propagate by procuring conveyance of, a covered work, and grant a patent license to some of the parties receiving the covered work authorizing them to use, propagate, modify or convey a specific copy of the covered work, then the patent license you grant is automatically extended to all recipients of the covered work and works based on it.

A patent license is "discriminatory" if it does not include within the scope of its coverage, prohibits the exercise of, or is conditioned on the non-exercise of one or more of the rights that are specifically granted under this License. You may not convey a covered work if you are a party to an arrangement with a third party that is in the business of distributing software, under which you make payment to the third party based on the extent of your activity of conveying the work, and under which the third party grants, to any of the parties who would receive the covered work from you, a discriminatory patent license (a) in connection with copies of the covered work conveyed by you (or copies made from those copies), or (b) primarily for and in connection with specific products or compilations that contain the covered work, unless you entered into that arrangement, or that patent license was granted, prior to 28 March 2007.

Nothing in this License shall be construed as excluding or limiting any implied license or other defenses to infringement that may otherwise be available to you under applicable patent law.

## 12. No Surrender of Others' Freedom.

If conditions are imposed on you (whether by court order, agreement or otherwise) that contradict the conditions of this License, they do not excuse you from the conditions of this License. If you cannot convey a covered work so as to satisfy simultaneously your obligations under this License and any other pertinent obligations, then as a consequence you may not convey it at all. For example, if you agree to terms that obligate you to collect a royalty for further conveying from those to whom you convey the Program, the only way you could satisfy both those terms and this License would be to refrain entirely from conveying the Program.

## 13. Use with the GNU Affero General Public License.

Notwithstanding any other provision of this License, you have permission to link or combine any covered work with a work licensed under version 3 of the GNU Affero General Public License into a single combined work, and to convey the resulting work. The terms of this License will continue to apply to the part which is the covered work, but the special requirements of the GNU Affero General Public License, section 13, concerning interaction through a network will apply to the combination as such.

#### 14. Revised Versions of this License.

The Free Software Foundation may publish revised and/or new versions of the GNU General Public License from time to time. Such new versions will be similar in spirit to the present version, but may differ in detail to address new problems or concerns.

Each version is given a distinguishing version number. If the Program specifies that a certain numbered version of the GNU General Public License "or any later version" applies to it, you have the option of following the terms and conditions either of that numbered version or of any later version published by the Free Software Foundation. If the Program does not specify a version number of the GNU General Public License, you may choose any version ever published by the Free Software Foundation.

If the Program specifies that a proxy can decide which future versions of the GNU General Public License can be used, that proxy's public statement of acceptance of a version permanently authorizes you to choose that version for the Program.

Later license versions may give you additional or different permissions. However, no additional obligations are imposed on any author or copyright holder as a result of your choosing to follow a later version.

## **15. Disclaimer of Warranty.**

THERE IS NO WARRANTY FOR THE PROGRAM, TO THE EXTENT PERMITTED BY APPLICABLE LAW. EXCEPT WHEN OTHERWISE STATED IN WRITING THE COPYRIGHT HOLDERS AND/OR OTHER PARTIES PROVIDE THE PROGRAM "AS IS" WITHOUT WARRANTY OF ANY KIND, EITHER EXPRESSED OR IMPLIED, INCLUDING, BUT NOT LIMITED TO, THE IMPLIED WARRANTIES OF MERCHANTABILITY AND FITNESS FOR A PARTICULAR PURPOSE. THE ENTIRE RISK AS TO THE QUALITY AND PERFORMANCE OF THE PROGRAM IS WITH YOU. SHOULD THE PROGRAM PROVE DEFECTIVE, YOU ASSUME THE COST OF ALL NECESSARY SERVICING, REPAIR OR CORRECTION.

## 16. Limitation of Liability.

IN NO EVENT UNLESS REQUIRED BY APPLICABLE LAW OR AGREED TO IN WRITING WILL ANY COPYRIGHT HOLDER, OR ANY OTHER PARTY WHO MODIFIES AND/OR CONVEYS THE PROGRAM AS PERMITTED ABOVE, BE LIABLE TO YOU FOR DAMAGES, INCLUDING ANY GENERAL, SPECIAL, INCIDENTAL OR CONSEQUENTIAL DAMAGES ARISING OUT OF THE USE OR INABILITY TO USE THE PROGRAM (INCLUDING BUT NOT LIMITED TO LOSS OF DATA OR DATA BEING RENDERED INACCURATE OR LOSSES SUSTAINED BY YOU OR THIRD PARTIES OR A FAILURE OF THE PROGRAM TO OPERATE WITH ANY OTHER PROGRAMS), EVEN IF SUCH HOLDER OR OTHER PARTY HAS BEEN ADVISED OF THE POSSIBILITY OF SUCH DAMAGES.

## 17. Interpretation of Sections 15 and 16.

If the disclaimer of warranty and limitation of liability provided above cannot be given local legal effect according to their terms, reviewing courts shall apply local law that most closely approximates an absolute waiver of all civil liability in connection with the Program, unless a warranty or assumption of liability accompanies a copy of the Program in return for a fee.

END OF TERMS AND CONDITIONS

## **Archive Zip**

Version 1.3

© 2000 – 2004 Ned Konz

© 2005 Steve Peters

© 2006 – 2009 Adam Kennedy

This program is free software; you can redistribute it and/or modify it under the same terms as Perl itself.

The "Artistic License"

## Preamble

The intent of this document is to state the conditions under which a Package may be copied, such that the Copyright Holder maintains some semblance of artistic control over the development of the package, while giving the users of the package the right to use and distribute the Package in a more-or-less customary fashion, plus the right to make reasonable modifications.

## **Definitions:**

"Package" refers to the collection of files distributed by the Copyright Holder, and derivatives of that collection of files created through textual modification.

"Standard Version" refers to such a Package if it has not been modified, or has been modified in accordance with the wishes of the Copyright Holder as specified below.

"Copyright Holder" is whoever is named in the copyright or copyrights for the package.

"You" is you, if you're thinking about copying or distributing this Package.

"Reasonable copying fee" is whatever you can justify on the basis of media cost, duplication charges, time of people involved, and so on. (You will not be required to justify it to the Copyright Holder, but only to the computing community at large as a market that must bear the fee.)

"Freely Available" means that no fee is charged for the item itself, though there may be fees involved in handling the item. It also means that recipients of the item may redistribute it under the same conditions they received it.

- 1. You may make and give away verbatim copies of the source form of the Standard Version of this Package without restriction, provided that you duplicate all of the original copyright notices and associated disclaimers.
- 2. You may apply bug fixes, portability fixes and other modifications derived from the Public Domain or from the Copyright Holder. A Package modified in such a way shall still be considered the Standard Version.
- 3. You may otherwise modify your copy of this Package in any way, provided that you insert a prominent notice in each changed file stating how and when you changed that file, and provided that you do at least ONE of the following:

- a. place your modifications in the Public Domain or otherwise make them Freely Available, such as by posting said modifications to Usenet or an equivalent medium, or placing the modifications on a major archive site such as uunet.uu.net, or by allowing the Copyright Holder to include your modifications in the Standard Version of the Package.
- b. use the modified Package only within your corporation or organization.
- c. rename any non-standard executables so the names do not conflict with standard executables, which must also be provided, and provide a separate manual page for each non-standard executable that clearly documents how it differs from the Standard Version.
- d. make other distribution arrangements with the Copyright Holder.
- 4. You may distribute the programs of this Package in object code or executable form, provided that you do at least ONE of the following:
  - a. distribute a Standard Version of the executables and library files, together with instructions (in the manual page or equivalent) on where to get the Standard Version.
  - b. accompany the distribution with the machine-readable source of the Package with your modifications.
  - c. give non-standard executables non-standard names, and clearly document the differences in manual pages (or equivalent), together with instructions on where to get the Standard Version.
  - d. make other distribution arrangements with the Copyright Holder.
- 5. You may charge a reasonable copying fee for any distribution of this Package. You may charge any fee you choose for support of this Package. You may not charge a fee for this Package itself. However, you may distribute this Package in aggregate with other (possibly commercial) programs as part of a larger (possibly commercial) software distribution provided that you do not advertise this Package as a product of your own. You may embed this Package's interpreter within an executable of yours (by linking); this shall be construed as a mere form of aggregation, provided that the complete Standard Version of the interpreter is so embedded.
- 6. The scripts and library files supplied as input to or produced as output from the programs of this Package do not automatically fall under the copyright of this Package, but belong to whoever generated them, and may be sold commercially, and may be aggregated with this Package. If such scripts or library files are aggregated with this Package via the so-called "undump" or "unexec" methods of producing a binary executable image, then distribution of such an image shall neither be construed as a distribution of this Package nor shall it fall under the restrictions of Paragraphs 3 and 4, provided that you do not represent such an executable image as a Standard Version of this Package.
- 7. C subroutines (or comparably compiled subroutines in other languages) supplied by you and linked into this Package in order to emulate subroutines and variables of the language defined by this Package shall not be considered part of this Package, but are the equivalent of input as in Paragraph 6,

provided these subroutines do not change the language in any way that would cause it to fail the regression tests for the language.

- 8. Aggregation of this Package with a commercial distribution is always permitted provided that the use of this Package is embedded; that is, when no overt attempt is made to make this Package's interfaces visible to the end user of the commercial distribution. Such use shall not be construed as a distribution of this Package.
- 9. The name of the Copyright Holder may not be used to endorse or promote products derived from this software without specific prior written permission.
- 10. THIS PACKAGE IS PROVIDED "AS IS" AND WITHOUT ANY EXPRESS OR IMPLIED WARRANTIES, INCLUDING, WITHOUT LIMITATION, THE IMPLIED WARRANTIES OF MERCHANTIBILITY AND FITNESS FOR A PARTICULAR PURPOSE.

The End

## **CentOS**

Version 7.0

CentOS-7 EULA

CentOS-7 comes with no guarantees or warranties of any sorts, either written or implied.

The Distribution is released as GPL. Individual packages in the distribution come with their own licenses.

GNU GENERAL PUBLIC LICENSE

Version 2, June 1991

© 1989, 1991 Free Software Foundation, Inc.

59 Temple Place, Suite 330, Boston, MA 02111-1307 USA

Everyone is permitted to copy and distribute verbatim copies of this license document, but changing it is not allowed.

#### Preamble

The licenses for most software are designed to take away your freedom to share and change it. By contrast, the GNU General Public License is intended to guarantee your freedom to share and change free software--to make sure the software is free for all its users. This General Public License applies to most of the Free Software Foundation's software and to any other program whose authors commit to using it. (Some other Free Software Foundation software is covered by the GNU Library General Public License instead.) You can apply it to your programs, too.

When we speak of free software, we are referring to freedom, not price. Our General Public Licenses are designed to make sure that you have the freedom to distribute copies of free software (and charge for this service if you wish), that you receive

source code or can get it if you want it, that you can change the software or use pieces of it in new free programs; and that you know you can do these things.

To protect your rights, we need to make restrictions that forbid anyone to deny you these rights or to ask you to surrender the rights. These restrictions translate to certain responsibilities for you if you distribute copies of the software, or if you modify it.

For example, if you distribute copies of such a program, whether gratis or for a fee, you must give the recipients all the rights that you have. You must make sure that they, too, receive or can get the source code. And you must show them these terms so they know their rights.

We protect your rights with two steps: (1) copyright the software, and (2) offer you this license which gives you legal permission to copy, distribute and/or modify the software.

Also, for each author's protection and ours, we want to make certain that everyone understands that there is no warranty for this free software. If the software is modified by someone else and passed on, we want its recipients to know that what they have is not the original, so that any problems introduced by others will not reflect on the original authors' reputations.

Finally, any free program is threatened constantly by software patents. We wish to avoid the danger that redistributors of a free program will individually obtain patent licenses, in effect making the program proprietary. To prevent this, we have made it clear that any patent must be licensed for everyone's free use or not licensed at all.

The precise terms and conditions for copying, distribution and modification follow.

GNU GENERAL PUBLIC LICENSE

# TERMS AND CONDITIONS FOR COPYING, DISTRIBUTION AND MODIFICATION

0. This License applies to any program or other work which contains a notice placed by the copyright holder saying it may be distributed under the terms of this General Public License. The "Program", below, refers to any such program or work, and a "work based on the Program" means either the Program or any derivative work under copyright law: that is to say, a work containing the Program or a portion of it, either verbatim or with modifications and/or translated into another language. (Hereinafter, translation is included without limitation in the term "modification".) Each licensee is addressed as "you".

Activities other than copying, distribution and modification are not covered by this License; they are outside its scope. The act of running the Program is not restricted, and the output from the Program is covered only if its contents constitute a work based on the Program (independent of having been made by running the Program). Whether that is true depends on what the Program does.

1. You may copy and distribute verbatim copies of the Program's source code as you receive it, in any medium, provided that you conspicuously and appropriately publish on each copy an appropriate copyright notice and disclaimer of warranty; keep intact all the notices that refer to this License and to the absence of any warranty; and give any other recipients of the Program a copy of this License along with the Program.

You may charge a fee for the physical act of transferring a copy, and you may at your option offer warranty protection in exchange for a fee.

2. You may modify your copy or copies of the Program or any portion of it, thus forming a work based on the Program, and copy and distribute such modifications or work under the terms of Section 1 above, provided that you also meet all of these conditions:

a) You must cause the modified files to carry prominent notices stating that you changed the files and the date of any change.

b) You must cause any work that you distribute or publish, that in whole or in part contains or is derived from the Program or any part thereof, to be licensed as a whole at no charge to all third parties under the terms of this License.

c) If the modified program normally reads commands interactively when run, you must cause it, when started running for such interactive use in the most ordinary way, to print or display an announcement including an appropriate copyright notice and a notice that there is no warranty (or else, saying that you provide a warranty) and that users may redistribute the program under these conditions, and telling the user how to view a copy of this License. (Exception: if the Program itself is interactive but does not normally print such an announcement, your work based on the Program is not required to print an announcement.)

These requirements apply to the modified work as a whole. If identifiable sections of that work are not derived from the Program, and can be reasonably considered independent and separate works in themselves, then this License, and its terms, do not apply to those sections when you distribute them as separate works. But when you distribute the same sections as part of a whole which is a work based on the Program, the distribution of the whole must be on the terms of this License, whose permissions for other licensees extend to the entire whole, and thus to each and every part regardless of who wrote it.

Thus, it is not the intent of this section to claim rights or contest your rights to work written entirely by you; rather, the intent is to exercise the right to control the distribution of derivative or collective works based on the Program.

In addition, mere aggregation of another work not based on the Program with the Program (or with a work based on the Program) on a volume of a storage or distribution medium does not bring the other work under the scope of this License.

3. You may copy and distribute the Program (or a work based on it, under Section 2) in object code or executable form under the terms of

Sections 1 and 2 above provided that you also do one of the following:

a) Accompany it with the complete corresponding machine-readable source code, which must be distributed under the terms of Sections 1 and 2 above on a medium customarily used for software interchange; or,

b) Accompany it with a written offer, valid for at least three years, to give any third party, for a charge no more than your cost of physically performing source distribution, a complete machine-readable copy of the corresponding source code, to

be distributed under the terms of Sections 1 and 2 above on a medium customarily used for software interchange; or,

c) Accompany it with the information you received as to the offer to distribute corresponding source code. (This alternative is allowed only for noncommercial distribution and only if you received the program in object code or executable form with such an offer, in accord with Subsection b above.)

The source code for a work means the preferred form of the work for making modifications to it. For an executable work, complete source code means all the source code for all modules it contains, plus any associated interface definition files, plus the scripts used to control compilation and installation of the executable. However, as a special exception, the source code distributed need not include anything that is normally distributed (in either source or binary form) with the major components (compiler, kernel, and so on) of the operating system on which the executable runs, unless that component itself accompanies the executable.

If distribution of executable or object code is made by offering access to copy from a designated place, then offering equivalent access to copy the source code from the same place counts as distribution of the source code, even though third parties are not compelled to copy the source along with the object code.

4. You may not copy, modify, sublicense, or distribute the Program except as expressly provided under this License. Any attempt otherwise to copy, modify, sublicense or distribute the Program is void, and will automatically terminate your rights under this License. However, parties who have received copies, or rights, from you under this License will not have their licenses terminated so long as such parties remain in full compliance.

5. You are not required to accept this License, since you have not signed it. However, nothing else grants you permission to modify or distribute the Program or its derivative works. These actions are prohibited by law if you do not accept this License. Therefore, by modifying or distributing the Program (or any work based on the Program), you indicate your acceptance of this License to do so, and all its terms and conditions for copying, distributing or modifying the Program or works based on it.

6. Each time you redistribute the Program (or any work based on the Program), the recipient automatically receives a license from the original licensor to copy, distribute or modify the Program subject to these terms and conditions. You may not impose any further restrictions on the recipients' exercise of the rights granted herein. You are not responsible for enforcing compliance by third parties to this License.

7. If, as a consequence of a court judgment or allegation of patent infringement or for any other reason (not limited to patent issues), conditions are imposed on you (whether by court order, agreement or otherwise) that contradict the conditions of this License, they do not excuse you from the conditions of this License. If you cannot distribute so as to satisfy simultaneously your obligations under this License and any other pertinent obligations, then as a consequence you may not distribute the Program at all. For example, if a patent license would not permit royalty-free redistribution of the Program by all those who receive copies directly or indirectly through you, then the only way you could satisfy both it and this License would be to refrain entirely from distribution of the Program.

If any portion of this section is held invalid or unenforceable under any particular circumstance, the balance of the section is intended to apply and the section as a whole is intended to apply in other circumstances.

It is not the purpose of this section to induce you to infringe any patents or other property right claims or to contest validity of any such claims; this section has the sole purpose of protecting the integrity of the free software distribution system, which is implemented by public license practices. Many people have made generous contributions to the wide range of software distributed through that system in reliance on consistent application of that system; it is up to the author/donor to decide if he or she is willing to distribute software through any other system and a licensee cannot impose that choice.

This section is intended to make thoroughly clear what is believed to be a consequence of the rest of this License.

8. If the distribution and/or use of the Program is restricted in certain countries either by patents or by copyrighted interfaces, the original copyright holder who places the Program under this License may add an explicit geographical distribution limitation excluding those countries, so that distribution is permitted only in or among countries not thus excluded. In such case, this License incorporates the limitation as if written in the body of this License.

9. The Free Software Foundation may publish revised and/or new versions of the General Public License from time to time. Such new versions will be similar in spirit to the present version, but may differ in detail to address new problems or concerns.

Each version is given a distinguishing version number. If the Program specifies a version number of this License which applies to it and "any later version", you have the option of following the terms and conditions either of that version or of any later version published by the Free Software Foundation. If the Program does not specify a version number of this License, you may choose any version ever published by the Free Software Foundation.

10. If you wish to incorporate parts of the Program into other free programs whose distribution conditions are different, write to the author to ask for permission. For software which is copyrighted by the Free Software Foundation, write to the Free Software Foundation; we sometimes make exceptions for this. Our decision will be guided by the two goals of preserving the free status of all derivatives of our free software and of promoting the sharing and reuse of software generally.

#### NO WARRANTY

11. BECAUSE THE PROGRAM IS LICENSED FREE OF CHARGE, THERE IS NO WARRANTY FOR THE PROGRAM, TO THE EXTENT PERMITTED BY APPLICABLE LAW. EXCEPT WHEN OTHERWISE STATED IN WRITING THE COPYRIGHT HOLDERS AND/OR OTHER PARTIES PROVIDE THE PROGRAM "AS IS" WITHOUT WARRANTY OF ANY KIND, EITHER EXPRESSED OR IMPLIED, INCLUDING, BUT NOT LIMITED TO, THE IMPLIED WARRANTIES OF MERCHANTABILITY AND FITNESS FOR A PARTICULAR PURPOSE. THE ENTIRE RISK AS TO THE QUALITY AND PERFORMANCE OF THE PROGRAM IS WITH YOU. SHOULD THE PROGRAM PROVE DEFECTIVE, YOU ASSUME THE COST OF ALL NECESSARY SERVICING, REPAIR OR CORRECTION.

12. IN NO EVENT UNLESS REQUIRED BY APPLICABLE LAW OR AGREED TO IN WRITING WILL ANY COPYRIGHT HOLDER, OR ANY OTHER PARTY WHO MAY MODIFY AND/OR REDISTRIBUTE THE PROGRAM AS PERMITTED ABOVE, BE LIABLE TO YOU FOR DAMAGES, INCLUDING ANY GENERAL, SPECIAL, INCIDENTAL OR CONSEQUENTIAL DAMAGES ARISING OUT OF THE USE OR INABILITY TO USE THE PROGRAM (INCLUDING BUT NOT LIMITED TO LOSS OF DATA OR DATA BEING RENDERED INACCURATE OR LOSSES SUSTAINED BY YOU OR THIRD PARTIES OR A FAILURE OF THE PROGRAM TO OPERATE WITH ANY OTHER PROGRAMS), EVEN IF SUCH HOLDER OR OTHER PARTY HAS BEEN ADVISED OF THE POSSIBILITY OF SUCH DAMAGES.

END OF TERMS AND CONDITIONS

## **Crypt Blowfish**

Crypt Blowfish

Version 2.1

The implementation of the Blowfish algorithm was developed by, and is copyright of, A.M. Kuchling.

Other parts of the perl extension and module are copyright of Systemics Ltd (http://www.systemics.com/).

Code revisions, updates, and standalone release are copyright 1999-2010 W3Works, LLC.

The "Artistic License"

## Preamble

The intent of this document is to state the conditions under which a Package may be copied, such that the Copyright Holder maintains some semblance of artistic control over the development of the package, while giving the users of the package the right to use and distribute the Package in a more-or-less customary fashion, plus the right to make reasonable modifications.

## **Definitions:**

"Package" refers to the collection of files distributed by the Copyright Holder, and derivatives of that collection of files created through textual modification.

"Standard Version" refers to such a Package if it has not been modified, or has been modified in accordance with the wishes of the Copyright Holder as specified below.

"Copyright Holder" is whoever is named in the copyright or copyrights for the package.

"You" is you, if you're thinking about copying or distributing this Package.

"Reasonable copying fee" is whatever you can justify on the basis of media cost, duplication charges, time of people involved, and so on. (You will not be required to justify it to the Copyright Holder, but only to the computing community at large as a market that must bear the fee.)

"Freely Available" means that no fee is charged for the item itself, though there may be fees involved in handling the item. It also means that recipients of the item may redistribute it under the same conditions they received it.

- 1. You may make and give away verbatim copies of the source form of the Standard Version of this Package without restriction, provided that you duplicate all of the original copyright notices and associated disclaimers.
- 2. You may apply bug fixes, portability fixes and other modifications derived from the Public Domain or from the Copyright Holder. A Package modified in such a way shall still be considered the Standard Version.
- 3. You may otherwise modify your copy of this Package in any way, provided that you insert a prominent notice in each changed file stating how and when you changed that file, and provided that you do at least ONE of the following:
  - a. place your modifications in the Public Domain or otherwise make them Freely Available, such as by posting said modifications to Usenet or an equivalent medium, or placing the modifications on a major archive site such as uunet.uu.net, or by allowing the Copyright Holder to include your modifications in the Standard Version of the Package.
  - b. use the modified Package only within your corporation or organization.
  - c. rename any non-standard executables so the names do not conflict with standard executables, which must also be provided, and provide a separate manual page for each non-standard executable that clearly documents how it differs from the Standard Version.
  - d. make other distribution arrangements with the Copyright Holder.
- 4. You may distribute the programs of this Package in object code or executable form, provided that you do at least ONE of the following:
  - a. distribute a Standard Version of the executables and library files, together with instructions (in the manual page or equivalent) on where to get the Standard Version.
  - b. accompany the distribution with the machine-readable source of the Package with your modifications.
  - c. give non-standard executables non-standard names, and clearly document the differences in manual pages (or equivalent), together with instructions on where to get the Standard Version.
  - d. make other distribution arrangements with the Copyright Holder.
- 5. You may charge a reasonable copying fee for any distribution of this Package. You may charge any fee you choose for support of this Package. You may not charge a fee for this Package itself. However, you may distribute this Package in aggregate with other (possibly commercial) programs as part of a larger (possibly commercial) software distribution provided that you do not

advertise this Package as a product of your own. You may embed this Package's interpreter within an executable of yours (by linking); this shall be construed as a mere form of aggregation, provided that the complete Standard Version of the interpreter is so embedded.

- 6. The scripts and library files supplied as input to or produced as output from the programs of this Package do not automatically fall under the copyright of this Package, but belong to whoever generated them, and may be sold commercially, and may be aggregated with this Package. If such scripts or library files are aggregated with this Package via the so-called "undump" or "unexec" methods of producing a binary executable image, then distribution of such an image shall neither be construed as a distribution of this Package nor shall it fall under the restrictions of Paragraphs 3 and 4, provided that you do not represent such an executable image as a Standard Version of this Package.
- 7. C subroutines (or comparably compiled subroutines in other languages) supplied by you and linked into this Package in order to emulate subroutines and variables of the language defined by this Package shall not be considered part of this Package, but are the equivalent of input as in Paragraph 6, provided these subroutines do not change the language in any way that would cause it to fail the regression tests for the language.
- 8. Aggregation of this Package with a commercial distribution is always permitted provided that the use of this Package is embedded; that is, when no overt attempt is made to make this Package's interfaces visible to the end user of the commercial distribution. Such use shall not be construed as a distribution of this Package.
- 9. The name of the Copyright Holder may not be used to endorse or promote products derived from this software without specific prior written permission.
- 10. THIS PACKAGE IS PROVIDED "AS IS" AND WITHOUT ANY EXPRESS OR IMPLIED WARRANTIES, INCLUDING, WITHOUT LIMITATION, THE IMPLIED WARRANTIES OF MERCHANTIBILITY AND FITNESS FOR A PARTICULAR PURPOSE.

The End

# **GNU GRUB 2**

Version 2.02

© 2010 Free Software Foundation, Inc.

© 1999, 2000, 2001, 2002, 2003, 2004, 2005, 2006 Yoshinori K. Okuji

This program is free software: you can redistribute it and/or modify it under the terms of the GNU General Public License as published by the Free Software Foundation, either version 3 of the License, or (at your option) any later version.

This program is distributed in the hope that it will be useful, but WITHOUT ANY WARRANTY; without even the implied warranty of MERCHANTABILITY or FITNESS FOR A PARTICULAR PURPOSE. See the GNU General Public License for more details.

You should have received a copy of the GNU General Public License along with this program. If not, see <u>http://www.gnu.org/license/</u>.

## Initscripts

Version 9.49.30

© 2016 Red Hat, Inc.

This library is free software; you can redistribute it and/or modify it under the terms of the GNU Library General Public License as published by the Free Software Foundation; either version 2 of the License, or (at your option) any later version.

This library is distributed in the hope that it will be useful, but WITHOUT ANY WARRANTY; without even the implied warranty of MERCHANTABILITY or FITNESS FOR A PARTICULAR PURPOSE. See the GNU Library General Public License for more details.

You should have received a copy of the GNU Library General Public License along with this library; if not, write to the

Free Software Foundation, Inc., 51 Franklin St, Fifth Floor,

Boston, MA 02110-1301, USA.

GNU LIBRARY GENERAL PUBLIC LICENSE

Version 2, June 1991

© 1991 Free Software Foundation, Inc.

51 Franklin St, Fifth Floor, Boston, MA 02110-1301, USA

Everyone is permitted to copy and distribute verbatim copies

of this license document, but changing it is not allowed.

[This is the first released version of the library GPL. It is numbered 2 because it goes with version 2 of the ordinary GPL.]

## Preamble

The licenses for most software are designed to take away your freedom to share and change it. By contrast, the GNU General Public Licenses are intended to guarantee your freedom to share and change free software--to make sure the software is free for all its users.

This license, the Library General Public License, applies to some specially designated Free Software Foundation software, and to any other libraries whose authors decide to use it. You can use it for your libraries, too.

When we speak of free software, we are referring to freedom, not price. Our General Public Licenses are designed to make sure that you have the freedom to distribute copies of free software (and charge for this service if you wish), that you receive source code or can get it if you want it, that you can change the software or use pieces of it in new free programs; and that you know you can do these things.

To protect your rights, we need to make restrictions that forbid anyone to deny you these rights or to ask you to surrender the rights. These restrictions translate to certain responsibilities for you if you distribute copies of the library, or if you modify it.

For example, if you distribute copies of the library, whether gratis or for a fee, you must give the recipients all the rights that we gave you. You must make sure that they, too, receive or can get the source code. If you link a program with the library, you must provide complete object files to the recipients so that they can relink them with the library, after making changes to the library and recompiling it. And you must show them these terms so they know their rights.

Our method of protecting your rights has two steps: (1) copyright the library, and (2) offer you this license which gives you legal permission to copy, distribute and/or modify the library.

Also, for each distributor's protection, we want to make certain that everyone understands that there is no warranty for this free library. If the library is modified by someone else and passed on, we want its recipients to know that what they have is not the original version, so that any problems introduced by others will not reflect on the original authors' reputations.

Finally, any free program is threatened constantly by software patents. We wish to avoid the danger that companies distributing free software will individually obtain patent licenses, thus in effect transforming the program into proprietary software. To prevent this, we have made it clear that any patent must be licensed for everyone's free use or not licensed at all.

Most GNU software, including some libraries, is covered by the ordinary GNU General Public License, which was designed for utility programs. This license, the GNU Library General Public License, applies to certain designated libraries. This license is quite different from the ordinary one; be sure to read it in full, and don't assume that anything in it is the same as in the ordinary license.

The reason we have a separate public license for some libraries is that they blur the distinction we usually make between modifying or adding to a program and simply using it. Linking a program with a library, without changing the library, is in some sense simply using the library, and is analogous to running a utility program or application program. However, in a textual and legal sense, the linked executable is a combined work, a derivative of the original library, and the ordinary General Public License treats it as such.

Because of this blurred distinction, using the ordinary General Public License for libraries did not effectively promote software sharing, because most developers did not use the libraries. We concluded that weaker conditions might promote sharing better.

However, unrestricted linking of non-free programs would deprive the users of those programs of all benefit from the free status of the libraries themselves. This Library General Public License is intended to permit developers of non-free programs to use free libraries, while preserving your freedom as a user of such programs to change the free libraries that are incorporated in them. (We have not seen how to achieve this as regards changes in header files, but we have achieved it as regards changes in the

actual functions of the Library.) The hope is that this will lead to faster development of free libraries.

The precise terms and conditions for copying, distribution and modification follow. Pay close attention to the difference between a "work based on the library" and a "work that uses the library". The former contains code derived from the library, while the latter only works together with the library.

Note that it is possible for a library to be covered by the ordinary General Public License rather than by this special one.

# TERMS AND CONDITIONS FOR COPYING, DISTRIBUTION AND MODIFICATION

0. This License Agreement applies to any software library which contains a notice placed by the copyright holder or other authorized party saying it may be distributed under the terms of this Library General Public License (also called "this License"). Each licensee is addressed as "you".

A "library" means a collection of software functions and/or data prepared so as to be conveniently linked with application programs (which use some of those functions and data) to form executables.

The "Library", below, refers to any such software library or work which has been distributed under these terms. A "work based on the Library" means either the Library or any derivative work under copyright law: that is to say, a work containing the Library or a portion of it, either verbatim or with modifications and/or translated straightforwardly into another language. (Hereinafter, translation is included without limitation in the term "modification".)

"Source code" for a work means the preferred form of the work for making modifications to it. For a library, complete source code means all the source code for all modules it contains, plus any associated interface definition files, plus the scripts used to control compilation and installation of the library.

Activities other than copying, distribution and modification are not covered by this License; they are outside its scope. The act of running a program using the Library is not restricted, and output from such a program is covered only if its contents constitute a work based on the Library (independent of the use of the Library in a tool for writing it). Whether that is true depends on what the Library does and what the program that uses the Library does.

1. You may copy and distribute verbatim copies of the Library's complete source code as you receive it, in any medium, provided that you conspicuously and appropriately publish on each copy an appropriate copyright notice and disclaimer of warranty; keep intact all the notices that refer to this License and to the absence of any warranty; and distribute a copy of this License along with the Library.

You may charge a fee for the physical act of transferring a copy, and you may at your option offer warranty protection in exchange for a fee.

2. You may modify your copy or copies of the Library or any portion of it, thus forming a work based on the Library, and copy and distribute such modifications or

work under the terms of Section 1 above, provided that you also meet all of these conditions:

- a. The modified work must itself be a software library.
- b. You must cause the files modified to carry prominent notices stating that you changed the files and the date of any change.
- c. You must cause the whole of the work to be licensed at no charge to all third parties under the terms of this License.
- d. If a facility in the modified Library refers to a function or a table of data to be supplied by an application program that uses the facility, other than as an argument passed when the facility is invoked, then you must make a good faith effort to ensure that, in the event an application does not supply such function or table, the facility still operates, and performs whatever part of its purpose remains meaningful.

(For example, a function in a library to compute square roots has a purpose that is entirely well-defined independent of the application. Therefore, Subsection 2d requires that any application-supplied function or table used by this function must be optional: if the application does not supply it, the square root function must still compute square roots.)

These requirements apply to the modified work as a whole. If identifiable sections of that work are not derived from the Library, and can be reasonably considered independent and separate works in themselves, then this License, and its terms, do not apply to those sections when you distribute them as separate works. But when you distribute the same sections as part of a whole which is a work based on the Library, the distribution of the whole must be on the terms of this License, whose permissions for other licensees extend to the entire whole, and thus to each and every part regardless of who wrote it.

Thus, it is not the intent of this section to claim rights or contest your rights to work written entirely by you; rather, the intent is to exercise the right to control the distribution of derivative or collective works based on the Library.

In addition, mere aggregation of another work not based on the Library with the Library (or with a work based on the Library) on a volume of a storage or distribution medium does not bring the other work under the scope of this License.

3. You may opt to apply the terms of the ordinary GNU General Public License instead of this License to a given copy of the Library. To do this, you must alter all the notices that refer to this License, so that they refer to the ordinary GNU General Public License, version 2, instead of to this License. (If a newer version than version 2 of the ordinary GNU General Public License has appeared, then you can specify that version instead if you wish.) Do not make any other change in these notices.

Once this change is made in a given copy, it is irreversible for that copy, so the ordinary GNU General Public License applies to all subsequent copies and derivative works made from that copy.

This option is useful when you wish to copy part of the code of the Library into a program that is not a library.

4. You may copy and distribute the Library (or a portion or derivative of it, under Section 2) in object code or executable form under the terms of Sections 1 and 2 above provided that you accompany it with the complete corresponding machine-readable source code, which must be distributed under the terms of Sections 1 and 2 above on a medium customarily used for software interchange.

If distribution of object code is made by offering access to copy from a designated place, then offering equivalent access to copy the source code from the same place satisfies the requirement to distribute the source code, even though third parties are not compelled to copy the source along with the object code.

5. A program that contains no derivative of any portion of the Library, but is designed to work with the Library by being compiled or linked with it, is called a "work that uses the Library". Such a work, in isolation, is not a derivative work of the Library, and therefore falls outside the scope of this License.

However, linking a "work that uses the Library" with the Library creates an executable that is a derivative of the Library (because it contains portions of the Library), rather than a "work that uses the library". The executable is therefore covered by this License. Section 6 states terms for distribution of such executables.

When a "work that uses the Library" uses material from a header file that is part of the Library, the object code for the work may be a derivative work of the Library even though the source code is not. Whether this is true is especially significant if the work can be linked without the Library, or if the work is itself a library. The threshold for this to be true is not precisely defined by law.

If such an object file uses only numerical parameters, data structure layouts and accessors, and small macros and small inline functions (ten lines or less in length), then the use of the object file is unrestricted, regardless of whether it is legally a derivative work. (Executables containing this object code plus portions of the Library will still fall under Section 6.)

Otherwise, if the work is a derivative of the Library, you may distribute the object code for the work under the terms of Section 6. Any executables containing that work also fall under Section 6, whether or not they are linked directly with the Library itself.

6. As an exception to the Sections above, you may also compile or link a "work that uses the Library" with the Library to produce a work containing portions of the Library, and distribute that work under terms of your choice, provided that the terms permit modification of the work for the customer's own use and reverse engineering for debugging such modifications.

You must give prominent notice with each copy of the work that the Library is used in it and that the Library and its use are covered by this License. You must supply a copy of this License. If the work during execution displays copyright notices, you must include the copyright notice for the Library among them, as well as a reference directing the user to the copy of this License. Also, you must do one of these things:

a. Accompany the work with the complete corresponding machine-readable source code for the Library including whatever changes were used in the work (which must be distributed under Sections 1 and 2 above); and, if

the work is an executable linked with the Library, with the complete machine-readable "work that uses the Library", as object code and/or source code, so that the user can modify the Library and then relink to produce a modified executable containing the modified Library. (It is understood that the user who changes the contents of definitions files in the Library will not necessarily be able to recompile the application to use the modified definitions.)

- b. Accompany the work with a written offer, valid for at least three years, to give the same user the materials specified in Subsection 6a, above, for a charge no more than the cost of performing this distribution.
- c. If distribution of the work is made by offering access to copy from a designated place, offer equivalent access to copy the above specified materials from the same place.
- d. Verify that the user has already received a copy of these materials or that you have already sent this user a copy.

For an executable, the required form of the "work that uses the Library" must include any data and utility programs needed for reproducing the executable from it. However, as a special exception, the source code distributed need not include anything that is normally distributed (in either source or binary form) with the major components (compiler, kernel, and so on) of the operating system on which the executable runs, unless that component itself accompanies the executable.

It may happen that this requirement contradicts the license restrictions of other proprietary libraries that do not normally accompany the operating system. Such a contradiction means you cannot use both them and the Library together in an executable that you distribute.

7. You may place library facilities that are a work based on the Library side-by-side in a single library together with other library facilities not covered by this License, and distribute such a combined library, provided that the separate distribution of the work based on the Library and of the other library facilities is otherwise permitted, and provided that you do these two things:

- a. Accompany the combined library with a copy of the same work based on the Library, uncombined with any other library facilities. This must be distributed under the terms of the Sections above.
- b. Give prominent notice with the combined library of the fact that part of it is a work based on the Library, and explaining where to find the accompanying uncombined form of the same work.

8. You may not copy, modify, sublicense, link with, or distribute the Library except as expressly provided under this License. Any attempt otherwise to copy, modify, sublicense, link with, or distribute the Library is void, and will automatically terminate your rights under this License. However, parties who have received copies, or rights, from you under this License will not have their licenses terminated so long as such parties remain in full compliance.

9. You are not required to accept this License, since you have not signed it. However, nothing else grants you permission to modify or distribute the Library or its derivative works. These actions are prohibited by law if you do not accept this License.

Therefore, by modifying or distributing the Library (or any work based on the Library), you indicate your acceptance of this License to do so, and all its terms and conditions for copying, distributing or modifying the Library or works based on it.

10. Each time you redistribute the Library (or any work based on the Library), the recipient automatically receives a license from the original licensor to copy, distribute, link with or modify the Library subject to these terms and conditions. You may not impose any further restrictions on the recipients' exercise of the rights granted herein. You are not responsible for enforcing compliance by third parties to this License.

11. If, as a consequence of a court judgment or allegation of patent infringement or for any other reason (not limited to patent issues), conditions are imposed on you (whether by court order, agreement or otherwise) that contradict the conditions of this License, they do not excuse you from the conditions of this License. If you cannot distribute so as to satisfy simultaneously your obligations under this License and any other pertinent obligations, then as a consequence you may not distribute the Library at all. For example, if a patent license would not permit royalty-free redistribution of the Library by all those who receive copies directly or indirectly through you, then the only way you could satisfy both it and this License would be to refrain entirely from distribution of the Library.

If any portion of this section is held invalid or unenforceable under any particular circumstance, the balance of the section is intended to apply, and the section as a whole is intended to apply in other circumstances.

It is not the purpose of this section to induce you to infringe any patents or other property right claims or to contest validity of any such claims; this section has the sole purpose of protecting the integrity of the free software distribution system which is implemented by public license practices. Many people have made generous contributions to the wide range of software distributed through that system in reliance on consistent application of that system; it is up to the author/donor to decide if he or she is willing to distribute software through any other system and a licensee cannot impose that choice.

This section is intended to make thoroughly clear what is believed to be a consequence of the rest of this License.

12. If the distribution and/or use of the Library is restricted in certain countries either by patents or by copyrighted interfaces, the original copyright holder who places the Library under this License may add an explicit geographical distribution limitation excluding those countries, so that distribution is permitted only in or among countries not thus excluded. In such case, this License incorporates the limitation as if written in the body of this License.

13. The Free Software Foundation may publish revised and/or new versions of the Library General Public License from time to time. Such new versions will be similar in spirit to the present version, but may differ in detail to address new problems or concerns.

Each version is given a distinguishing version number. If the Library specifies a version number of this License which applies to it and "any later version", you have the option of following the terms and conditions either of that version or of any later version published by the Free Software Foundation. If the Library does not specify a

license version number, you may choose any version ever published by the Free Software Foundation.

14. If you wish to incorporate parts of the Library into other free programs whose distribution conditions are incompatible with these, write to the author to ask for permission. For software which is copyrighted by the Free Software Foundation, write to the Free Software Foundation; we sometimes make exceptions for this. Our decision will be guided by the two goals of preserving the free status of all derivatives of our free software and of promoting the sharing and reuse of software generally.

## NO WARRANTY

15. BECAUSE THE LIBRARY IS LICENSED FREE OF CHARGE, THERE IS NO WARRANTY FOR THE LIBRARY, TO THE EXTENT PERMITTED BY APPLICABLE LAW. EXCEPT WHEN OTHERWISE STATED IN WRITING THE COPYRIGHT HOLDERS AND/OR OTHER PARTIES PROVIDE THE LIBRARY "AS IS" WITHOUT WARRANTY OF ANY KIND, EITHER EXPRESSED OR IMPLIED, INCLUDING, BUT NOT LIMITED TO, THE IMPLIED WARRANTIES OF MERCHANTABILITY AND FITNESS FOR A PARTICULAR PURPOSE. THE ENTIRE RISK AS TO THE QUALITY AND PERFORMANCE OF THE LIBRARY IS WITH YOU. SHOULD THE LIBRARY PROVE DEFECTIVE, YOU ASSUME THE COST OF ALL NECESSARY SERVICING, REPAIR OR CORRECTION.

16. IN NO EVENT UNLESS REQUIRED BY APPLICABLE LAW OR AGREED TO IN WRITING WILL ANY COPYRIGHT HOLDER, OR ANY OTHER PARTY WHO MAY MODIFY AND/OR REDISTRIBUTE THE LIBRARY AS PERMITTED ABOVE, BE LIABLE TO YOU FOR DAMAGES, INCLUDING ANY GENERAL, SPECIAL, INCIDENTAL OR CONSEQUENTIAL DAMAGES ARISING OUT OF THE USE OR INABILITY TO USE THE LIBRARY (INCLUDING BUT NOT LIMITED TO LOSS OF DATA OR DATA BEING RENDERED INACCURATE OR LOSSES SUSTAINED BY YOU OR THIRD PARTIES OR A FAILURE OF THE LIBRARY TO OPERATE WITH ANY OTHER SOFTWARE), EVEN IF SUCH HOLDER OR OTHER PARTY HAS BEEN ADVISED OF THE POSSIBILITY OF SUCH DAMAGES.

END OF TERMS AND CONDITIONS

## JRE

Version 1.7.0-76

Oracle Binary Code License Agreement for the Java SE Platform Products and JavaFX

1. DEFINITIONS. "Software" means the software identified above in binary form that you selected for download, install or use (in the version You selected for download, install or use) from Oracle or its authorized licensees, any other machine readable materials (including, but not limited to, libraries, source files, header files, and data files), any updates or error corrections provided by Oracle, and any user manuals, programming guides and other documentation provided to you by Oracle under this Agreement. "General Purpose Desktop Computers and Servers" means computers, including desktop and laptop computers, or servers, used for general computing

functions under end user control (such as but not specifically limited to email, general purpose Internet browsing, and office suite productivity tools). The use of Software in systems and solutions that provide dedicated functionality (other than as mentioned above) or designed for use in embedded or function-specific software applications, for example but not limited to: Software embedded in or bundled with industrial control systems, wireless mobile telephones, wireless handheld devices, kiosks, TV/STB, Blu-ray Disc devices, telematics and network control switching equipment, printers and storage management systems, and other related systems are excluded from this definition and not licensed under this Agreement. "Programs" means (a) Java technology applets and applications intended to run on the Java Platform, Standard Edition platform on Java-enabled General Purpose Desktop Computers and Servers; and (b) JavaFX technology applications intended to run on the JavaFX Runtime on JavaFX-enabled General Purpose Desktop Computers and Servers. "Commercial Features" means those features identified in Table 1-1 (Commercial Features In Java SE Product Editions) of the Java SE documentation accessible at http:// www.oracle.com/technetwork/java/javase/documentation/index.html. "README File" means the README file for the Software accessible at http://www.oracle.com/ technetwork/java/javase/documentation/index.html.

2. LICENSE TO USE. Subject to the terms and conditions of this Agreement including, but not limited to, the Java Technology Restrictions of the Supplemental License Terms, Oracle grants you a non-exclusive, non-transferable, limited license without license fees to reproduce and use internally the Software complete and unmodified for the sole purpose of running Programs. THE LICENSE SET FORTH IN THIS SECTION 2 DOES NOT EXTEND TO THE COMMERCIAL FEATURES. YOUR RIGHTS AND OBLIGATIONS RELATED TO THE COMMERCIAL FEATURES ARE AS SET FORTH IN THE SUPPLEMENTAL TERMS ALONG WITH ADDITIONAL LICENSES FOR DEVELOPERS AND PUBLISHERS.

3. RESTRICTIONS. Software is copyrighted. Title to Software and all associated intellectual property rights is retained by Oracle and/or its licensors. Unless enforcement is prohibited by applicable law, you may not modify, decompile, or reverse engineer Software. You acknowledge that the Software is developed for general use in a variety of information management applications; it is not developed or intended for use in any inherently dangerous applications, including applications that may create a risk of personal injury. If you use the Software in dangerous applications, then you shall be responsible to take all appropriate fail-safe, backup, redundancy, and other measures to ensure its safe use. Oracle disclaims any express or implied warranty of fitness for such uses. No right, title or interest in or to any trademark, service mark, logo or trade name of Oracle or its licensors is granted under this Agreement. Additional restrictions for developers and/or publishers licenses are set forth in the Supplemental License Terms.

4. DISCLAIMER OF WARRANTY. THE SOFTWARE IS PROVIDED "AS IS" WITHOUT WARRANTY OF ANY KIND. ORACLE FURTHER DISCLAIMS ALL WARRANTIES, EXPRESS AND IMPLIED, INCLUDING WITHOUT LIMITATION, ANY IMPLIED WARRANTIES OF MERCHANTABILITY, FITNESS FOR A PARTICULAR PURPOSE OR NONINFRINGEMENT.

5. LIMITATION OF LIABILITY. IN NO EVENT SHALL ORACLE BE LIABLE FOR ANY INDIRECT, INCIDENTAL, SPECIAL, PUNITIVE OR CONSEQUENTIAL DAMAGES, OR DAMAGES FOR LOSS OF PROFITS, REVENUE, DATA OR DATA USE, INCURRED BY YOU OR ANY THIRD PARTY, WHETHER IN AN ACTION IN CONTRACT OR TORT, EVEN IF ORACLE HAS BEEN ADVISED OF THE POSSIBILITY OF SUCH DAMAGES. ORACLE'S ENTIRE LIABILITY FOR DAMAGES HEREUNDER SHALL IN NO EVENT EXCEED ONE THOUSAND DOLLARS (U.S. \$1,000).

6. TERMINATION. This Agreement is effective until terminated. You may terminate this Agreement at any time by destroying all copies of Software. This Agreement will terminate immediately without notice from Oracle if you fail to comply with any provision of this Agreement. Either party may terminate this Agreement immediately should any Software become, or in either party's opinion be likely to become, the subject of a claim of infringement of any intellectual property right. Upon termination, you must destroy all copies of Software.

7. EXPORT REGULATIONS. You agree that U.S. export control laws and other applicable export and import laws govern your use of the Software, including technical data; additional information can be found on Oracle's Global Trade Compliance web site (http://www.oracle.com/us/products/export). You agree that neither the Software nor any direct product thereof will be exported, directly, or indirectly, in violation of these laws, or will be used for any purpose prohibited by these laws including, without limitation, nuclear, chemical, or biological weapons proliferation.

8. TRADEMARKS AND LOGOS. You acknowledge and agree as between you and Oracle that Oracle owns the ORACLE and JAVA trademarks and all ORACLE- and JAVA-related trademarks, service marks, logos and other brand designations ("Oracle Marks"), and you agree to comply with the Third Party Usage Guidelines for Oracle Trademarks currently located at http://www.oracle.com/us/legal/third-party-trademarks/index.html . Any use you make of the Oracle Marks inures to Oracle's benefit.

9. U.S. GOVERNMENT LICENSE RIGHTS. If Software is being acquired by or on behalf of the U.S. Government or by a U.S. Government prime contractor or subcontractor (at any tier), then the Government's rights in Software and accompanying documentation shall be only those set forth in this Agreement.

10. GOVERNING LAW. This agreement is governed by the substantive and procedural laws of California. You and Oracle agree to submit to the exclusive jurisdiction of, and venue in, the courts of San Francisco, or Santa Clara counties in California in any dispute arising out of or relating to this agreement.

11. SEVERABILITY. If any provision of this Agreement is held to be unenforceable, this Agreement will remain in effect with the provision omitted, unless omission would frustrate the intent of the parties, in which case this Agreement will immediately terminate.

12. INTEGRATION. This Agreement is the entire agreement between you and Oracle relating to its subject matter. It supersedes all prior or contemporaneous oral or written communications, proposals, representations and warranties and prevails over any conflicting or additional terms of any quote, order, acknowledgment, or other communication between the parties relating to its subject matter during the term of

this Agreement. No modification of this Agreement will be binding, unless in writing and signed by an authorized representative of each party.

## SUPPLEMENTAL LICENSE TERMS

These Supplemental License Terms add to or modify the terms of the Binary Code License Agreement. Capitalized terms not defined in these Supplemental Terms shall have the same meanings ascribed to them in the Binary Code License Agreement. These Supplemental Terms shall supersede any inconsistent or conflicting terms in the Binary Code License Agreement, or in any license contained within the Software.

A. COMMERCIAL FEATURES. You may not use the Commercial Features for running Programs, Java applets or applications in your internal business operations or for any commercial or production purpose, or for any purpose other than as set forth in Sections B, C, D and E of these Supplemental Terms. If You want to use the Commercial Features for any purpose other than as permitted in this Agreement, You must obtain a separate license from Oracle.

B. SOFTWARE INTERNAL USE FOR DEVELOPMENT LICENSE GRANT. Subject to the terms and conditions of this Agreement and restrictions and exceptions set forth in the README File incorporated herein by reference, including, but not limited to the Java Technology Restrictions of these Supplemental Terms, Oracle grants you a non-exclusive, non-transferable, limited license without fees to reproduce internally and use internally the Software complete and unmodified for the purpose of designing, developing, and testing your Programs.

C. LICENSE TO DISTRIBUTE SOFTWARE. Subject to the terms and conditions of this Agreement and restrictions and exceptions set forth in the README File, including, but not limited to the Java Technology Restrictions and Limitations on Redistribution of these Supplemental Terms, Oracle grants you a non-exclusive, nontransferable, limited license without fees to reproduce and distribute the Software, provided that (i) you distribute the Software complete and unmodified and only bundled as part of, and for the sole purpose of running, your Programs, (ii) the Programs add significant and primary functionality to the Software, (iii) you do not distribute additional software intended to replace any component(s) of the Software, (iv) you do not remove or alter any proprietary legends or notices contained in the Software, (v) you only distribute the Software subject to a license agreement that: (a) is a complete, unmodified reproduction of this Agreement; or (b) protects Oracle's interests consistent with the terms contained in this Agreement and that includes the notice set forth in Section H, and (vi) you agree to defend and indemnify Oracle and its licensors from and against any damages, costs, liabilities, settlement amounts and/ or expenses (including attorneys' fees) incurred in connection with any claim, lawsuit or action by any third party that arises or results from the use or distribution of any and all Programs and/or Software. The license set forth in this Section C does not extend to the Software identified in Section G.

D. LICENSE TO DISTRIBUTE REDISTRIBUTABLES. Subject to the terms and conditions of this Agreement and restrictions and exceptions set forth in the README File, including but not limited to the Java Technology Restrictions and Limitations on Redistribution of these Supplemental Terms, Oracle grants you a non-exclusive, non-transferable, limited license without fees to reproduce and distribute those files specifically identified as redistributable in the README File

("Redistributables") provided that: (i) you distribute the Redistributables complete and unmodified, and only bundled as part of Programs, (ii) the Programs add significant and primary functionality to the Redistributables, (iii) you do not distribute additional software intended to supersede any component(s) of the Redistributables (unless otherwise specified in the applicable README File), (iv) you do not remove or alter any proprietary legends or notices contained in or on the Redistributables, (v) you only distribute the Redistributables pursuant to a license agreement that: (a) is a complete, unmodified reproduction of this Agreement; or (b) protects Oracle's interests consistent with the terms contained in the Agreement and includes the notice set forth in Section H, (vi) you agree to defend and indemnify Oracle and its licensors from and against any damages, costs, liabilities, settlement amounts and/or expenses (including attorneys' fees) incurred in connection with any claim, lawsuit or action by any third party that arises or results from the use or distribution of any and all Programs and/or Software. The license set forth in this Section D does not extend to the Software identified in Section G.

## Kernel

Version 4.4.27

©2016 Linus Torvolds

This program is free software; you can redistribute it and/or modify it under the terms of the GNU General Public License as published by the Free Software Foundation, version 2 of the License.

This software is distributed in the hope that it will be useful, but WITHOUT ANY WARRANTY; without even the implied warranty of MERCHANTABILITY or FITNESS FOR A PARTICULAR PURPOSE. See the GNU General Public License for more details.

You should have received a copy of the GNU General Public License along with this software; if not, write to the

Free Software Foundation, Inc., 51 Franklin St, Fifth Floor,

Boston, MA 02110-1301, USA.

## Libiconv

Version 1.14

© 1998, 2010 Free Software Foundation, Inc.

This program is free software: you can redistribute it and/or modify it under the terms of the GNU General Public License as published by the Free Software Foundation, either version 3 of the License, or (at your option) any later version.

This program is distributed in the hope that it will be useful, but WITHOUT ANY WARRANTY; without even the implied warranty of MERCHANTABILITY or FITNESS FOR A PARTICULAR PURPOSE. See the GNU General Public License for more details.

You should have received a copy of the GNU General Public License along with this program. If not, see http://www.gnu.org/licenses/.

## Naemon

Version 1.0.3

© 2014 Naemon Development Team and Community Contributors

This library is free software; you can redistribute it and/or modify it under the terms of the GNU Library General Public License as published by the Free Software Foundation; either version 2 of the License, or (at your option) any later version.

This library is distributed in the hope that it will be useful, but WITHOUT ANY WARRANTY; without even the implied warranty of MERCHANTABILITY or FITNESS FOR A PARTICULAR PURPOSE. See the GNU Library General Public License for more details.

You should have received a copy of the GNU Library General Public License along with this library; if not, write to the

Free Software Foundation, Inc., 51 Franklin St, Fifth Floor,

Boston, MA 02110-1301, USA.

## Nagios-common

Version 4.0.8

© 2008-2017 Nagios Enterprises, LLC

This library is free software; you can redistribute it and/or modify it under the terms of the GNU Library General Public License as published by the Free Software Foundation; either version 2 of the License, or (at your option) any later version.

This library is distributed in the hope that it will be useful, but WITHOUT ANY WARRANTY; without even the implied warranty of MERCHANTABILITY or FITNESS FOR A PARTICULAR PURPOSE. See the GNU Library General Public License for more details.

You should have received a copy of the GNU Library General Public License along with this library; if not, write to the

Free Software Foundation, Inc., 51 Franklin St, Fifth Floor,

Boston, MA 02110-1301, USA.

## **Nagios Plugins**

Version 2.0.3

© 2008 – 2017 Nagios Plugins Development Team

This program is free software: you can redistribute it and/or modify it under the terms of the GNU General Public License as published by the Free Software Foundation, either version 3 of the License, or (at your option) any later version.

This program is distributed in the hope that it will be useful, but WITHOUT ANY WARRANTY; without even the implied warranty of MERCHANTABILITY or FITNESS FOR A PARTICULAR PURPOSE. See the GNU General Public License for more details.

You should have received a copy of the GNU General Public License along with this program. If not, see http://www.gnu.org/licenses/.

## NDisc6

Version 1.0.2

© 2004 – 2006 Rémi Denis-Courmont.

This library is free software; you can redistribute it and/or modify it under the terms of the GNU Library General Public License as published by the Free Software Foundation; either version 2 of the License, or (at your option) any later version.

This library is distributed in the hope that it will be useful, but WITHOUT ANY WARRANTY; without even the implied warranty of MERCHANTABILITY or FITNESS FOR A PARTICULAR PURPOSE. See the GNU Library General Public License for more details.

You should have received a copy of the GNU Library General Public License along with this library; if not, write to the

Free Software Foundation, Inc., 51 Franklin St, Fifth Floor,

Boston, MA 02110-1301, USA.

## NDisc6

Version 1.0.3

© 2004 – 2006 Rémi Denis-Courmont.

This library is free software; you can redistribute it and/or modify it under the terms of the GNU Library General Public License as published by the Free Software Foundation; either version 2 of the License, or (at your option) any later version.

This library is distributed in the hope that it will be useful, but WITHOUT ANY WARRANTY; without even the implied warranty of MERCHANTABILITY or FITNESS FOR A PARTICULAR PURPOSE. See the GNU Library General Public License for more details.

You should have received a copy of the GNU Library General Public License along with this library; if not, write to the

Free Software Foundation, Inc., 51 Franklin St, Fifth Floor,

Boston, MA 02110-1301, USA.

## Net-snmp

Version 5.5.41

Various copyrights apply to this package, listed in various separate parts below. Please make sure that you read all the parts.

---- Part 1: CMU/UCD copyright notice: (BSD like) -----

© 1989, 1991, 1992 by Carnegie Mellon University Derivative Work - 1996, 1998-2000 Copyright 1996, 1998-2000 The Regents of the University of California

All Rights Reserved

Permission to use, copy, modify and distribute this software and its documentation for any purpose and without fee is hereby granted, provided that the above copyright notice appears in all copies and that both that copyright notice and this permission notice appear in supporting documentation, and that the name of CMU and The Regents of the University of California not be used in advertising or publicity pertaining to distribution of the software without specific written permission.

CMU AND THE REGENTS OF THE UNIVERSITY OF CALIFORNIA DISCLAIM ALL WARRANTIES WITH REGARD TO THIS SOFTWARE, INCLUDING ALL IMPLIED WARRANTIES OF MERCHANTABILITY AND FITNESS. IN NO EVENT SHALL CMU OR THE REGENTS OF THE UNIVERSITY OF CALIFORNIA BE LIABLE FOR ANY SPECIAL, INDIRECT OR CONSEQUENTIAL DAMAGES OR ANY DAMAGES WHATSOEVER RESULTING FROM THE LOSS OF USE, DATA OR PROFITS, WHETHER IN AN ACTION OF CONTRACT, NEGLIGENCE OR OTHER TORTIOUS ACTION, ARISING OUT OF OR IN CONNECTION WITH THE USE OR PERFORMANCE OF THIS SOFTWARE.

---- Part 2: Networks Associates Technology, Inc copyright notice (BSD) -----

© 2001-2003, Networks Associates Technology, Inc All rights reserved.

Redistribution and use in source and binary forms, with or without modification, are permitted provided that the following conditions are met:

\* Redistributions of source code must retain the above copyright notice, this list of conditions and the following disclaimer.

\* Redistributions in binary form must reproduce the above copyright notice, this list of conditions and the following disclaimer in the documentation and/or other materials provided with the distribution. \* Neither the name of the Networks Associates Technology, Inc nor the names of its contributors may be used to endorse or promote products derived from this software without specific prior written permission.

THIS SOFTWARE IS PROVIDED BY THE COPYRIGHT HOLDERS AND CONTRIBUTORS ``AS IS" AND ANY EXPRESS OR IMPLIED WARRANTIES, INCLUDING, BUT NOT LIMITED TO, THE IMPLIED WARRANTIES OF MERCHANTABILITY AND FITNESS FOR A PARTICULAR PURPOSE ARE DISCLAIMED. IN NO EVENT SHALL THE COPYRIGHT HOLDERS OR CONTRIBUTORS BE LIABLE FOR ANY DIRECT, INDIRECT, INCIDENTAL, SPECIAL, EXEMPLARY, OR CONSEQUENTIAL DAMAGES (INCLUDING, BUT NOT LIMITED TO, PROCUREMENT OF SUBSTITUTE GOODS OR SERVICES; LOSS OF USE, DATA, OR PROFITS; OR BUSINESS INTERRUPTION) HOWEVER CAUSED AND ON ANY THEORY OF LIABILITY, WHETHER IN CONTRACT, STRICT LIABILITY, OR TORT (INCLUDING NEGLIGENCE OR OTHERWISE) ARISING IN ANY WAY OUT OF THE USE OF THIS SOFTWARE, EVEN IF ADVISED OF THE POSSIBILITY OF SUCH DAMAGE.

---- Part 3: Cambridge Broadband Ltd. copyright notice (BSD) -----

Portions of this code are copyrighted 2001-2003, Cambridge Broadband Ltd. All rights reserved.

Redistribution and use in source and binary forms, with or without modification, are permitted provided that the following conditions are met:

\* Redistributions of source code must retain the above copyright notice, this list of conditions and the following disclaimer.

\* Redistributions in binary form must reproduce the above copyright notice, this list of conditions and the following disclaimer in the documentation and/or other materials provided with the distribution.

\* The name of Cambridge Broadband Ltd. may not be used to endorse or promote products derived from this software without specific prior written permission.

THIS SOFTWARE IS PROVIDED BY THE COPYRIGHT HOLDER ``AS IS" AND ANY EXPRESS OR IMPLIED WARRANTIES, INCLUDING, BUT NOT LIMITED TO, THE IMPLIED WARRANTIES OF MERCHANTABILITY AND FITNESS FOR A PARTICULAR PURPOSE ARE DISCLAIMED. IN NO EVENT SHALL THE COPYRIGHT HOLDER BE LIABLE FOR ANY DIRECT, INDIRECT, INCIDENTAL, SPECIAL, EXEMPLARY, OR CONSEQUENTIAL DAMAGES (INCLUDING, BUT NOT LIMITED TO, PROCUREMENT OF SUBSTITUTE GOODS OR SERVICES; LOSS OF USE, DATA, OR PROFITS; OR BUSINESS INTERRUPTION) HOWEVER CAUSED AND ON ANY THEORY OF LIABILITY, WHETHER IN CONTRACT, STRICT LIABILITY, OR TORT (INCLUDING NEGLIGENCE OR OTHERWISE) ARISING IN ANY WAY OUT OF THE USE OF THIS SOFTWARE, EVEN IF ADVISED OF THE POSSIBILITY OF SUCH DAMAGE.

---- Part 4: Sun Microsystems, Inc. copyright notice (BSD) -----

© 2003 Sun Microsystems, Inc., 4150 Network Circle, Santa Clara, California 95054, U.S.A. All rights reserved.

Use is subject to license terms below. This distribution may include materials developed by third parties.

Sun, Sun Microsystems, the Sun logo and Solaris are trademarks or registered trademarks of Sun Microsystems, Inc. in the U.S. and other countries.

Redistribution and use in source and binary forms, with or without modification, are permitted provided that the following conditions are met:

\* Redistributions of source code must retain the above copyright notice, this list of conditions and the following disclaimer.

\* Redistributions in binary form must reproduce the above copyright notice, this list of conditions and the following disclaimer in the documentation and/or other materials provided with the distribution.

\* Neither the name of the Sun Microsystems, Inc. nor the names of its contributors may be used to endorse or promote products derived from this software without specific prior written permission.

THIS SOFTWARE IS PROVIDED BY THE COPYRIGHT HOLDERS AND CONTRIBUTORS ``AS IS" AND ANY EXPRESS OR IMPLIED WARRANTIES, INCLUDING, BUT NOT LIMITED TO, THE IMPLIED WARRANTIES OF MERCHANTABILITY AND FITNESS FOR A PARTICULAR PURPOSE ARE DISCLAIMED. IN NO EVENT SHALL THE COPYRIGHT HOLDERS OR CONTRIBUTORS BE LIABLE FOR ANY DIRECT, INDIRECT, INCIDENTAL, SPECIAL, EXEMPLARY, OR CONSEQUENTIAL DAMAGES (INCLUDING, BUT NOT LIMITED TO, PROCUREMENT OF SUBSTITUTE GOODS OR SERVICES; LOSS OF USE, DATA, OR PROFITS; OR BUSINESS INTERRUPTION) HOWEVER CAUSED AND ON ANY THEORY OF LIABILITY, WHETHER IN CONTRACT, STRICT LIABILITY, OR TORT (INCLUDING NEGLIGENCE OR OTHERWISE) ARISING IN ANY WAY OUT OF THE USE OF THIS SOFTWARE, EVEN IF ADVISED OF THE POSSIBILITY OF SUCH DAMAGE.

---- Part 5: Sparta, Inc copyright notice (BSD) -----

© 2003-2009, Sparta, Inc All rights reserved.

Redistribution and use in source and binary forms, with or without modification, are permitted provided that the following conditions are met:

\* Redistributions of source code must retain the above copyright notice, this list of conditions and the following disclaimer.

\* Redistributions in binary form must reproduce the above copyright notice, this list of conditions and the following disclaimer in the documentation and/or other materials provided with the distribution.

\* Neither the name of Sparta, Inc nor the names of its contributors may be used to endorse or promote products derived from this software without specific prior written permission.

THIS SOFTWARE IS PROVIDED BY THE COPYRIGHT HOLDERS AND CONTRIBUTORS ``AS IS" AND ANY EXPRESS OR IMPLIED WARRANTIES, INCLUDING, BUT NOT LIMITED TO, THE IMPLIED WARRANTIES OF MERCHANTABILITY AND FITNESS FOR A PARTICULAR PURPOSE ARE DISCLAIMED. IN NO EVENT SHALL THE COPYRIGHT HOLDERS OR CONTRIBUTORS BE LIABLE FOR ANY DIRECT, INDIRECT, INCIDENTAL, SPECIAL, EXEMPLARY, OR CONSEQUENTIAL DAMAGES (INCLUDING, BUT NOT LIMITED TO, PROCUREMENT OF SUBSTITUTE GOODS OR SERVICES; LOSS OF USE, DATA, OR PROFITS; OR BUSINESS INTERRUPTION) HOWEVER CAUSED AND ON ANY THEORY OF LIABILITY, WHETHER IN CONTRACT, STRICT LIABILITY, OR TORT (INCLUDING NEGLIGENCE OR OTHERWISE) ARISING IN ANY WAY OUT OF THE USE OF THIS SOFTWARE, EVEN IF ADVISED OF THE POSSIBILITY OF SUCH DAMAGE.

---- Part 6: Cisco/BUPTNIC copyright notice (BSD) -----

© 2004, Cisco, Inc and Information Network Center of Beijing University of Posts and Telecommunications. All rights reserved.

Redistribution and use in source and binary forms, with or without modification, are permitted provided that the following conditions are met:

\* Redistributions of source code must retain the above copyright notice, this list of conditions and the following disclaimer.

\* Redistributions in binary form must reproduce the above copyright notice, this list of conditions and the following disclaimer in the documentation and/or other materials provided with the distribution.

\* Neither the name of Cisco, Inc, Beijing University of Posts and Telecommunications, nor the names of their contributors may be used to endorse or promote products derived from this software without specific prior written permission. THIS SOFTWARE IS PROVIDED BY THE COPYRIGHT HOLDERS AND CONTRIBUTORS ``AS IS" AND ANY EXPRESS OR IMPLIED WARRANTIES, INCLUDING, BUT NOT LIMITED TO, THE IMPLIED WARRANTIES OF MERCHANTABILITY AND FITNESS FOR A PARTICULAR PURPOSE ARE DISCLAIMED. IN NO EVENT SHALL THE COPYRIGHT HOLDERS OR CONTRIBUTORS BE LIABLE FOR ANY DIRECT, INDIRECT, INCIDENTAL, SPECIAL, EXEMPLARY, OR CONSEQUENTIAL DAMAGES (INCLUDING, BUT NOT LIMITED TO, PROCUREMENT OF SUBSTITUTE GOODS OR SERVICES; LOSS OF USE, DATA, OR PROFITS; OR BUSINESS INTERRUPTION) HOWEVER CAUSED AND ON ANY THEORY OF LIABILITY, WHETHER IN CONTRACT, STRICT LIABILITY, OR TORT (INCLUDING NEGLIGENCE OR OTHERWISE) ARISING IN ANY WAY OUT OF THE USE OF THIS SOFTWARE, EVEN IF ADVISED OF THE POSSIBILITY OF SUCH DAMAGE.

-- Part 7: Fabasoft R&D Software GmbH & Co KG copyright notice (BSD) --

© Fabasoft R&D Software GmbH & Co KG, 2003 oss@fabasoft.com

Author: Bernhard Penz

Redistribution and use in source and binary forms, with or without modification, are permitted provided that the following conditions are met:

\* Redistributions of source code must retain the above copyright notice, this list of conditions and the following disclaimer.

\* Redistributions in binary form must reproduce the above copyright notice, this list of conditions and the following disclaimer in the documentation and/or other materials provided with the distribution.

\* The name of Fabasoft R&D Software GmbH & Co KG or any of its subsidiaries, brand or product names may not be used to endorse or promote products derived from this software without specific prior written permission.

THIS SOFTWARE IS PROVIDED BY THE COPYRIGHT HOLDER ``AS IS" AND ANY EXPRESS OR IMPLIED WARRANTIES, INCLUDING, BUT NOT LIMITED TO, THE IMPLIED WARRANTIES OF MERCHANTABILITY AND FITNESS FOR A PARTICULAR PURPOSE ARE DISCLAIMED. IN NO EVENT SHALL THE COPYRIGHT HOLDER BE LIABLE FOR ANY DIRECT, INDIRECT, INCIDENTAL, SPECIAL, EXEMPLARY, OR CONSEQUENTIAL DAMAGES (INCLUDING, BUT NOT LIMITED TO, PROCUREMENT OF SUBSTITUTE GOODS OR SERVICES; LOSS OF USE, DATA, OR PROFITS; OR BUSINESS INTERRUPTION) HOWEVER CAUSED AND ON ANY THEORY OF LIABILITY, WHETHER IN CONTRACT, STRICT LIABILITY, OR TORT (INCLUDING NEGLIGENCE OR OTHERWISE) ARISING IN ANY WAY OUT OF THE USE OF THIS SOFTWARE, EVEN IF ADVISED OF THE POSSIBILITY OF SUCH DAMAGE.

---- Part 8: Apple Inc. copyright notice (BSD) -----

© 2007 Apple Inc. All rights reserved.

Redistribution and use in source and binary forms, with or without modification, are permitted provided that the following conditions are met:

1. Redistributions of source code must retain the above copyright notice, this list of conditions and the following disclaimer.

2. Redistributions in binary form must reproduce the above copyright notice, this list of conditions and the following disclaimer in the documentation and/or other materials provided with the distribution.

3. Neither the name of Apple Inc. ("Apple") nor the names of its contributors may be used to endorse or promote products derived from this software without specific prior written permission.

THIS SOFTWARE IS PROVIDED BY APPLE AND ITS CONTRIBUTORS "AS IS" AND ANY EXPRESS OR IMPLIED WARRANTIES, INCLUDING, BUT NOT LIMITED TO, THE IMPLIED WARRANTIES OF MERCHANTABILITY AND FITNESS FOR A PARTICULAR PURPOSE ARE DISCLAIMED. IN NO EVENT SHALL APPLE OR ITS CONTRIBUTORS BE LIABLE FOR ANY DIRECT, INDIRECT, INCIDENTAL, SPECIAL, EXEMPLARY, OR CONSEQUENTIAL DAMAGES (INCLUDING, BUT NOT LIMITED TO, PROCUREMENT OF SUBSTITUTE GOODS OR SERVICES; LOSS OF USE, DATA, OR PROFITS; OR BUSINESS INTERRUPTION) HOWEVER CAUSED AND ON ANY THEORY OF LIABILITY, WHETHER IN CONTRACT, STRICT LIABILITY, OR TORT (INCLUDING NEGLIGENCE OR OTHERWISE) ARISING IN ANY WAY OUT OF THE USE OF THIS SOFTWARE, EVEN IF ADVISED OF THE POSSIBILITY OF SUCH DAMAGE.

---- Part 9: ScienceLogic, LLC copyright notice (BSD) -----

© 2009, ScienceLogic, LLC All rights reserved.

Redistribution and use in source and binary forms, with or without modification, are permitted provided that the following conditions are met:

\* Redistributions of source code must retain the above copyright notice, this list of conditions and the following disclaimer.

\* Redistributions in binary form must reproduce the above copyright notice, this list of conditions and the following disclaimer in the documentation and/or other materials provided with the distribution.

\* Neither the name of ScienceLogic, LLC nor the names of its contributors may be used to endorse or promote products derived from this software without specific prior written permission.

THIS SOFTWARE IS PROVIDED BY THE COPYRIGHT HOLDERS AND CONTRIBUTORS ``AS IS" AND ANY EXPRESS OR IMPLIED WARRANTIES, INCLUDING, BUT NOT LIMITED TO, THE IMPLIED WARRANTIES OF MERCHANTABILITY AND FITNESS FOR A PARTICULAR PURPOSE ARE DISCLAIMED. IN NO EVENT SHALL THE COPYRIGHT HOLDERS OR CONTRIBUTORS BE LIABLE FOR ANY DIRECT, INDIRECT, INCIDENTAL, SPECIAL, EXEMPLARY, OR CONSEQUENTIAL DAMAGES (INCLUDING, BUT NOT LIMITED TO, PROCUREMENT OF SUBSTITUTE GOODS OR SERVICES; LOSS OF USE, DATA, OR PROFITS; OR BUSINESS INTERRUPTION) HOWEVER CAUSED AND ON ANY THEORY OF LIABILITY. WHETHER IN CONTRACT, STRICT LIABILITY, OR TORT (INCLUDING NEGLIGENCE OR OTHERWISE) ARISING IN ANY WAY OUT OF THE USE OF THIS SOFTWARE, EVEN IF ADVISED OF THE POSSIBILITY OF SUCH DAMAGE. SPECIAL, EXEMPLARY, OR CONSEQUENTIAL DAMAGES (INCLUDING, BUT NOT LIMITED TO, PROCUREMENT OF SUBSTITUTE GOODS OR SERVICES; LOSS OF USE, DATA, OR PROFITS; OR BUSINESS INTERRUPTION) HOWEVER CAUSED AND ON ANY THEORY OF LIABILITY, WHETHER IN CONTRACT, STRICT LIABILITY, OR TORT (INCLUDING NEGLIGENCE OR OTHERWISE) ARISING IN ANY WAY OUT OF THE USE OF THIS SOFTWARE, EVEN IF ADVISED OF THE POSSIBILITY OF SUCH DAMAGE.

## Nisedit

Version 2.0.3

© 2003-2005 Hector Mauricio Rodriguez Segura

This software is provided 'as-is', without any express or implied warranty. In no event will the authors be held liable for any damages arising from the use of this software.

Permission is granted to anyone to use this software for any purpose, including commercial applications, and to alter it and redistribute it freely, subject to the following restrictions:

1. The origin of this software must not be misrepresented; you must not claim that you wrote the original software. If you use this software in a product, an acknowledgment in the product documentation would be appreciated but is not required.

2. Altered source versions must be plainly marked as such, and must not be misrepresented as being the original software.

3. This notice may not be removed or altered from any source distribution.

# **NRPE – Nagios Remote Plugin Executor**

Version 2.15

© 2008 - 2017 Nagios Plugins Development Team

This library is free software; you can redistribute it and/or modify it under the terms of the GNU Library General Public License as published by the Free Software Foundation; either version 2 of the License, or (at your option) any later version.

This library is distributed in the hope that it will be useful, but WITHOUT ANY WARRANTY; without even the implied warranty of MERCHANTABILITY or FITNESS FOR A PARTICULAR PURPOSE. See the GNU Library General Public License for more details.

You should have received a copy of the GNU Library General Public License along with this library; if not, write to the

Free Software Foundation, Inc., 51 Franklin St, Fifth Floor,

Boston, MA 02110-1301, USA.

## Nsis

Version 2.46

© 1995-2015 Contributors

More detailed copyright information can be found in the individual source code files.

APPLICABLE LICENSES

-----

\* All NSIS source code, plug-ins, documentation, examples, header files and graphics, with the exception of the compression modules and where otherwise noted, are licensed under the zlib/libpng license.

- \* The zlib compression module for NSIS is licensed under the zlib/libpng license.
- \* The bzip2 compression module for NSIS is licensed under the bzip2 license.

\* The LZMA compression module for NSIS is licensed under the Common Public License version 1.0.

#### ZLIB/LIBPNG LICENSE

This software is provided 'as-is', without any express or implied warranty. In no event will the authors be held liable for any damages arising from the use of this software.

Permission is granted to anyone to use this software for any purpose, including commercial applications, and to alter it and redistribute it freely, subject to the following restrictions:

1. The origin of this software must not be misrepresented; you must not claim that you wrote the original software. If you use this software in a product, an acknowledgment in the product documentation would be appreciated but is not required.

2. Altered source versions must be plainly marked as such, and must not be misrepresented as being the original software.

3. This notice may not be removed or altered from any source distribution.

BZIP2 LICENSE

-----

This program, "bzip2" and associated library "libbzip2", are copyrighted 1996-2000 Julian R Seward. All rights reserved.

Redistribution and use in source and binary forms, with or without modification, are permitted provided that the following conditions are met:

1. Redistributions of source code must retain the above copyright notice, this list of conditions and the following disclaimer.

2. The origin of this software must not be misrepresented; you must not claim that you wrote the original software. If you use this software in a product, an acknowledgment in the product documentation would be appreciated but is not required.

3. Altered source versions must be plainly marked as such, and must not be misrepresented as being the original software.

4. The name of the author may not be used to endorse or promote products derived from this software without specific prior written permission.

THIS SOFTWARE IS PROVIDED BY THE AUTHOR ``AS IS" AND ANY EXPRESS OR IMPLIED WARRANTIES, INCLUDING, BUT NOT LIMITED TO, THE IMPLIED WARRANTIES OF MERCHANTABILITY AND FITNESS FOR A PARTICULAR PURPOSE ARE DISCLAIMED. IN NO EVENT SHALL THE AUTHOR BE LIABLE FOR ANY DIRECT, INDIRECT, INCIDENTAL, SPECIAL, EXEMPLARY, OR CONSEQUENTIAL DAMAGES (INCLUDING, BUT NOT LIMITED TO, PROCUREMENT OF SUBSTITUTE GOODS OR SERVICES; LOSS OF USE, DATA, OR PROFITS; OR BUSINESS INTERRUPTION) HOWEVER CAUSED AND ON ANY THEORY OF LIABILITY, WHETHER IN CONTRACT, STRICT LIABILITY, OR TORT (INCLUDING NEGLIGENCE OR OTHERWISE) ARISING IN ANY WAY OUT OF THE USE OF THIS SOFTWARE, EVEN IF ADVISED OF THE POSSIBILITY OF SUCH DAMAGE.

Julian Seward, Cambridge, UK.

jseward@acm.org

COMMON PUBLIC LICENSE VERSION 1.0

-----

THE ACCOMPANYING PROGRAM IS PROVIDED UNDER THE TERMS OF THIS COMMON PUBLIC LICENSE ("AGREEMENT"). ANY USE, REPRODUCTION OR DISTRIBUTION OF THE PROGRAM CONSTITUTES RECIPIENT'S ACCEPTANCE OF THIS AGREEMENT.

1. DEFINITIONS

## "Contribution" means:

a) in the case of the initial Contributor, the initial code and documentation distributed under this Agreement, and

- b) in the case of each subsequent Contributor:
- i) changes to the Program, and
- ii) additions to the Program;

where such changes and/or additions to the Program originate from and are distributed by that particular Contributor. A Contribution 'originates' from a Contributor if it was added to the Program by such Contributor itself or anyone acting on such Contributor's behalf. Contributions do not include additions to the Program which: (i) are separate modules of software distributed in conjunction with the Program under their own license agreement, and (ii) are not derivative works of the Program.

"Contributor" means any person or entity that distributes the Program.

"Licensed Patents " mean patent claims licensable by a Contributor which are necessarily infringed by the use or sale of its Contribution alone or when combined with the Program.

"Program" means the Contributions distributed in accordance with this Agreement.

"Recipient" means anyone who receives the Program under this Agreement, including all Contributors.

## 2. GRANT OF RIGHTS

a) Subject to the terms of this Agreement, each Contributor hereby grants Recipient a non-exclusive, worldwide, royalty-free copyright license to reproduce, prepare derivative works of, publicly display, publicly perform, distribute and sublicense the Contribution of such Contributor, if any, and such derivative works, in source code and object code form.

b) Subject to the terms of this Agreement, each Contributor hereby grants Recipient a non-exclusive, worldwide, royalty-free patent license under Licensed Patents to make, use, sell, offer to sell, import and otherwise transfer the Contribution of such Contributor, if any, in source code and object code form. This patent license shall apply to the combination of the Contributor, such addition of the Contribution causes such combination to be covered by the Licensed Patents. The patent license shall not apply to any other combinations which include the Contribution. No hardware per se is licensed hereunder.

c) Recipient understands that although each Contributor grants the licenses to its Contributions set forth herein, no assurances are provided by any Contributor that the Program does not infringe the patent or other intellectual property rights of any other entity. Each Contributor disclaims any liability to Recipient for claims brought by any other entity based on infringement of intellectual property rights or otherwise. As a condition to exercising the rights and licenses granted hereunder, each Recipient hereby assumes sole responsibility to secure any other intellectual property rights needed, if any. For example, if a third party patent license is required to allow Recipient to distribute the Program, it is Recipient's responsibility to acquire that license before distributing the Program.

d) Each Contributor represents that to its knowledge it has sufficient copyright rights in its Contribution, if any, to grant the copyright license set forth in this Agreement.

#### **3. REQUIREMENTS**

A Contributor may choose to distribute the Program in object code form under its own license agreement, provided that:

a) it complies with the terms and conditions of this Agreement; and

b) its license agreement:

i) effectively disclaims on behalf of all Contributors all warranties and conditions, express and implied, including warranties or conditions of title and non-infringement, and implied warranties or conditions of merchantability and fitness for a particular purpose;

ii) effectively excludes on behalf of all Contributors all liability for damages, including direct, indirect, special, incidental and consequential damages, such as lost profits;

iii) states that any provisions which differ from this Agreement are offered by that Contributor alone and not by any other party; and

iv) states that source code for the Program is available from such Contributor, and informs licensees how to obtain it in a reasonable manner on or through a medium customarily used for software exchange.

When the Program is made available in source code form:

a) it must be made available under this Agreement; and

b) a copy of this Agreement must be included with each copy of the Program.

Contributors may not remove or alter any copyright notices contained within the Program.

Each Contributor must identify itself as the originator of its Contribution, if any, in a manner that reasonably allows subsequent Recipients to identify the originator of the Contribution.

#### 4. COMMERCIAL DISTRIBUTION

Commercial distributors of software may accept certain responsibilities with respect to end users, business partners and the like. While this license is intended to facilitate the commercial use of the Program, the Contributor who includes the Program in a commercial product offering should do so in a manner which does not create potential liability for other Contributors. Therefore, if a Contributor includes the Program in a commercial product offering, such Contributor ("Commercial Contributor") hereby agrees to defend and indemnify every other Contributor ("Indemnified Contributor") against any losses, damages and costs (collectively "Losses") arising from claims, lawsuits and other legal actions brought by a third party against the Indemnified Contributor to the extent caused by the acts or omissions of such Commercial Contributor in connection with its distribution of the Program in a commercial product offering. The obligations in this section do not apply to any claims or Losses relating to any actual or alleged intellectual property infringement. In order to qualify, an Indemnified Contributor must: a) promptly notify the Commercial Contributor in writing of such claim, and b) allow the Commercial Contributor to control, and cooperate with the Commercial Contributor in, the defense and any related settlement negotiations. The Indemnified Contributor may participate in any such claim at its own expense.

For example, a Contributor might include the Program in a commercial product offering, Product X. That Contributor is then a Commercial Contributor. If that Commercial Contributor then makes performance claims, or offers warranties related to Product X, those performance claims and warranties are such Commercial Contributor's responsibility alone. Under this section, the Commercial Contributor would have to defend claims against the other Contributors related to those performance claims and warranties, and if a court requires any other Contributor to pay any damages as a result, the Commercial Contributor must pay those damages.

#### 5. NO WARRANTY

EXCEPT AS EXPRESSLY SET FORTH IN THIS AGREEMENT, THE PROGRAM IS PROVIDED ON AN "AS IS" BASIS, WITHOUT WARRANTIES OR CONDITIONS OF ANY KIND, EITHER EXPRESS OR IMPLIED INCLUDING, WITHOUT LIMITATION, ANY WARRANTIES OR CONDITIONS OF TITLE, NON-INFRINGEMENT, MERCHANTABILITY OR FITNESS FOR A PARTICULAR PURPOSE. Each Recipient is solely responsible for determining the appropriateness of using and distributing the Program and assumes all risks associated with its exercise of rights under this Agreement, including but not limited to the risks and costs of program errors, compliance with applicable laws, damage to or loss of data, programs or equipment, and unavailability or interruption of operations.

#### 6. DISCLAIMER OF LIABILITY

EXCEPT AS EXPRESSLY SET FORTH IN THIS AGREEMENT, NEITHER RECIPIENT NOR ANY CONTRIBUTORS SHALL HAVE ANY LIABILITY FOR ANY DIRECT, INDIRECT, INCIDENTAL, SPECIAL, EXEMPLARY, OR CONSEQUENTIAL DAMAGES (INCLUDING WITHOUT LIMITATION LOST PROFITS), HOWEVER CAUSED AND ON ANY THEORY OF LIABILITY, WHETHER IN CONTRACT, STRICT LIABILITY, OR TORT (INCLUDING NEGLIGENCE OR OTHERWISE) ARISING IN ANY WAY OUT OF THE USE OR DISTRIBUTION OF THE PROGRAM OR THE EXERCISE OF ANY RIGHTS GRANTED HEREUNDER, EVEN IF ADVISED OF THE POSSIBILITY OF SUCH DAMAGES.

#### 7. GENERAL

If any provision of this Agreement is invalid or unenforceable under applicable law, it shall not affect the validity or enforceability of the remainder of the terms of this Agreement, and without further action by the parties hereto, such provision shall be reformed to the minimum extent necessary to make such provision valid and enforceable.

If Recipient institutes patent litigation against a Contributor with respect to a patent applicable to software (including a cross-claim or counterclaim in a lawsuit), then any patent licenses granted by that Contributor to such Recipient under this Agreement shall terminate as of the date such litigation is filed. In addition, if Recipient institutes patent litigation against any entity (including a cross-claim or counterclaim in a lawsuit) alleging that the Program itself (excluding combinations of the Program with other software or hardware) infringes such Recipient's patent(s), then such Recipient's rights granted under Section 2(b) shall terminate as of the date such litigation is filed.

All Recipient's rights under this Agreement shall terminate if it fails to comply with any of the material terms or conditions of this Agreement and does not cure such failure in a reasonable period of time after becoming aware of such noncompliance. If all Recipient's rights under this Agreement terminate, Recipient agrees to cease use and distribution of the Program as soon as reasonably practicable. However, Recipient's obligations under this Agreement and any licenses granted by Recipient relating to the Program shall continue and survive.

Everyone is permitted to copy and distribute copies of this Agreement, but in order to avoid inconsistency the Agreement is copyrighted and may only be modified in the following manner. The Agreement Steward reserves the right to publish new versions (including revisions) of this Agreement from time to time. No one other than the Agreement Steward has the right to modify this Agreement. IBM is the initial Agreement Steward. IBM may assign the responsibility to serve as the Agreement Steward to a suitable separate entity. Each new version of the Agreement will be given a distinguishing version number. The Program (including Contributions) may always be distributed subject to the version of the Agreement under which it was received. In addition, after a new version of the Agreement is published, Contributor may elect to distribute the Program (including its Contributions) under the new version. Except as expressly stated in Sections 2(a) and 2(b) above, Recipient receives no rights or licenses to the intellectual property of any Contributor under this Agreement, whether expressly, by implication, estoppel or otherwise. All rights in the Program not expressly granted under this Agreement are reserved.

This Agreement is governed by the laws of the State of New York and the intellectual property laws of the United States of America. No party to this Agreement will bring a legal action under this Agreement more than one year after the cause of action arose. Each party waives its rights to a jury trial in any resulting litigation.

SPECIAL EXCEPTION FOR LZMA COMPRESSION MODULE

\_\_\_\_\_

Igor Pavlov and Amir Szekely, the authors of the LZMA compression module for NSIS, expressly permit you to statically or dynamically link your code (or bind by name) to the files from the LZMA compression module for NSIS without subjecting your linked code to the terms of the Common Public license version 1.0. Any modifications or additions to files from the LZMA compression module for NSIS, however, are subject to the terms of the Common Public License version 1.0.

## Openvswitch

Version 2.1.2

## © 2014 Open vSwitch

Licensed under the Apache License, Version 2.0 (the "License"); you may not use this file except in compliance with the License. You may obtain a copy of the License at:

http://www.apache.org/licenses/LICENSE-2.0

Unless required by applicable law or agreed to in writing, software distributed under the License is distributed on an "AS IS" BASIS, WITHOUT WARRANTIES OR CONDITIONS OF ANY KIND, either express or implied. See the License for the specific language governing permissions and limitations under the License.

# **PCI Utilities**

Version 3.1.10

© 1997-2016 Martin Mares mj@ucw.cz

This library is free software; you can redistribute it and/or modify it under the terms of the GNU Library General Public License as published by the Free Software Foundation; either version 2 of the License, or (at your option) any later version.

This library is distributed in the hope that it will be useful, but WITHOUT ANY WARRANTY; without even the implied warranty of MERCHANTABILITY or FITNESS FOR A PARTICULAR PURPOSE. See the GNU Library General Public License for more details.

You should have received a copy of the GNU Library General Public License along with this library; if not, write to the

Free Software Foundation, Inc., 51 Franklin St, Fifth Floor,

Boston, MA 02110-1301, USA.

# Py2exe

Version 0.6.9

© 2000-2008 Thomas Heller, Mark Hammond, Jimmy Retzlaff

Permission is hereby granted, free of charge, to any person obtaining a copy of this software and associated documentation files (the "Software"), to deal in the Software without restriction, including without limitation the rights to use, copy, modify, merge, publish, distribute, sublicense, and/or sell copies of the Software, and to permit persons to whom the Software is furnished to do so, subject to the following conditions:

The above copyright notice and this permission notice shall be included in all copies or substantial portions of the Software.

THE SOFTWARE IS PROVIDED "AS IS", WITHOUT WARRANTY OF ANY KIND, EXPRESS OR IMPLIED, INCLUDING BUT NOT LIMITED TO THE WARRANTIES OF MERCHANTABILITY, FITNESS FOR A PARTICULAR PURPOSE AND NONINFRINGEMENT. IN NO EVENT SHALL THE AUTHORS OR COPYRIGHT HOLDERS BE LIABLE FOR ANY CLAIM, DAMAGES OR

## OTHER LIABILITY, WHETHER IN AN ACTION OF CONTRACT, TORT OR OTHERWISE, ARISING FROM, OUT OF OR IN CONNECTION WITH THE SOFTWARE OR THE USE OR OTHER DEALINGS IN THE SOFTWARE.

## **Pyserial**

Version 2.7

© 2013 Python Software Foundation

#### PYTHON SOFTWARE FOUNDATION LICENSE VERSION 2

1. This LICENSE AGREEMENT is between the Python Software Foundation ("PSF"), and the Individual or Organization ("Licensee") accessing and otherwise using this software ("Python") in source or binary form and its associated documentation.

2. Subject to the terms and conditions of this License Agreement, PSF hereby grants Licensee a nonexclusive, royalty-free, world-wide license to reproduce, analyze, test, perform and/or display publicly, prepare derivative works, distribute, and otherwise use Python alone or in any derivative version, provided, however, that PSF's License Agreement and PSF's notice of copyright, i.e., "© 2001, 2002, 2003, 2004, 2005, 2006 Python Software Foundation; All Rights Reserved" are retained in Python alone or in any derivative version.

3. In the event Licensee prepares a derivative work that is based on or incorporates Python or any part thereof, and wants to make the derivative work available to others as provided herein, then Licensee hereby agrees to include in any such work a brief summary of the changes made to Python.

4. PSF is making Python available to Licensee on an "AS IS" basis. PSF MAKES NO REPRESENTATIONS OR WARRANTIES, EXPRESS OR IMPLIED. BY WAY OF EXAMPLE, BUT NOT LIMITATION, PSF MAKES NO AND DISCLAIMS ANY REPRESENTATION OR WARRANTY OF MERCHANTABILITY OR FITNESS FOR ANY PARTICULAR PURPOSE OR THAT THE USE OF PYTHON WILL NOT INFRINGE ANY THIRD PARTY RIGHTS.

5. PSF SHALL NOT BE LIABLE TO LICENSEE OR ANY OTHER USERS OF PYTHON FOR ANY INCIDENTAL, SPECIAL, OR CONSEQUENTIAL DAMAGES OR LOSS AS A RESULT OF MODIFYING, DISTRIBUTING, OR OTHERWISE USING PYTHON, OR ANY DERIVATIVE THEREOF, EVEN IF ADVISED OF THE POSSIBILITY THEREOF.

6. This License Agreement will automatically terminate upon a material breach of its terms and conditions.

7. Nothing in this License Agreement shall be deemed to create any relationship of agency, partnership, or joint venture between PSF and Licensee. This License Agreement does not grant permission to use PSF trademarks or trade name in a trademark sense to endorse or promote products or services of Licensee, or any third party.

8. By copying, installing or otherwise using Python, Licensee agrees to be bound by the terms and conditions of this License Agreement.

#### **BEOPEN.COM LICENSE AGREEMENT FOR PYTHON 2.0**

#### **BEOPEN PYTHON OPEN SOURCE LICENSE AGREEMENT VERSION 1**

1. This LICENSE AGREEMENT is between BeOpen.com ("BeOpen"), having an office at 160 Saratoga Avenue, Santa Clara, CA 95051, and the Individual or Organization ("Licensee") accessing and otherwise using this software in source or binary form and its associated documentation ("the Software").

2. Subject to the terms and conditions of this BeOpen Python License Agreement, BeOpen hereby grants Licensee a non-exclusive, royalty-free, world-wide license to reproduce, analyze, test, perform and/or display publicly, prepare derivative works, distribute, and otherwise use the Software alone or in any derivative version, provided, however, that the BeOpen Python License is retained in the Software, alone or in any derivative version prepared by Licensee.

3. BeOpen is making the Software available to Licensee on an "AS IS"basis. BEOPEN MAKES NO REPRESENTATIONS OR WARRANTIES, EXPRESS OR IMPLIED. BY WAY OF EXAMPLE, BUT NOT LIMITATION, BEOPEN MAKES NO AND DISCLAIMS ANY REPRESENTATION OR WARRANTY OF MERCHANTABILITY OR FITNESS FOR ANY PARTICULAR PURPOSE OR THAT THE USE OF THE SOFTWARE WILL NOT INFRINGE ANY THIRD PARTY RIGHTS.

4. BEOPEN SHALL NOT BE LIABLE TO LICENSEE OR ANY OTHER USERS OF THE SOFTWARE FOR ANY INCIDENTAL, SPECIAL, OR CONSEQUENTIAL DAMAGES OR LOSS AS A RESULT OF USING, MODIFYING OR DISTRIBUTING THE SOFTWARE, OR ANY DERIVATIVE THEREOF, EVEN IF ADVISED OF THE POSSIBILITY THEREOF.

5. This License Agreement will automatically terminate upon a material breach of its terms and conditions.

6. This License Agreement shall be governed by and interpreted in all respects by the law of the State of California, excluding conflict of law provisions. Nothing in this License Agreement shall be deemed to create any relationship of agency, partnership, or joint venture between BeOpen and Licensee. This License Agreement does not grant permission to use BeOpen trademarks or trade names in a trademark sense to endorse or promote products or services of Licensee, or any third party. As an exception, the "BeOpen Python" logos available at http://www.pythonlabs.com/ logos.html may be used according to the permissions granted on that web page.

7. By copying, installing or otherwise using the software, Licensee agrees to be bound by the terms and conditions of this License Agreement.

## Python-daemon

Version 1.6.5

© 2010 Python Software Foundation

PYTHON SOFTWARE FOUNDATION LICENSE VERSION 2

1. This LICENSE AGREEMENT is between the Python Software Foundation ("PSF"), and the Individual or Organization ("Licensee") accessing and otherwise using this software ("Python") in source or binary form and its associated documentation.

2. Subject to the terms and conditions of this License Agreement, PSF hereby grants Licensee a nonexclusive, royalty-free, world-wide license to reproduce, analyze, test, perform and/or display publicly, prepare derivative works, distribute, and otherwise use Python alone or in any derivative version, provided, however, that PSF's License Agreement and PSF's notice of copyright, i.e., "© 2001, 2002, 2003, 2004, 2005, 2006 Python Software Foundation; All Rights Reserved" are retained in Python alone or in any derivative version prepared by Licensee.

3. In the event Licensee prepares a derivative work that is based on or incorporates Python or any part thereof, and wants to make the derivative work available to others as provided herein, then Licensee hereby agrees to include in any such work a brief summary of the changes made to Python.

4. PSF is making Python available to Licensee on an "AS IS" basis. PSF MAKES NO REPRESENTATIONS OR WARRANTIES, EXPRESS OR IMPLIED. BY WAY OF EXAMPLE, BUT NOT LIMITATION, PSF MAKES NO AND DISCLAIMS ANY REPRESENTATION OR WARRANTY OF MERCHANTABILITY OR FITNESS FOR ANY PARTICULAR PURPOSE OR THAT THE USE OF PYTHON WILL NOT INFRINGE ANY THIRD PARTY RIGHTS.

5. PSF SHALL NOT BE LIABLE TO LICENSEE OR ANY OTHER USERS OF PYTHON FOR ANY INCIDENTAL, SPECIAL, OR CONSEQUENTIAL DAMAGES OR LOSS AS A RESULT OF MODIFYING, DISTRIBUTING, OR OTHERWISE USING PYTHON, OR ANY DERIVATIVE THEREOF, EVEN IF ADVISED OF THE POSSIBILITY THEREOF.

6. This License Agreement will automatically terminate upon a material breach of its terms and conditions.

7. Nothing in this License Agreement shall be deemed to create any relationship of agency, partnership, or joint venture between PSF and Licensee. This License Agreement does not grant permission to use PSF trademarks or trade name in a trademark sense to endorse or promote products or services of Licensee, or any third party.

8. By copying, installing or otherwise using Python, Licensee agrees to be bound by the terms and conditions of this License Agreement.

**BEOPEN.COM LICENSE AGREEMENT FOR PYTHON 2.0** 

BEOPEN PYTHON OPEN SOURCE LICENSE AGREEMENT VERSION 1

1. This LICENSE AGREEMENT is between BeOpen.com ("BeOpen"), having an office at 160 Saratoga Avenue, Santa Clara, CA 95051, and the Individual or Organization ("Licensee") accessing and otherwise using this software in source or binary form and its associated documentation ("the Software").

2. Subject to the terms and conditions of this BeOpen Python License Agreement, BeOpen hereby grants Licensee a non-exclusive, royalty-free, world-wide license to reproduce, analyze, test, perform and/or display publicly, prepare derivative works, distribute, and otherwise use the Software alone or in any derivative version, provided, however, that the BeOpen Python License is retained in the Software, alone or in any derivative version prepared by Licensee.

3. BeOpen is making the Software available to Licensee on an "AS IS"basis. BEOPEN MAKES NO REPRESENTATIONS OR WARRANTIES, EXPRESS OR IMPLIED. BY WAY OF EXAMPLE, BUT NOT LIMITATION, BEOPEN MAKES NO AND DISCLAIMS ANY REPRESENTATION OR WARRANTY OF MERCHANTABILITY OR FITNESS FOR ANY PARTICULAR PURPOSE OR THAT THE USE OF THE SOFTWARE WILL NOT INFRINGE ANY THIRD PARTY RIGHTS.

4. BEOPEN SHALL NOT BE LIABLE TO LICENSEE OR ANY OTHER USERS OF THE SOFTWARE FOR ANY INCIDENTAL, SPECIAL, OR CONSEQUENTIAL DAMAGES OR LOSS AS A RESULT OF USING, MODIFYING OR DISTRIBUTING THE SOFTWARE, OR ANY DERIVATIVE THEREOF, EVEN IF ADVISED OF THE POSSIBILITY THEREOF.

5. This License Agreement will automatically terminate upon a material breach of its terms and conditions.

6. This License Agreement shall be governed by and interpreted in all respects by the law of the State of California, excluding conflict of law provisions. Nothing in this License Agreement shall be deemed to create any relationship of agency, partnership, or joint venture between BeOpen and Licensee. This License Agreement does not grant permission to use BeOpen trademarks or trade names in a trademark sense to endorse or promote products or services of Licensee, or any third party. As an exception, the "BeOpen Python" logos available at http://www.pythonlabs.com/ logos.html may be used according to the permissions granted on that web page.

7. By copying, installing or otherwise using the software, Licensee agrees to be bound by the terms and conditions of this License Agreement.

# Python-lockfile

Version 0.9.1

© 2013 Python Software Foundation

Permission is hereby granted, free of charge, to any person obtaining a copy of this software and associated documentation files (the "Software"), to deal in the Software without restriction, including without limitation the rights to use, copy, modify, merge, publish, distribute, sublicense, and/or sell copies of the Software, and to permit persons to whom the Software is furnished to do so, subject to the following conditions:

The above copyright notice and this permission notice shall be included in all copies or substantial portions of the Software.

THE SOFTWARE IS PROVIDED "AS IS", WITHOUT WARRANTY OF ANY KIND, EXPRESS OR IMPLIED, INCLUDING BUT NOT LIMITED TO THE WARRANTIES OF MERCHANTABILITY, FITNESS FOR A PARTICULAR

PURPOSE AND NONINFRINGEMENT. IN NO EVENT SHALL THE AUTHORS OR COPYRIGHT HOLDERS BE LIABLE FOR ANY CLAIM, DAMAGES OR OTHER LIABILITY, WHETHER IN AN ACTION OF CONTRACT, TORT OR OTHERWISE, ARISING FROM, OUT OF OR IN CONNECTION WITH THE SOFTWARE OR THE USE OR OTHER DEALINGS IN THE SOFTWARE.

## **Python-Perf**

Version 4.8.4

© 2011 Arnaldo Carvalho de Melo (acme@redhat.com)

Permission is hereby granted, free of charge, to any person obtaining a copy of this software and associated documentation files (the "Software"), to deal in the Software without restriction, including without limitation the rights to use, copy, modify, merge, publish, distribute, sublicense, and/or sell copies of the Software and to permit persons to whom the Software is furnished to do so, subject to the following conditions:

The above copyright notice and this permission notice shall be included in all copies or substantial portions of the Software.

THE SOFTWARE IS PROVIDED "AS IS", WITHOUT WARRANTY OF ANY KIND, EXPRESS OR IMPLIED, INCLUDING BUT NOT LIMITED TO THE WARRANTIES OF MERCHANTABILITY, FITNESS FOR A PARTICULAR PURPOSE AND NONINFRINGEMENT. IN NO EVENT SHALL THE AUTHORS OR COPYRIGHT HOLDERS BE LIABLE FOR ANY CLAIM, DAMAGES OR OTHER LIABILITY, WHETHER IN AN ACTION OF CONTRACT, TORT OR OTHERWISE, ARISING FROM, OUT OF OR IN CONNECTION WITH THE SOFTWARE OR THE USE OR OTHER DEALINGS IN THE SOFTWARE.

## Pyutmp

Version 0.2.1

© 2008-2010 Brian M. Clapper.

All rights reserved.

Redistribution and use in source and binary forms, with or without modification, are permitted provided that the following conditions are met:

\* Redistributions of source code must retain the above copyright notice, this list of conditions and the following disclaimer.

\* Redistributions in binary form must reproduce the above copyright notice, this list of conditions and the following disclaimer in the documentation and/or other materials provided with the distribution.

\* Neither the name "clapper.org" nor the names of its contributors may be used to endorse or promote products derived from this software without specific prior written permission.

THIS SOFTWARE IS PROVIDED BY THE COPYRIGHT HOLDERS AND CONTRIBUTORS "AS IS" AND ANY EXPRESS OR IMPLIED WARRANTIES,

INCLUDING, BUT NOT LIMITED TO, THE IMPLIED WARRANTIES OF MERCHANTABILITY AND FITNESS FOR A PARTICULAR PURPOSE ARE DISCLAIMED. IN NO EVENT SHALL THE COPYRIGHT HOLDER OR CONTRIBUTORS BE LIABLE FOR ANY DIRECT, INDIRECT, INCIDENTAL, SPECIAL, EXEMPLARY, OR CONSEQUENTIAL DAMAGES (INCLUDING, BUT NOT LIMITED TO, PROCUREMENT OF SUBSTITUTE GOODS OR SERVICES; LOSS OF USE, DATA, OR PROFITS; OR BUSINESS INTERRUPTION) HOWEVER CAUSED AND ON ANY THEORY OF LIABILITY, WHETHER IN CONTRACT, STRICT LIABILITY, OR TORT (INCLUDING NEGLIGENCE OR OTHERWISE) ARISING IN ANY WAY OUT OF THE USE OF THIS SOFTWARE, EVEN IF ADVISED OF THE POSSIBILITY OF SUCH DAMAGE.

# Socks Server 5

Version 3.8.9

© 2002 - 2010 Matteo Ricchetti

This library is free software; you can redistribute it and/or modify it under the terms of the GNU Library General Public License as published by the Free Software Foundation; either version 2 of the License, or (at your option) any later version.

This library is distributed in the hope that it will be useful, but WITHOUT ANY WARRANTY; without even the implied warranty of MERCHANTABILITY or FITNESS FOR A PARTICULAR PURPOSE. See the GNU Library General Public License for more details.

You should have received a copy of the GNU Library General Public License along with this library; if not, write to the

Free Software Foundation, Inc., 51 Franklin St, Fifth Floor,

Boston, MA 02110-1301, USA.

## Sshpass

Version 1.05

© 2006 Lingnu Open Source Consulting Ltd.

This library is free software; you can redistribute it and/or modify it under the terms of the GNU Library General Public License as published by the Free Software Foundation; either version 2 of the License, or (at your option) any later version.

This library is distributed in the hope that it will be useful, but WITHOUT ANY WARRANTY; without even the implied warranty of MERCHANTABILITY or FITNESS FOR A PARTICULAR PURPOSE. See the GNU Library General Public License for more details.

You should have received a copy of the GNU Library General Public License along with this library; if not, write to the

Free Software Foundation, Inc., 51 Franklin St, Fifth Floor,

Boston, MA 02110-1301, USA.

## uWSGI

Version 2.0.12

© 2012 – 2016, uWSGI

LINKING EXCEPTION

In addition to the permissions in the GNU General Public License, the authors give you unlimited permission to link the compiled version of this library into combinations with other programs, and to distribute those combinations without any restriction coming from the use of this file. (The General Public License restrictions do apply in other respects; for example, they cover modification of the file, and distribution when not linked into a combined executable.)

This library is free software; you can redistribute it and/or modify it under the terms of the GNU Library General Public License as published by the Free Software Foundation; either version 2 of the License, or (at your option) any later version.

This library is distributed in the hope that it will be useful, but WITHOUT ANY WARRANTY; without even the implied warranty of MERCHANTABILITY or FITNESS FOR A PARTICULAR PURPOSE. See the GNU Library General Public License for more details.

You should have received a copy of the GNU Library General Public License along with this library; if not, write to the

Free Software Foundation, Inc., 51 Franklin St, Fifth Floor,

Boston, MA 02110-1301, USA.

## Wxpython

Version 2.9

© 2011 Python Software Foundation

WXWINDOWS LIBRARY LICENCE

# TERMS AND CONDITIONS FOR COPYING, DISTRIBUTION AND MODIFICATION

This library is free software; you can redistribute it and/or modify it under the terms of the GNU Library General Public Licence as published by the Free Software Foundation; either version 2 of the Licence, or (at your option) any later version.

This library is distributed in the hope that it will be useful, but WITHOUT ANY WARRANTY; without even the implied warranty of MERCHANTABILITY or FITNESS FOR A PARTICULAR PURPOSE. See the GNU Library General Public Licence for more details.

You should have received a copy of the GNU Library General Public Licence along with this software, usually in a file named COPYING.LIB. If not, write to the Free

Software Foundation, Inc., 51 Franklin Street, Fifth Floor, Boston, MA 02110-1301 USA.

## EXCEPTION NOTICE

1. As a special exception, the copyright holders of this library give permission for additional uses of the text contained in this release of the library as licenced under the wxWindows Library Licence, applying either version 3.1 of the Licence, or (at your option) any later version of the Licence as published by the copyright holders of version 3.1 of the Licence document.

2. The exception is that you may use, copy, link, modify and distribute under your own terms, binary object code versions of works based on the Library.

3. If you copy code from files distributed under the terms of the GNU General Public Licence or the GNU Library General Public Licence into a copy of this library, as this licence permits, the exception does not apply to the code that you add in this way. To avoid misleading anyone as to the status of such modified files, you must delete this exception notice from such code and/or adjust the licensing conditions notice accordingly.

4. If you write modifications of your own for this library, it is your choice whether to permit this exception to apply to your modifications. If you do not wish that, you must delete the exception notice from such code and/or adjust the licensing conditions notice accordingly.

# Yum-utils

Version 1.1.30

© 2009 Red Hat Inc.

This library is free software; you can redistribute it and/or modify it under the terms of the GNU Library General Public License as published by the Free Software Foundation; either version 2 of the License, or (at your option) any later version.

This library is distributed in the hope that it will be useful, but WITHOUT ANY WARRANTY; without even the implied warranty of MERCHANTABILITY or FITNESS FOR A PARTICULAR PURPOSE. See the GNU Library General Public License for more details.

You should have received a copy of the GNU Library General Public License along with this library; if not, write to the

Free Software Foundation, Inc., 51 Franklin St, Fifth Floor,

Boston, MA 02110-1301, USA.